DIRECTORATE FOR QUALITY AND STANDARDS IN EDUCATION

Department for Curriculum Management and eLearning Educational Assessment Unit

Annual Examinations for Secondary Schools 2012

Track

Track

Track

Extended

FORM 3 ART TIME: Extended

TEACHER'S PAPER

1. The examination will consist of three sections.

Section A: Work from Observation (80 marks)
Section B: Imaginative Picture Making (80 marks)
Section C: Presentation of a Portfolio of Work (40 marks)

- 2. The examination has been designed to enable the students to experience the creative process and the realization of a product.
- 3. Art teachers are required to stress the following points:
 - a. Creative and thoughtful considerations are essential, to deal effectively with questions from both **SECTION A** and **SECTION B**.
 - b. These considerations have a direct bearing on the quality of the students' final work, and should be evident in preliminary studies made in connection with both **SECTION A** and **SECTION B**.
 - c. Preliminary studies are to be handed in together with the final works.
- 4. The questions in **SECTION B** may be interpreted in any one of the following forms:
 - Painting in colour
 - Print making
 - Textiles
 - Collage
 - Three Dimensional work
- 5. Students are to be helped to use the extended time given to their best advantage.
- 6. All teachers are expected to explain the contents of the examination paper.

The Art examination is to be conducted during the Art lesson, in the period from 7th May to 1st June 2012.

• ART TEACHERS ARE EXPECTED TO MAKE USE OF THE MARKING SCHEMES PRESENTED WITH THIS PAPER TO ASSESS THE STUDENT'S COMPETENCIES.

SECTION A: Drawing or Painting from Observation

Student Bounts, com The Art Teacher is to set up one or more arrangements of three objects each, chosen from following list:

Vegetables Eggs Thick Book Toy Glass Object Pottery Object

SECTION B : Composition from a Theme

The students are asked to consider the following starting points:

- 1. Long or short, thin or fat, hot or cold, high or low, open or closed, rough or smooth, young or old, sweet or sour, fast or slow, happy or sad Choose one of the above pairs of opposites and develop an imaginative composition.
- 2. Andrew Micallef's painting 'Poppy Perspective' depicts a field of poppies in bloom. Make your own painting where 'Poppies' are the subject of your composition. (Figure 1)
- 3. Next summer athletes from all over the world will compete for the highest honours at the Olympic Games. Design a poster to encourage your schoolmates to participate in your own 'School's Sports Day'. (Figure 2)
- 4. Across the Channel on the Gozo Ferry.
- 5. A View Under a Bridge. (Figure 3)
 - THE STUDENTS ARE ASKED TO CHOOSE ONE THEME AND DEVELOP IT INTO A FINAL WORK.
 - THE STUDENTS' WORK IS EXPECTED TO BE THE RESULT OF THE CREATIVE PROCESS.

Figure 1: Poppy Perspective – Andrew Micallef




Figure 2: London 1948 – Olympic Games




Figure 3: Mosta Steel Bridge – Carmelo Mangion

MARKING SCHEME – DRAWING OR PAINTING FROM OBSERVATION

Student Bounty.com The Marking Scheme, derived from the Assessment Objectives shown in the grid below, must used when marking the DRAWING or PAINTING FROM OBSERVATION Art exam of Section 2 in the Exam Paper.

The Assessment Objectives form the basis for assessing the student's work. The scheme is designed to assess the student's competencies in doing Still Life. Each Descriptor carries 20 marks, which are divided as shown:

ASSESSMENT OBJECTIVES		No evidence	Limited and low- quality evidence	Either adequate evidence but of indifferent quality or limited evidence but of reasonable quality	Adequate evidence and of reasonable quality	Ample and high quality evidence	TOTAL MARK			
i.	Makes effective use of form and space	0	4	8	12	16				
ii.	Is aware of the importance of the depiction of the Light and Shade	0	4	8	12	16				
iii.	Brings out the Tones found in the Still Life	0	4	8	12	16				
iv.	Brings out the Textures found in the Still Life	0	4	8	12	16				
v.	Realises a Balanced Still Life by applying sensitively the basic Art Elements	0	4	8	12	16				
TOTAL MARK										

MARKING SCHEME - COMPOSITION FROM A THEME

The Marking Scheme derived from the Assessment Objectives, shown in the grid below, mus used when marking the COMPOSITION FROM A THEME Art exam in section B of the Exam Paper.

Student Bounty.com THE ASSESSMENT OBJECTIVES FORM THE BASIS FOR ASSESSING THE STUDENT'S WORK. THE SCHEME IS DESIGNED TO ASSESS THE STUDENT'S COMPETENCIES THROUGHOUT THE ENTIRE WORK PROCESS.

ASSESSMENT OBJECTIVES		NO evidence	Limited and low- quality evidence	Either adequate evidence but of indifferent quality or limited evidence but of reasonable quality	Adequate evidence and of reasonable quality	Ample and high- quality evidence	TOTAL MARK		
INVESTIGATION	i.	Record responses to direct experience observation and imagination	0	5	10	15	20		
INVE	ii.	Investigate visual and other sources of information							
TATION	iii.	Explore and use a range of media for working							
EXPERIMENTATION	iv.	Review, modify and refine work as it progresses	0	5	10	15	20		
DOCUMENTATION	v.	Respond to the works of other artists, craft-persons and designers making connections with their own work	0	5	10	15	20		
REALIZATION	vi.	Realises ideas and intentions Refine and complete work	0	5	10	15	20		
TOTAL MARK									

DIRECTORATE FOR QUALITY AND STANDARDS IN EDUCATION

Department for Curriculum Management and eLearning

Educational Assessment Unit

Annual Examinations for Secondary Schools 2012

Student Bounty.com FORM 3 ART

INSTRUCTIONS TO STUDENTS

1. The examination will consist of three sections.

> **Section A:** Work from Observation (80 marks) **Section B:** Imaginative Picture Making (80 marks) **Section C:** Presentation of a Portfolio of Work (40 marks)

- 2. Read the questions carefully and consider which of them will be suitable for your competence and interest.
- 3. You are expected to show that your work goes through the process of Investigation, Documentation, Experimentation and Realization.
- 4. Preliminary studies are required to answer both SECTION A and SECTION B. Therefore Preliminary studies are to be handed in with your final work. Failure to do so will cause you to lose marks.
- Two questions are to be attempted, one question from SECTION A and one from 5. SECTION B.
- The questions in **SECTION B** may be interpreted in any one of the following forms: 6.
 - Painting in colour
 - **Print Making**
 - **Textiles**
 - Collage
 - Three Dimensional work
- Any reference material from primary or secondary sources may be used but mere copying is 7. unacceptable.
- 8. Write the following information clearly on the back of your work:
 - Name and Surname
 - b) School and Class
 - c) Section (A or B) and question number.

The Art examination is to be conducted during the Art lesson, in the period from 7th May to 1st June 2012.

SECTION A : Drawing or Painting from Observation

A selection of three objects from the following list is arranged before you.

Thick Book Vegetables **Eggs** Glass Object Pottery Object Toy

Student Bounty.com Study the group of objects placed before you. Make use of **preliminary studies** to understand the organization of light and shadow, forms, colour and textures. Produce a painting or drawing of the group.

SECTION B : Composition from a Theme

The students are asked to consider the following starting points:

- 1. Long or short, thin or fat, hot or cold, high or low, open or closed, rough or smooth, young or old, sweet or sour, fast or slow, happy or sad Choose one of the above pairs of opposites and develop an imaginative composition.
- 2. Andrew Micallef's painting 'Poppy Perspective' depicts a field of poppies in bloom. Make your own painting where 'Poppies' are the subject of your composition. (Figure 1)
- 3. Next summer athletes from all over the world will compete for the highest honours at the Olympic Games. Design a poster to encourage your schoolmates to participate in your own 'School's Sports Day'. (Figure 2)
- 4. Across the Channel on the Gozo Ferry.
- 5. A View Under a Bridge. (Figure 3)

- THE STUDENTS ARE ASKED TO CHOOSE ONE THEME AND DEVELOP IT INTO A FINAL WORK.
- THE STUDENTS' WORK IS EXPECTED TO BE THE RESULT OF THE CREATIVE PROCESS.

YOU ARE REMINDED THAT YOU WILL BE ASSESSED ON YOUR ABILITY TO:

- record responses to direct experience, observation, and imagination; (i)
- develop ideas and investigate visual and other sources of information; (ii)
- explore and use a range of media; (iii)
- review, modify, refine and complete your work; (iv)
- Student Bounty Com respond to the works of other artists, crafts-persons and designers, making connections with (v) your own work.



Figure 1: Poppy Perspective – Andrew Micallef

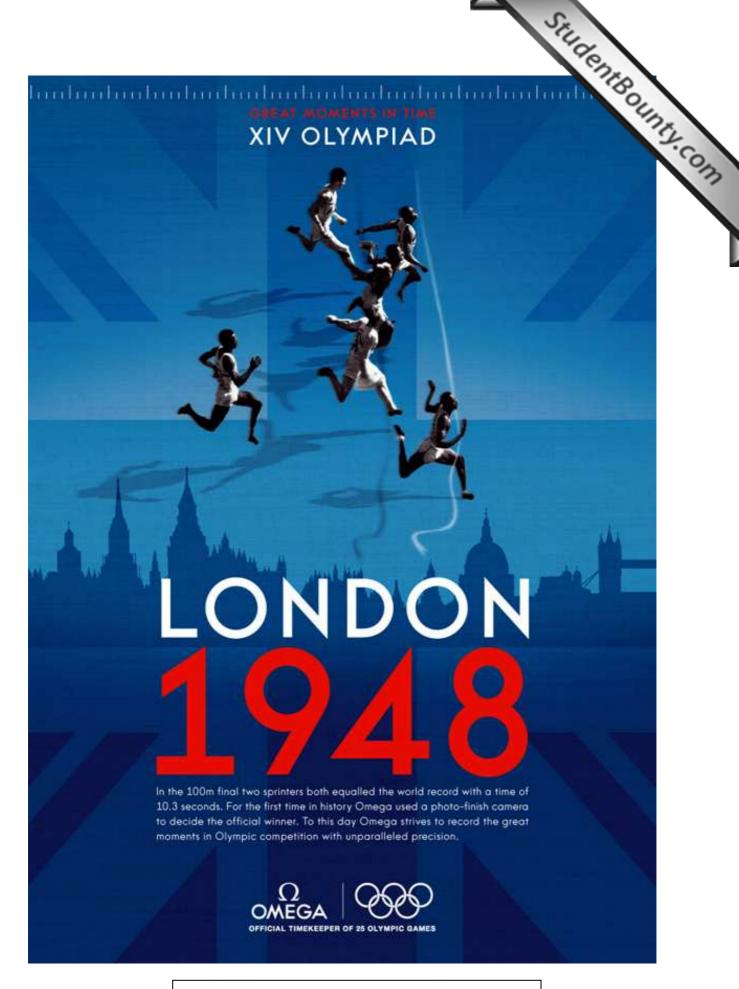


Figure 2: London 1948 – Olympic Games




Figure 3: Mosta Steel Bridge – Carmelo Mangion