

READ THESE INSTRUCTIONS FIRST

Write your Centre number, candidate number and name on all the work you hand in.

Write in dark blue or black pen.

You may use a pencil for any diagrams or graphs.

Do not use staples, paper clips, highlighters, glue or correction fluid. DO **NOT** WRITE IN ANY BARCODES.

DO NOT WRITE IN ANY BARCODE

Section A

Answer **all** questions.

Section B

Answer any **four** questions.

If working is needed for any question it must be shown in the space below that question.

Omission of essential working will result in loss of marks.

You are expected to use an electronic calculator to evaluate explicit numerical expressions.

If the degree of accuracy is not specified in the question, and if the answer is not exact, give the answer to three significant figures. Give answers in degrees to one decimal place.

For π , use either your calculator value or 3.142, unless the question requires the answer in terms of π .

The number of marks is given in brackets [] at the end of each question or part question. The total of the marks for this paper is 100.

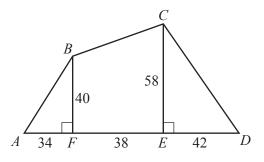
This document consists of 24 printed pages.



Section A [52 marks]

Answer **all** questions in this section.

For Examiner's Use



ABCD is a level field. *F* and *E* are points on *AD* such that *BF* and *CE* are perpendicular to *AD*. *BF* = 40 m and *CE* = 58 m. *AF* = 34 m, *FE* = 38 m and *ED* = 42 m.

(a) Calculate the area of the field.

Answer m^2 [3]

(**b**) Calculate the length of *BC*.

For Examiner 's Use

Answer m [2]

(c) Calculate $C\hat{D}E$.

Answer[2]

2 (a) The results of a survey of the number of cars owned by 50 families are given in the table below.

Number of cars	0	1	2	3
Number of families	4	35	6	5

(i) Calculate the mean number of cars per family.

Answer		[2]
Answer	•••••••••••••••••••	1

(ii) When the same 50 families were surveyed at a later date, the results were as follows.

Number of cars	0	1	2	3
Number of families	x	37	у	5

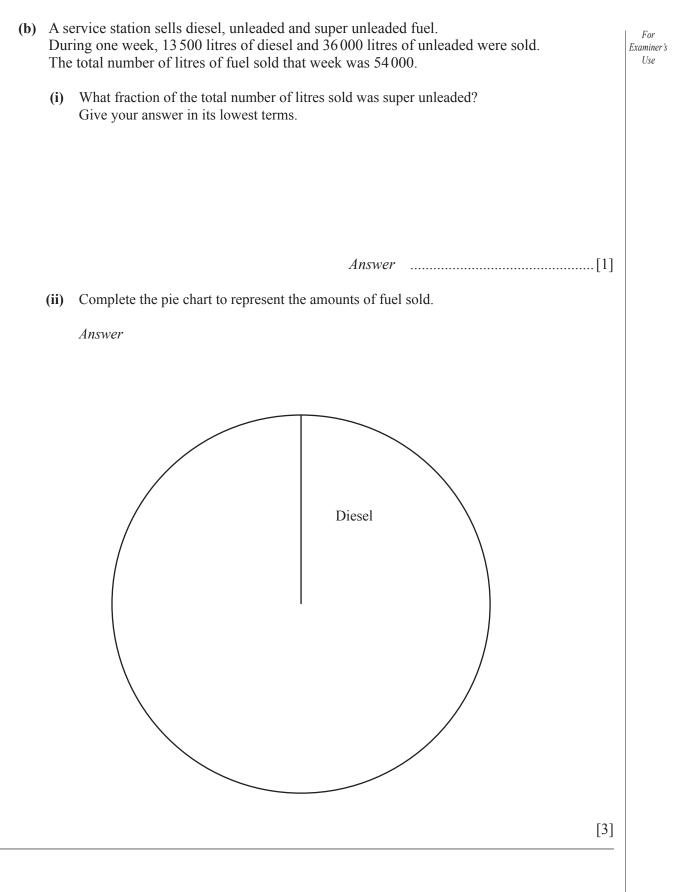
The mean number of cars per family stayed the same as before.

Find *x* and *y*.

Answer $x = \dots$

y =[2]

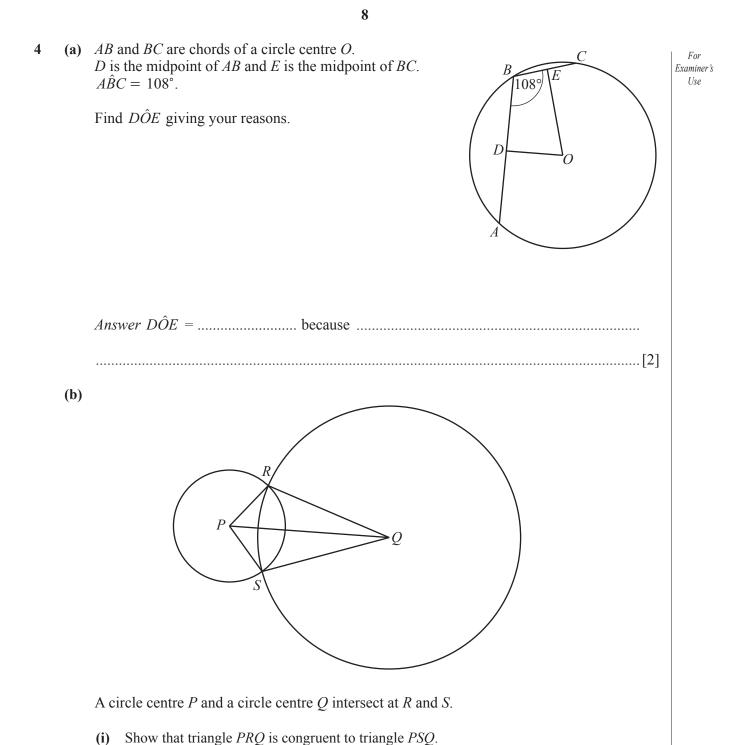
For Examiner's Use

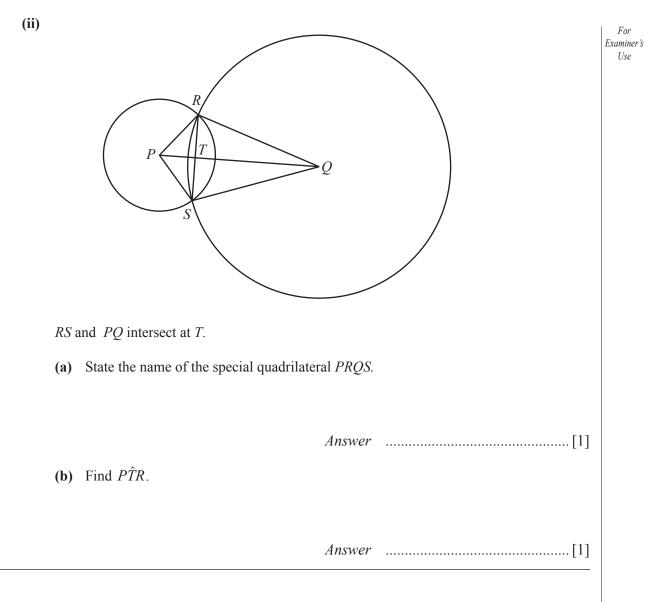


For Examiner's Use

3	(a)	Find the value of $\frac{a + \sqrt{a^2 + b^2}}{a^2 - 2ab}$ when $a = -4$ and $b = -3$.	
		Give your answer as a fraction.	

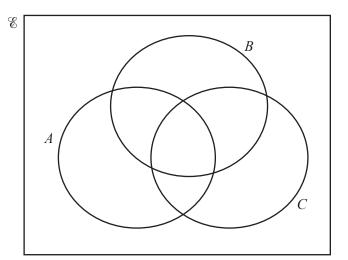
Answer[1]





5	(a)	<i>M</i> =	{x : x is an integer and $2 \le x \le 12$ } = {x : x is a multiple of 3} {x : x is a prime number}		For Examiner's Use
		(i)	$a \in M \cap P$		
			Find <i>a</i> .		
				Answer[1]	
		(ii)	Find $(M \cup P)'$.		
				Answer[1]	
	(b)	A to Of t	survey, 90 people were asked "Do you own a btal of 27 people said they owned a bicycle. hese, 13 owned only a bicycle. people owned neither a car nor a bicycle.	car?" and "Do you own a bicycle?".	
		By	drawing a Venn diagram, or otherwise, find ho	ow many people said that they owned a car.	
				Answer[2]	

- (c) The Venn diagrams show a Universal set, \mathcal{C} , and subsets A, B and C.
 - (i) Shade the set $(A \cup C)' \cap B$.

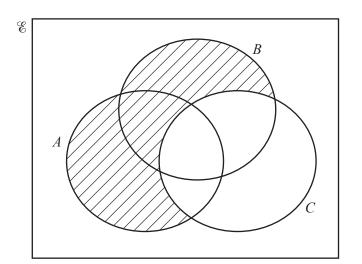


[1]

For Examiner's

Use

(ii) Express in set notation the subset shaded in this diagram.



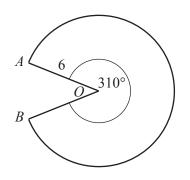
(a)	(i)	The cost price of bicycle A is \$620. The shopkeeper sells it and makes a profit of 45%.	E
		Calculate the selling price.	
		<i>Answer</i> \$[1]	
	(ii)	In a sale, the price of bicycle B is reduced from \$2400 to \$1596.	
		Calculate the percentage reduction given.	
		Answer% [2]	
	(iii)	Tax on the original price of bicycle C is charged at 20% of the original price. After tax has been included, Matthew pays \$1080 for this bicycle.	
		Calculate the original price.	
		<i>Answer</i> \$[2]	
(b)		invests \$600 in an account that earns simple interest. he end of 3 years, the investment is worth \$681.	
	Cal	culate the rate of simple interest per year.	
			1

7 (a) Express as a single matrix
$$5\begin{pmatrix} 2\\ -1\\ 3 \end{pmatrix} = 4\begin{pmatrix} 1\\ -3\\ 0 \end{pmatrix}$$
.
Answer [2]
(b) Express as a single matrix $\begin{pmatrix} 7 & -1\\ 2 & 0 & 4 \end{pmatrix} \begin{pmatrix} 1\\ 0\\ 2 \end{pmatrix}$.
Answer [2]
(c) $A = \begin{pmatrix} 1 & 0\\ -2 & 4 \end{pmatrix}$.
(i) Find A^{-1} .
Answer $\begin{pmatrix} \end{pmatrix}$ [2]
(ii) $B + 3I = A$ where I is the 2 × 2 identity matrix.
Find B.
Answer $\begin{pmatrix} \end{pmatrix}$ [2]

Section B [48 marks]

Answer **four** questions in this section.

Each question in this section carries 12 marks.



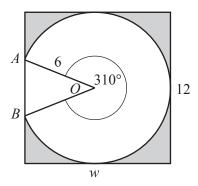
The diagram shows a sector AOB of a circle with centre O and radius 6 cm. The angle of the sector is 310° .

(a) Calculate the total perimeter of the sector.

(b) Calculate the area of the sector.

Answercm² [2]

(c) This sector is cut from a rectangular piece of card of height 12 cm and width w cm.



One edge of the rectangular piece of card passes through *A* and *B*. The other edges are tangents to the circle.

(i) Calculate the value of *w*.

Answer[3]

(ii) When the sector is cut out, the triangle *AOB* is retained. The rest of the rectangular piece of card, shown shaded, is discarded as waste.

Calculate the percentage of the rectangular piece of card that is discarded as waste.

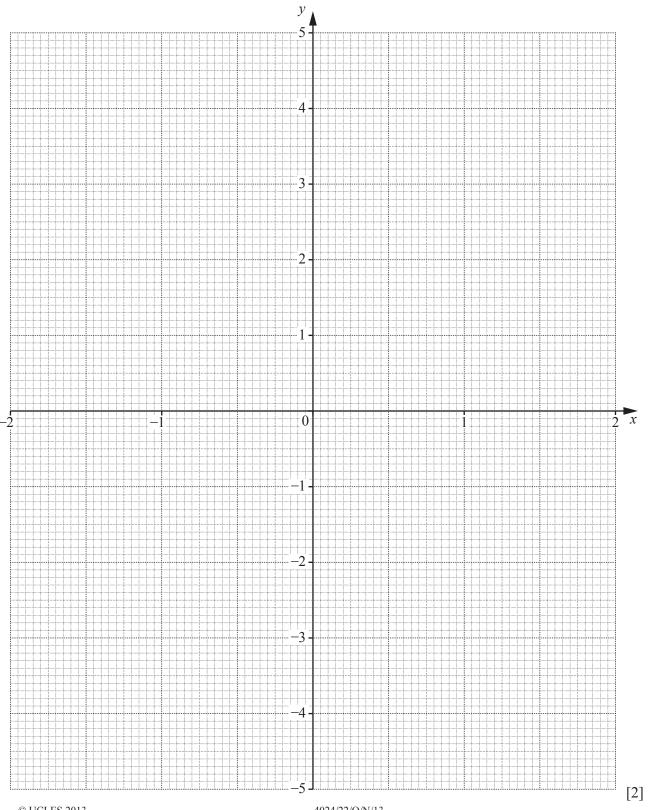
Answer% [4]

For Examiner's Use

 $y = x + \frac{1}{x}.$ The variables x and y are connected by the equation 9 The table below shows some values of x and the corresponding values of y. The values of y are correct to 2 decimal places where appropriate.

x	0.25	0.5	0.75	1	1.25	1.5	1.75	2
у	4.25	2.5	2.08	2	2.05	2.17	2.32	2.5

(a) On the grid, plot the points given in the table and join them with a smooth curve.



For

Examiner's

Use

(b) By drawing a tangent, estimate the gradient of the curve when x = 0.75.

Answer[2]

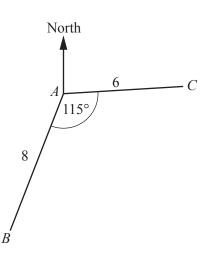
(c) Let
$$f(x) = x + \frac{1}{x}$$
.
(i) Given that $f(a) = b$, find $f(-a)$ in terms of b .

$$Answer \qquad [1]$$
(ii) Hence, or otherwise, complete the table below for $y = x + \frac{1}{x}$.

$$\boxed{x \quad -2 \quad -1.75 \quad -1.5 \quad -1.25 \quad -1 \quad -0.75 \quad -0.5 \quad -0.25}_{y}$$
[1]
(iii) On the grid opposite, draw the graph of $y = x + \frac{1}{x}$ for $-2 \le x \le -0.25$.
[1]
(iv) Write down an estimate for the gradient of the curve when $x = -0.75$.
(iv) Write down the x-coordinate of each of the points where the graphs of $y = 4 - x$.
(i) Write down the x-coordinate of each of the points where the graphs of $y = 4 - x$ and $y = x + \frac{1}{x}$ intersect.
(ii) Find the equation for which these x values are the solutions.
Give your equation in the form $Ax^2 + Bx + C = 0$.
(iii) Find the equation in the form $Ax^2 + Bx + C = 0$.

For Examiner's Use





Two boats sail from A. One boat sails to B, and the other boat sails to C. $AB = 8 \text{ km}, AC = 6 \text{ km} \text{ and } B\hat{A}C = 115^{\circ}.$

(i) Calculate the distance, *BC*, between the boats.

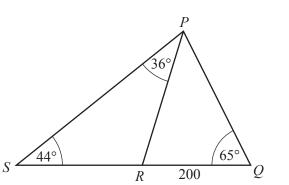
(ii) The bearing of B from A is 200° .

Find the bearing of *A* from *C*.

For

Examiner's Use





In triangle *PQS*, $S\hat{Q}P = 65^{\circ}$ and $Q\hat{S}P = 44^{\circ}$. *R* is the point on *QS* such that QR = 200 m and $R\hat{P}S = 36^{\circ}$.

(i) In triangle *PQR*, by using the sine rule, show that $PR = \frac{200 \sin 65}{\sin 35}$.



[2]

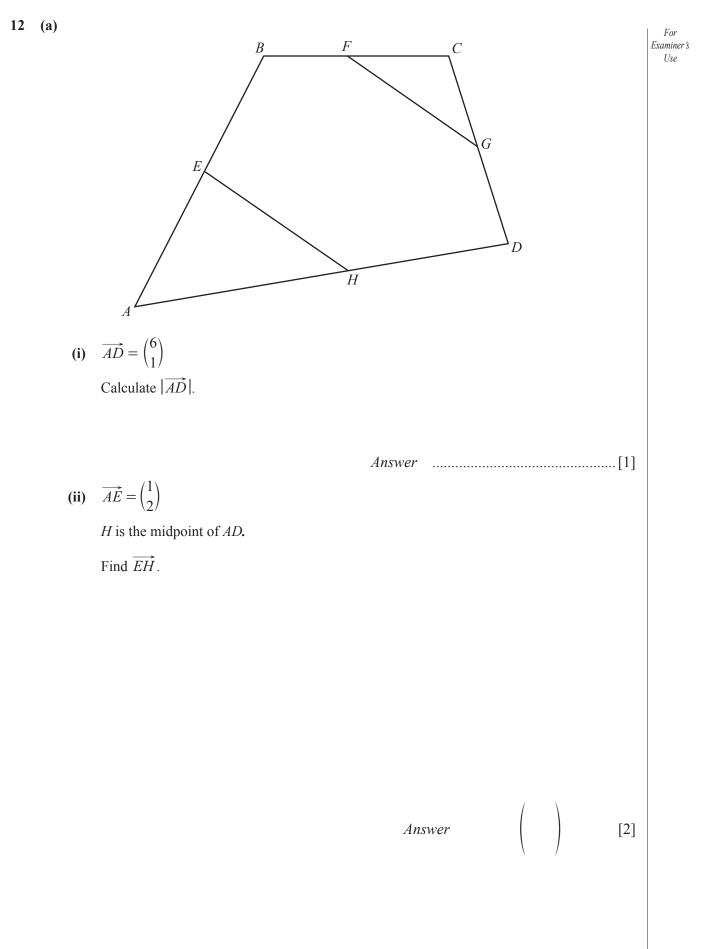


(iii)	Solve the equation	$2x^2 + 5x - 20 = 0$, giving your answers correct to 2 decimal places.
-------	--------------------	----------------------	--

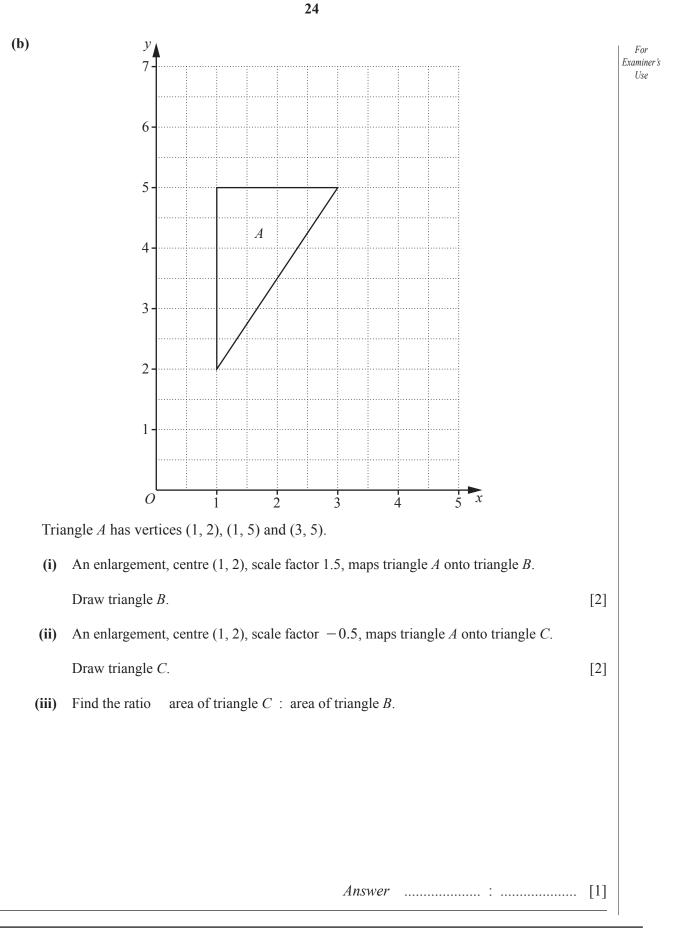
For Examiner's Use

Answer $x = \dots$ or \dots [3]

(iv) Hence find the average speed of the car correct to the nearest km/h.



TURN OVER FOR THE REST OF THIS QUESTION



Permission to reproduce items where third-party owned material protected by copyright is included has been sought and cleared where possible. Every reasonable effort has been made by the publisher (UCLES) to trace copyright holders, but if any items requiring clearance have unwittingly been included, the publisher will be pleased to make amends at the earliest possible opportunity.

University of Cambridge International Examinations is part of the Cambridge Assessment Group. Cambridge Assessment is the brand name of University of Cambridge Local Examinations Syndicate (UCLES), which is itself a department of the University of Cambridge.