



UNIVERSITY OF CAMBRIDGE INTERNATIONAL EXAMINATIONS General Certificate of Education Ordinary Level

CANDIDATE NAME						
CENTRE NUMBER			CANDIDA NUMBER			

8 1 4 4 8 3 1 2 5

MATHEMATICS (SYLLABUS D)

4024/12

Paper 1

October/November 2013

2 hours

Candidates answer on the Question Paper.

Additional Materials:

Geometrical instruments

READ THESE INSTRUCTIONS FIRST

Write your Centre number, candidate number and name on all the work you hand in.

Write in dark blue or black pen.

You may use a pencil for any diagrams or graphs.

Do not use staples, paper clips, highlighters, glue or correction fluid.

DO NOT WRITE IN ANY BARCODES.

Answer all questions.

If working is needed for any question it must be shown in the space below that question. Omission of essential working will result in loss of marks.

ELECTRONIC CALCULATORS MUST NOT BE USED IN THIS PAPER.

The number of marks is given in brackets [] at the end of each question or part question. The total of the marks for this paper is 80.

ELECTRONIC CALCULATORS MUST NOT BE USED IN THIS PAPER

For Examiner's Use

1	(a)	Amy buys 3 drinks at \$1.86 each and 1 drinks he pays for the 4 drinks with a \$10 note. How much change should she receive?	k for \$2.04.	
	(b)	\$180 is shared between Ali and Ben so that Find Ali's share.		\$[1] Ben's share = 4 : 5.
2	(a)	Evaluate $3\frac{1}{4} - 1\frac{4}{5}$.	Answer	\$[1]
	(b)	Evaluate 3.01×0.02 .	Answer	[1]
			Answer	[1]

$$f(x) = 2x - 6$$

For Examiner's Use

(a) Evaluate $f(-\frac{1}{2})$.

(b) Find $f^{-1}(x)$.

Answer $f^{-1}(x) = \dots [1]$

4 (a) A journey started at 0744 and finished at 1132.

How long, in hours and minutes, did the journey take?

Answer hours minutes [1]

(b) Arrange these values in order, starting with the smallest.

 $\frac{4}{9}$

 $\frac{2}{5}$

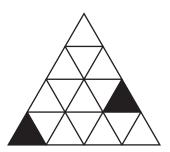
44%

smallest

5 (a) In the diagram, two small triangles are shaded.

For Examiner's Use


Shade one more small triangle, so that the diagram will then have one line of symmetry.



[1]

(b) In the diagram, two small squares are shaded.

Shade two more small squares, so that the diagram will then have rotational symmetry of order 2.



[1]

6 y is inversely proportional to x.

Given that y = 20 when x = 2, find y when x = 5.

Answer $y = \dots [2]$

		5		
7	(a)	Write the number 35 000 000 in standard form.		For Examiner's Use
	(b)	Giving your answer in standard form, evaluate	Answer	ose -
			Answer[1]	
8	Solv	we the equation $\frac{3x+1}{2} - \frac{x}{3} = 1$.		

For Examiner's Use

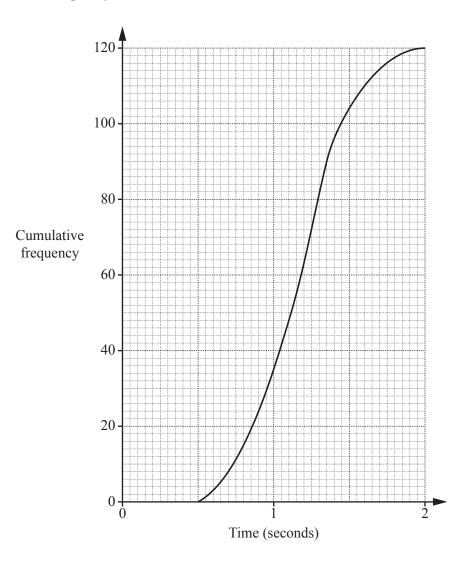
9	By making suitable approximations, estimate the values you use.	value of $\frac{\sqrt{35.78} \times \sqrt[3]{1005}}{0.3012}$.	
		<i>Answer</i> [2	!] _
10	Find one value of x that satisfies both $x > 4$ and	17 - 4x > 2 - x.	
		Answer [2	!] _
11	In the diagram, $A\hat{O}B = 46^{\circ}$, correct to the nearest degree, $A\hat{O}C = 162^{\circ}$, correct to the nearest degree.	O A O A O A O	
	(a) Write down the lower bound for $A\hat{O}B$.		
	(b) Find the lower bound for $B\hat{O}C$.	Answer [1	.]

				7			
12	(a)	Evaluate	$\left(\frac{5}{3}\right)^{-2}$.				For Examiner's Use
	(b)	Simplify	$\left(\frac{9}{t^6}\right)^{\frac{1}{2}}$.		Answer	[1]	
	(c)	Simplify	$\frac{2x^3y}{6xy^2}.$		Answer	[1]	
					Answer	[1]	
13	Sol	ve the sim	ultaneous equations.	4x - 3y = 14 $2x + y = -3$			

Answer $x = \dots$

14 The times taken by each of 120 runners to react to the starting gun were recorded. The cumulative frequency curve summarises the results.

For Examiner's Use



(a) Find the	upper	quartile
--------------	-------	----------

Answer s [1]

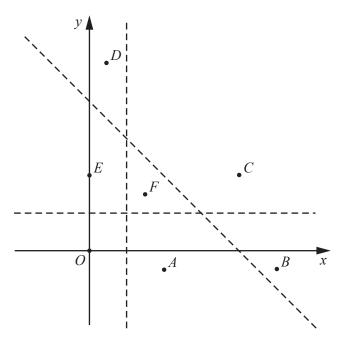
(b) Find the 40th percentile.

Answer s [1]

(c) Find the number of students who took less than 1.5 seconds.

15

For Examiner's Use



The diagram shows the three lines x = 1, y = 1 and x + y = 4 and the seven points O, A, B, C, D, E and F.

(a) Which of these seven points lie in the region defined by x + y > 4?

Answer[1]

(b) Which one of these seven points lies in the region defined by

$$x < 1, y > 1$$
 and $x + y < 4$?

Answer[1]

(c) Given that O is (0, 0) and C is (4, 2), find the inequality that defines the region below the line that passes through O and C.

Answer[1]

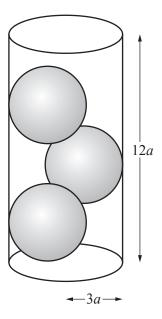
16 [Volume of a sphere = $\frac{4}{3}\pi r^3$]

Three spheres, each of radius $2a \,\mathrm{cm}$ are placed inside a cylinder of radius $3a \,\mathrm{cm}$ and height $12a \,\mathrm{cm}$.

Water is poured into the cylinder to fill it completely.

The volume of water is $k\pi a^3$ cm³.

Find the value of *k*.



For Examiner's Use

Answer
$$k = \dots [3]$$

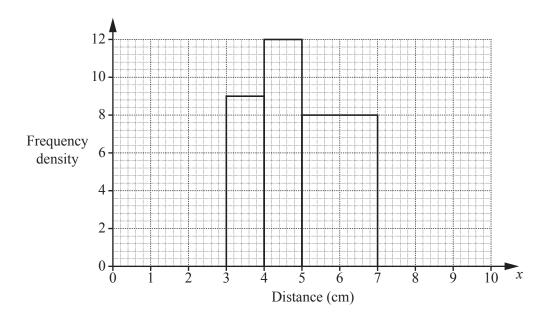
17	(a)	Factorise $25t^2 - 4$.		For Examiner's Use
	(b)	Answer Factorise completely $6r^2H - 2r^2h$.	[1]	
	(c)	Answer Factorise completely $8xy + 4x - 6y - 3$.	[1]	
		Answer	[2]	

18 In an experiment with a group of snails, the distance moved in one minute by each snail was recorded.

Some of the results are shown in the table and illustrated in the histogram.

For Examiner's Use

Distance (x centimetres)	$2 < x \le 3$	$3 < x \le 4$	$4 < x \le 5$	$5 < x \le 7$	$7 < x \le 9$
Frequency	6	9	12	p	4



(a) Use the histogram to find the value of p.

(b) Complete the histogram.

[2]

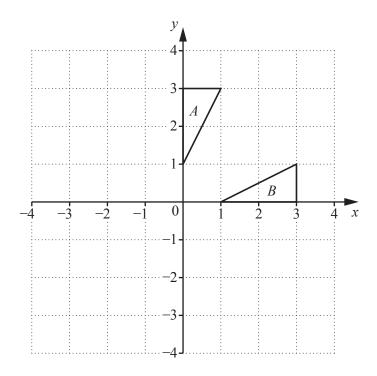
(c) One snail is chosen at random.

Find the probability that this snail did not move more than 4 cm.

19	P is	(-1, 3) and Q is $(5, -1)$.	For
	(a)	Find the coordinates of the midpoint of <i>PQ</i> .	Examiner's Use
		Answer () [1]	
	(b)	Find the gradient of the line <i>PQ</i> .	
		<i>Answer</i>	
	(c)	Answer	
		$Answer n = \qquad [2]$	

20

For Examiner's Use



The diagram shows triangles A and B.

(a) Describe fully the **single** transformation that maps triangle A onto triangle B.

Answer

[2]

(b) Triangle A is mapped onto triangle C by the transformation T. T is a rotation, centre the origin, through 270° clockwise.

(i) On the diagram, draw triangle C. [1]

(ii) Find the matrix that represents T.

Answer () [1]

For Examiner's Use

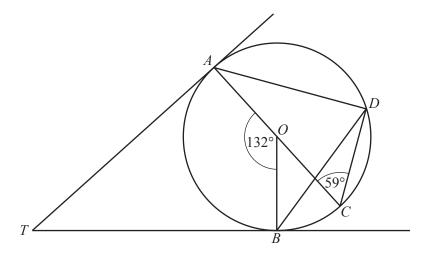
21	2 3 3 4 4 4
	The numbers 2, 3, 3, 4, 4, 4 are written on six cards. Two cards are chosen, at random, without replacement, to form a 2-digit number. The first card chosen shows the number of Tens. The second card chosen shows the number of Units.
	First card Second card Tens Units
	Expressing each answer in its simplest form, find the probability that the two cards show
	(a) a number greater than 20,
	Answer
	<i>Answer</i> [1]
	(c) the number 43 or the number 32.

[Turn over © UCLES 2013 4024/12/O/N/13

Answer

22

For Examiner's Use



In the diagram, the points A, B, C and D lie on the circle centre O. TA and TB are tangents touching the circle at A and B respectively.

 $A\hat{O}B = 132^{\circ}$, $A\hat{C}D = 59^{\circ}$ and AOC is a straight line.

(a) Find $A\hat{T}B$.

Answer
$$A\hat{T}B = \dots$$
 [1]

(b) Find $B\hat{D}A$.

Answer
$$B\hat{D}A = \dots$$
 [1]

(c) Find $B\hat{D}C$.

Answer
$$B\hat{D}C = \dots [1]$$

(d) Find $O\hat{B}D$.

Answer
$$O\hat{B}D = \dots$$
 [1]

© UCLES 2013

23 The first four lines of a pattern of numbers are shown below.

For
Examiner's
Use

1st line
$$3^2 - 1^2 = 8 \times 1$$

2nd line
$$5^2 - 1^2 = 8 \times (1+2)$$

3rd line
$$7^2 - 1^2 = 8 \times (1 + 2 + 3)$$

4th line
$$9^2 - 1^2 = 8 \times (1 + 2 + 3 + 4)$$

(a) Write down the 7th line of the pattern.

Answer	Γ1	1

(b) Write down an expression, in terms of n, to complete the nth line of the pattern.

Answer =
$$8 \times (1 + 2 + 3 + 4 + ... + n)$$
 [1]

(c) Using the *n*th line of the pattern, show that $1+2+3+4+...+n=\frac{n(n+1)}{2}$.

[2]

24 The diagram at the bottom of the page shows triangle ABC.

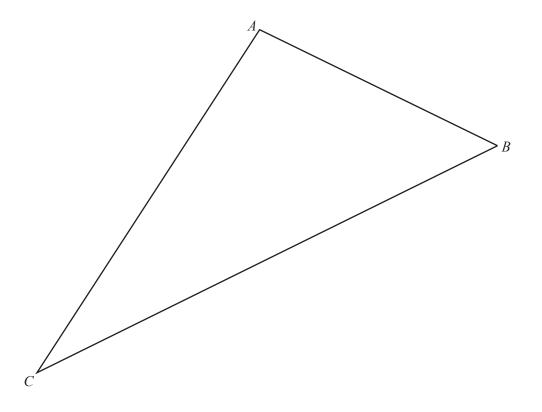
For
Examiner
Una

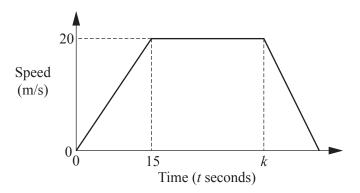
(a) Measure $B\hat{A}C$.

Answer	 [1]	l

- **(b)** On the diagram, construct the locus of points, **inside** the triangle *ABC*, that are
 - (i) equidistant from A and B, [1]
 - (ii) equidistant from AB and BC. [1]
- (c) These two loci meet at the point P.

Label the point P on the diagram and measure CP.





(a) Find the speed when t = 12.

Answer	m/s	[1	.]
--------	-----	----	----

(b) Find the distance travelled by the car from t = 0 to t = 15.

(c) The distance travelled by the car from t = 0 to t = k is 750 m. Find k.

Answer
$$k =$$
 [2]

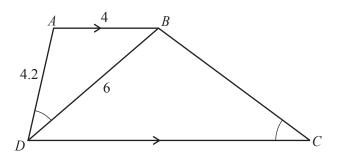
(d) The retardation of the car is 2 m/s².Find the number of seconds it takes to slow down and stop.

Answer s [1]

Question 26 is printed on the following page.

26 In the diagram, AB is parallel to DC and $A\hat{D}B = B\hat{C}D$.





(a) Explain why triangles ABD and BDC are similar.

[2]

- **(b)** AB = 4 cm, BD = 6 cm and AD = 4.2 cm.
 - (i) Calculate BC.

(ii) Write down the value of $\frac{\text{area of triangle } ABD}{\text{area of triangle } BDC}$

Answer[1]

Permission to reproduce items where third-party owned material protected by copyright is included has been sought and cleared where possible. Every reasonable effort has been made by the publisher (UCLES) to trace copyright holders, but if any items requiring clearance have unwittingly been included, the publisher will be pleased to make amends at the earliest possible opportunity.

University of Cambridge International Examinations is part of the Cambridge Assessment Group. Cambridge Assessment is the brand name of University of Cambridge Local Examinations Syndicate (UCLES), which is itself a department of the University of Cambridge.