

Using Spatial Techniques 4982/PM

Preliminary Material

Data Sheet

Specimen Data Sheet

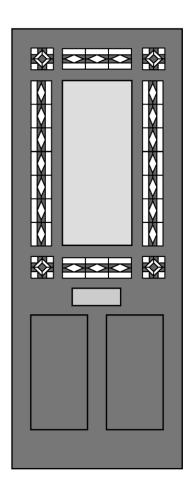
To be opened and issued to candidates one to three weeks prior to the examination

REMINDER TO CANDIDATES

YOU MUST **NOT** BRING THIS DATA SHEET WITH YOU WHEN YOU SIT THE EXAMINATION. A CLEAN COPY WILL BE MADE AVAILABLE.

Front door

The diagram shows the design for a front door. It has decorative glass panels.



Propagators

Propagators are used to provide protection for young plants against wind, frost and insects.

They also create ideal growing conditions for plants by trapping sunlight and by retaining moisture in the ground.



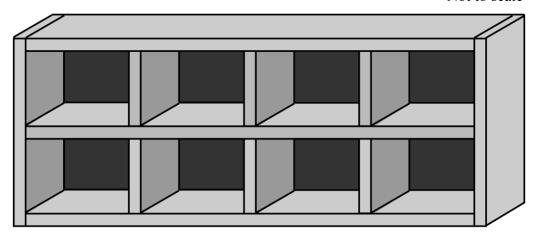
A seedling tray

This image cannot be reproduced here due to third-party copyright restraints. A complete copy of the Data Sheet can be obtained by contacting the A-level Mathematics Subject Department.

CD storage unit

The diagram below shows a storage unit for CDs. It has eight identical compartments.

Not to scale

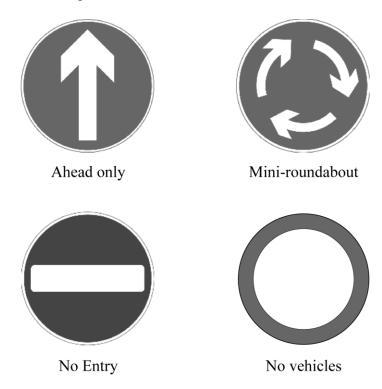


CD boxes like this one are stored upright in the unit.



Road signs

Motorists must obey circular road signs.



This sign must also be obeyed.



Stop and give way

Warning signs are usually triangular in shape.



Road narrows on both sides

END OF DATA SHEET

ACKNOWLEDGEMENT OF COPYRIGHT - HOLDERS AND PUBLISHERS

Seedling tray: Richard Sankey & Son Ltd.

Road signs: Department For Transport, www.highwaycode.gov.uk. Reproduced under the terms of the Click-Use Licence.

Crown copyright material is reproduced with the permission of the Controller of HMSO and the Queen's Printer for Scotland.

Permission to reproduce all copyright material has been applied for. In some cases, efforts to contact copyright-holders have been unsuccessful and AQA will be happy to rectify any omissions of acknowledgements in future papers if required.

Copyright © 2007 AQA and its licensors. All rights reserved.