

KEY STAGE

TIER 6-8

## 2005



# Mathematics test Paper 1 Calculator not allowed

Please read this page, but do not open your booklet until your teacher tells you to start. Write your name and the name of your school in the spaces below.

First name	
Last name	
School	

#### Remember

- The test is 1 hour long.
- You **must not** use a calculator for any question in this test.
- You will need: pen, pencil, rubber, ruler and a pair of compasses.
- Some formulae you might need are on page 2.
- This test starts with easier questions.
- Try to answer all the questions.
- Write all your answers and working on the test paper do not use any rough paper. Marks may be awarded for working.
- Check your work carefully.
- Ask your teacher if you are not sure what to do.

Total marks

-

### Instructions

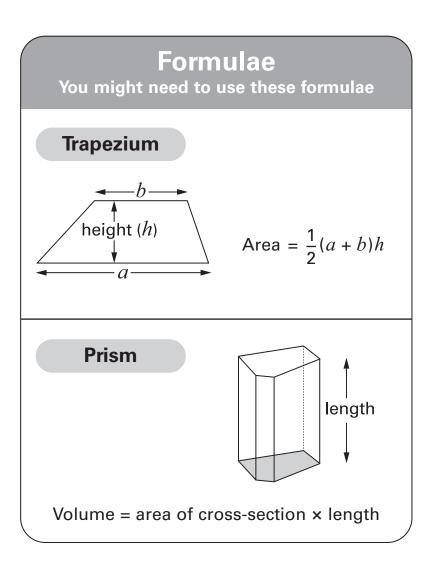
#### Answers

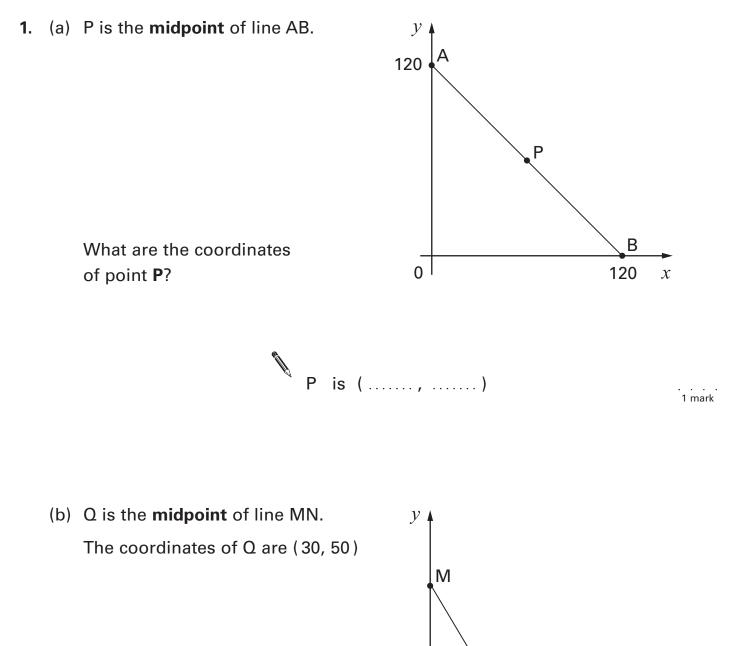
This means write down your answer or show your working and write down your answer.

#### Calculators



You **must not** use a calculator to answer any question in this test.





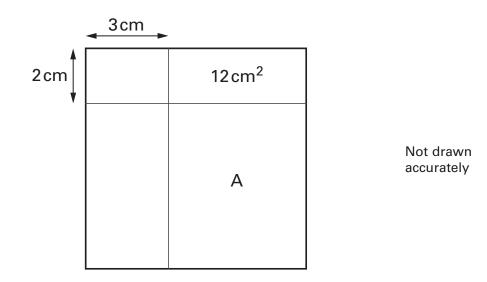
What are the coordinates of points M and N? M is  $(\dots, \dots, \dots)$ N is  $(\dots, \dots, \dots)$ M is  $(\dots, \dots, \dots)$ 

ŀ

**2.** The diagram shows a **square**.

Two straight lines cut the square into four rectangles.

The area of one of the rectangles is shown.



Work out the area of the rectangle marked A.

2	
 cm <sup>2</sup>	
	2 marks

1 mark

1 mark

(a) Look at this information. 3.

Two numbers **multiply** to make zero.

One of the statements below is true.

Tick ( $\checkmark$ ) the true statement.

Both numbers must be zero.

At least one number must be zero.

Exactly one number must be zero.

Neither number can be zero.

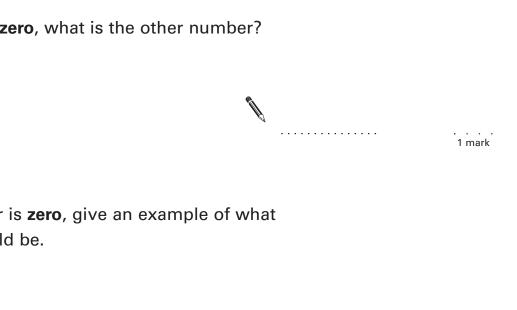
(b) Now look at this information.

Two numbers add to make zero.

5

If one number is zero, what is the other number?

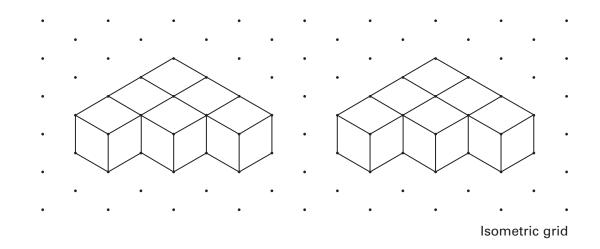
If neither number is zero, give an example of what the numbers could be.



and .....

#### 4.

I join six cubes face to face to make each 3-D shape below.

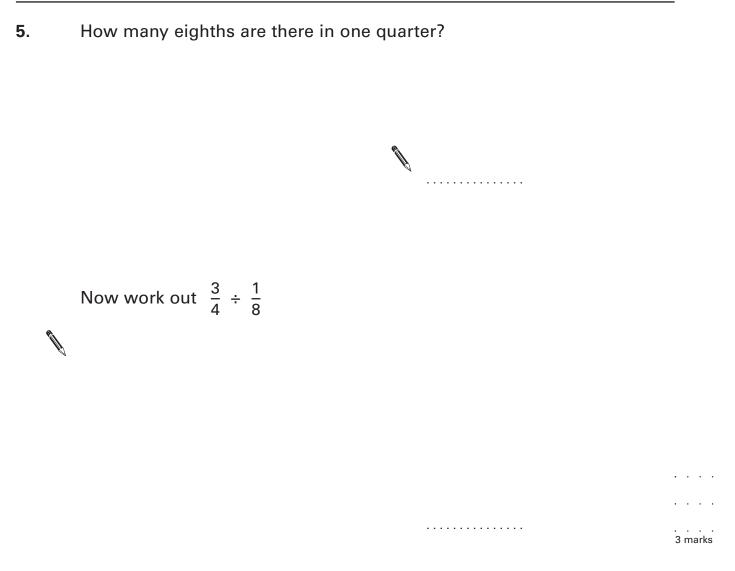


Then I join the 3-D shapes to make a **cuboid**.

Draw this cuboid on the grid below.

Ŵ	•	•	•	•	•	•	•	•	•	•	•	•	•	•	•	
	•	•	•	•	•	•	•	•	•	•	•	•	•	•	•	
	•	•	•	•	•	•	•	•	•	•	•	•	•	•	•	
	•	•	•	•	•	•	•	•	•	•	•	•	•	•	•	
	•	•	•	•	•	•	•	•	•	•	•	•	•	•	•	
	•	•	•	•	•	•	•	•	•	•	•	•	•	•	•	
	•	•	•	•	•	•	•	•	•	•	•	•	•	•	•	
	•	•	•	•	•	•	•	•	•	•	•	•	•	•	•	
	•	•	•	•	•	•	•	•	•	•	•	•	•	•	•	
	•	•	•	•	•	•	•	•	•	•	•	•	•	•	•	
	•	•	•	•	•	•	•	•	•	•	•	•	•	•	•	
	•	•	•	•	•	•	•	•	•	•	•	•	•	•	•	2 marks

Isometric grid



**6.** Solve this equation.

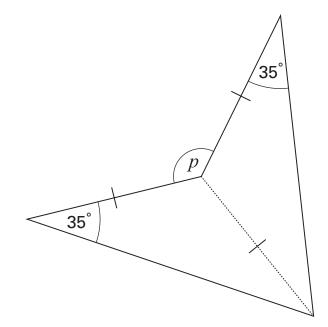
75 + 2t = 100 - 2t

*t* = .....

. . . . 2 marks

ŀ

#### 7. This shape has been made from two congruent **isosceles** triangles.



Not drawn accurately

What is the size of angle p?



ł

#### 8. Bumps are built on a road to slow cars down.

The stem-and-leaf diagrams show the speed of **15 cars** before and after the bumps were built.

							Кеу:						
							2   3 means 23 mph					b	
	Be	fore	•					Af	ter				
2							2	3	4	4			
2	7	8					2	6	6	7	8	8	9
3	0	2	4				3	0	0	0	1	2	
3	5	6	8	9			3	5					
4	1	3	4	4	4		4						
4	6						4						

(a) Use the diagrams to write the missing **numbers** in these sentences.

Before the bumps:

The maximum speed was ..... mph, and

..... cars went at more than 30 mph.

#### After the bumps:

The maximum speed was ..... mph, and

9

..... cars went at more than 30 mph.

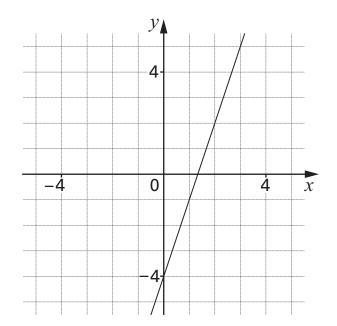
. . . . 2 marks

(b) Show that the **median** speed fell by 10 mph.

1 mark

. . . . 1 mark

## **9.** The graph shows the straight line with equation y = 3x - 4



(a) A point on the line y = 3x - 4 has an *x*-coordinate of 50 What is the *y*-coordinate of this point?

- (b) A point on the line y = 3x 4 has a *y*-coordinate of 50 What is the *x*-coordinate of this point?
  - 1 mark

. . . . . . . . . . . . .

(c) Is the point (-10, -34) on the line y = 3x - 4?

Ø	Yes	No

Show how you know.

**10**. Here is an equation.

ŀ

$$x^{\mathcal{Y}} = 64$$

Give four **different** pairs of values that satisfy this equation.

First pair	<i>x</i> =	<i>y</i> =	
Second pair	<i>x</i> =	<i>y</i> =	
Third pair	<i>x</i> =	<i>y</i> =	
Fourth pair	<i>x</i> =	<i>y</i> =	 3 marks

ŀ

**11.** A teacher said to a pupil:

To the nearest per cent,  $\frac{1}{6}$  is **17%** 

The pupil said:

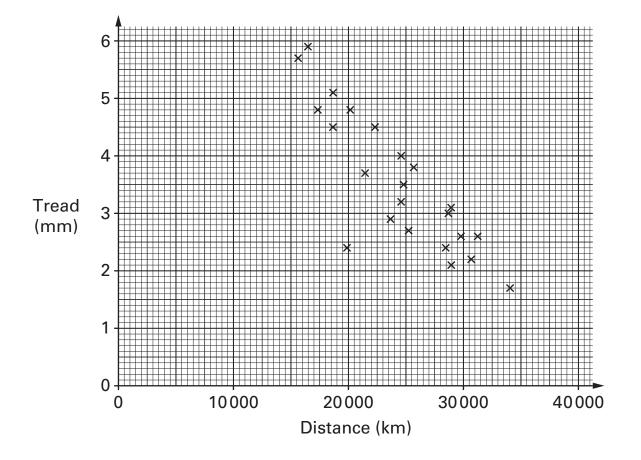
So, to the nearest per cent,  $\frac{2}{6}$  must be 34%

Show that the pupil is **wrong**.

. . . . 1 mark

**12.** Car tyres are checked for safety by measuring the tread.

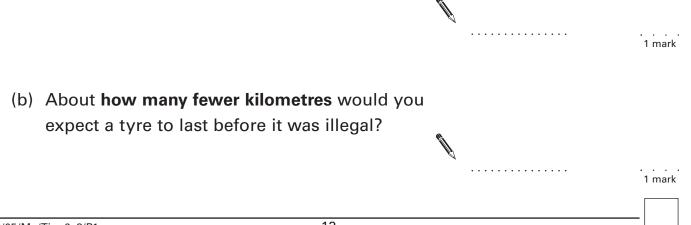
The tread on a tyre and the distance travelled by that tyre were recorded for a sample of tyres. The scatter graph shows the results.



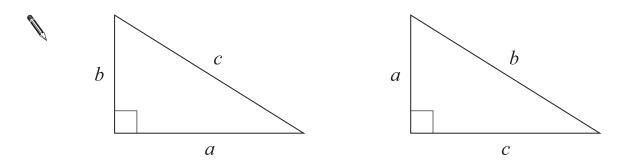
Tyres with a tread of **less than 1.6mm** are illegal.

Suppose the government changes this rule to less than 2.5 mm.

(a) How many of these tyres would now be illegal?



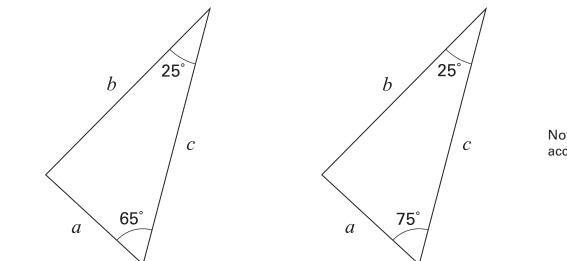
**13.** (a) In which triangle below does  $a^2 + b^2 = c^2$ ? Tick ( $\checkmark$ ) the correct triangle.



For the **other** triangle, write an equation linking a, b and c

. . . . 1 mark

(b) In which triangle below does  $a^2 + b^2 = c^2$ ? Tick ( $\checkmark$ ) the correct triangle.



Not drawn accurately

For the **other** triangle, explain why  $a^2 + b^2$  does not equal  $c^2$ 

. . . . 1 mark **14.** Meg and Ravi buy sweet pea seeds and grow them in identical conditions.

#### Meg's results:

Number of packets	Number of seeds in each packet	Number of seeds that germinat from each packet			
5	20	18, 17, 17, 18, 19			

#### Ravi's results:

Number of packets	Number of seeds in each packet	<b>Total</b> number of seeds that germinate
10	20	170

(a) Using Meg's results and Ravi's results, calculate two different estimates of the **probability** that a sweet pea seed will germinate.

Using Meg's results:

Using Ravi's results:

1 mark

(b) Whose results are likely to give the better estimate of the probability?

Explain why.



Meg's

Ravi's

. . . . 1 mark **15.** A three-digit number is **multiplied** by a two-digit number.

How many digits could the answer have?

Write the minimum number and the maximum number of digits that the answer could have.

You **must** show your working.

minimum number of digits .....

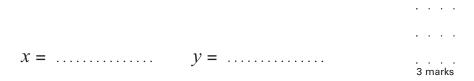
maximum number of digits .....

2 marks

**16.** Solve these simultaneous equations using an algebraic method.

4x + 3y = 212x + y = 8

You **must** show your working.

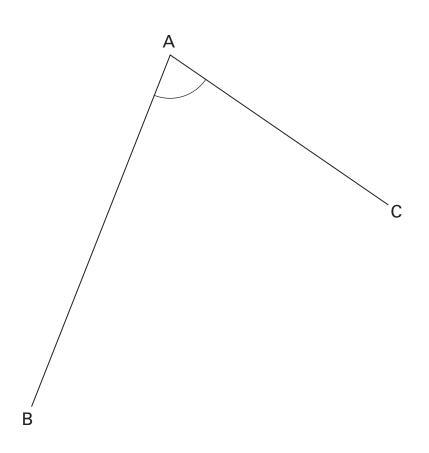


ŀ

**17.** In the diagram, lines AB and AC are straight lines.


Using compasses and a straight edge, construct the angle bisector of angle BAC.

You **must** leave in your construction lines.



. . . .

. . . . . 2 marks



(b) I want to draw another shape that is mathematically similar to the ones in the diagram, but of a different size.

Give the length and width of a shape I could draw.

<i>B</i>	length	cm	width	cm	 mark	
KS2/05/Ma/Tior 6 9/P1		10				

**19.** The diagram shows the straight line with equation y = 4(x - 2) y = 4(x - 2)Not drawn accurately

(a) Work out the coordinates of the points marked A and B.



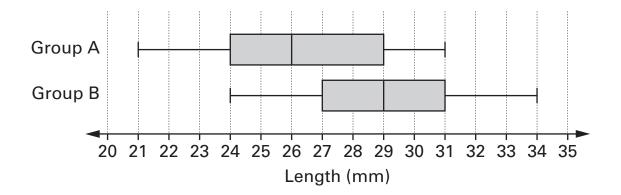
1 mark

(b) A different straight line goes through the points (0, 0) and (3, 6)Write the equation of this line.

1 mark

**20.** Two groups of pupils collected a sample of acorns from the same oak tree.

The box plots summarise the two sets of results.



(a) Explain how the box plots show the median of group B is3mm more than the median of group A.

		1 mark
(b)	Which group has the bigger inter-quartile range?	
	AB	
	Explain your answer.	
		1 mark
(c)	The results from the two groups of pupils are very different. Give a reason why the results might have been different.	

**21.** (a) Show that  $(4 \times 10^8) \times (8 \times 10^4) = 3.2 \times 10^{13}$ 

1 mark

(b) What is  $(4 \times 10^8) \div (8 \times 10^4)$ ?

Ø

Write your answer in standard form.

ŀ

**22**. Here is information about a data set.

There are 100 values in the set.

The median is 90

The mean is 95

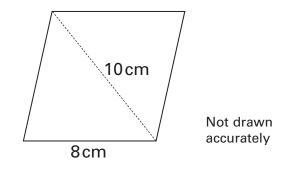
#### I increase the highest value in the data set by 200

Now what are the median and the mean of the data set?

median =	mean =	 2 marks
		Z IIIdIKS

## 23. The diagram shows a sketch of a rhombus, side length 8cm.

The length of one diagonal is **10cm**.



Use compasses and a straight edge to make an accurate drawing of the rhombus.

You can use the 8cm and 10cm lines to set your compasses.

You must leave in your construction lines.

8cm

10 cm

#### . . . . 2 marks

**24.** In this question, a and b are numbers where a = b + 2The sum of a and b is equal to the product of a and bShow that a and b are not integers.

. . . .

. . . . 3 marks

N

**25.** To change temperatures measured in °C to °F you can use an exact formula or an approximate formula.

Exact formula  $F = \frac{9C}{5} + 32$ 

Approximate formula

$$F = 2C + 30$$

°C

. . . . 2 marks

F is the temperature in °F

C is the temperature in °C

At what temperature in °C do these formulae give an **equal** value for F? You **must** show an algebraic method.

**END OF TEST** 

ŀ

ŀ

-

\_\_\_\_

© Qualifications and Curriculum Authority 2005 QCA, Key Stage 3 Team, 83 Piccadilly, London W1J 8QA