

**Coimisiún na Scrúduithe Stáit** State Examinations Commission

LEAVING CERTIFICATE EXAMINATION, 2010

# WRITE YOUR EXAMINATION NUMBER HERE

# MUSIC – ORDINARY LEVEL COMPOSING (100 marks)

# THURSDAY 24 JUNE – AFTERNOON 3.15–4.45

STAMPA AN IONAID (Centre Stamp)

# **DON SCRÚDAITHEOIR**

Móriomlán na marcanna

CEIST	MARC				
1					
2					
3					
4					
5					
6					
IOM					
GRÁD					

# **INSTRUCTIONS TO CANDIDATES**

- *Write your examination number, as required, in the box above.*
- Answer the questions in the spaces provided in this question-answer book.
- You may use the spaces in the middle and at the end of the question-answer book for rough work.

1. Total of end of page totals	
2. Aggregate total of all disallowed questions	
3. Total mark awarded (1 minus 2)	

# **BLANK PAGE**

## SECTION A – MELODY COMPOSITION (40 marks)

Answer ONE QUESTION ONLY in this section: Q1 or Q2 or Q3. Note that both Q1 and Q3 contain two sections.

# **Q.1 CONTINUATION OF A GIVEN OPENING**

In the case of both (a) and (b),

- Continue the given opening to make an eight-bar melody, ending on the keynote, that is, doh.
- Add appropriate phrasing and expression marks to the melody.

• Choose a suitable instrument for each of your melodies from the list given.

(a)	clarinet	flute	violin	T trumpet	
	egro				
<b>}</b>					
<i>AND</i> (b)	T trumpet	violin	oboe	<b>clarinet</b>	
Mo 6 4 • 4	derato				
6					

# **Q.2 SETTING MUSIC TO A GIVEN TEXT**

Here is an extract from *How Doth The Little Crocodile* . . . by Lewis Carroll:


How doth the little crocodile

Improve his shining tail,

And pour the waters of the Nile


On every golden scale.

• The first two lines have been set to a rhythm. Compose a rhythm to fit the remaining words.



• Using this rhythm, compose a melody of eight bars, beginning as indicated and ending on the key note, that is, doh.


• Add appropriate phrasing and expression marks to the melody.



## Q.3 COMPOSING TO A GIVEN DANCE RHYTHM OR METRE OR FORM


Answer (a) and (b).


- (a) Study this opening of a march.
- Complete the first phrase.
- Compose an answering phrase, ending on the keynote, that is, doh.
- Add appropriate phrasing and expression marks to the melody.
- Choose a suitable instrument for your melody from the following list:



AND

- (b) Study this opening of a minuet.
- Complete the first phrase.
- Compose an answering phrase, ending on the keynote, that is, doh.
- Add appropriate phrasing and expression marks to the melody.
- Choose a suitable instrument for your melody from the following list:






#### **SECTION B – HARMONY (60 marks)**

Answer ONE QUESTION ONLY in this section: Q4 or Q5 or Q6

# Q.4 COMPOSING MELODY AND BASS NOTES FROM A SET OF CHORDS


# PREPARATORY WORK

• Write out the scale of D major on the stave below:



• Plot the chords available in this key (I, ii, IV, V, and vi) either in the chord bank grid *or* on the stave below. The first chord is given.

Notes of chord	A F# D		C# A F#				G E C#
Chord symbol	D		F#m				C#dim
Roman numeral	Ι	ii	iii	IV	V	vi	vii



- Study the piece of music below.
- Using the given rhythms, add melody and bass notes to complete the cadences and approach chords as follows:
  - (i) At A, an IMPERFECT cadence with approach chord (I—IV—V)
  - (ii) At B, a PLAGAL cadence with approach chord (ii—IV—I)
  - (iii) At C, an INTERRUPTED cadence with approach chord (I-V-vi)
  - (iv) At D, a PERFECT cadence with approach chord (IV—V—I)



#### **Q.5 ADDING BASS NOTES AND CHORD INDICATIONS AT CADENCE POINTS**


#### PREPARATORY WORK

• Write out the scale of F major on the stave below:

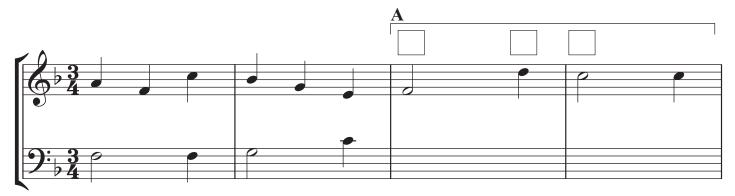



• Plot the chords available in this key (I, ii, IV, V, vi) either in the chord bank grid *or* on the stave below. The first chord is given.


Notes of chord	C A F		E C A				B♭ G E
Chord symbol	F		Am				Edim
Roman numeral	Ι	ii	iii	IV	V	vi	vii




- Study the piece of music below.
- Add suitable bass notes and chord indications to complete the cadences at A, B, C and D.
- You may use either chord symbols or Roman numerals, but not both.










#### **Q.6 ADDING DESCANT NOTES AND CHORD INDICATIONS AT CADENCE POINTS**

# PREPARATORY WORK

• Write out the scale of G major on the stave below:

Y



• Plot the chords available in this key (I, ii, IV, V, vi) either in the chord bank grid *or* on the stave below. The first chord is given.

Notes of chord	D B G		F# D B				C A F <sup>#</sup>
Chord symbol	G		Bm				F#dim
Roman numeral	Ι	ii	iii	IV	V	vi	vii
2#	<u> </u>		<b>\$</b>				

#### **ROUGH WORK**

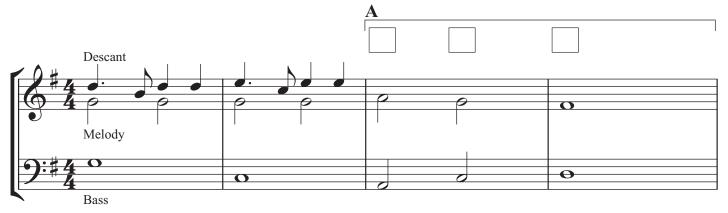
... 11


Ι


iii IV V vi


vii


- Study the piece of music below.
- Complete the phrase endings by adding suitable chords and descant notes at A, B, C and D.
- You may use either chord symbols or Roman numerals, but not both.




















# **BLANK PAGE**