

Coimisiún na Scrúduithe Stáit

State Examinations Commission

LEAVING CERTIFICATE EXAMINATION, 2009

	MUSIC – ORD COMPOSINO THURSDAY 18 JUNE –	G (100 marks)	3 15_ <i>1</i> 15	
	STAMPA AN IONAID (Centre Stamp)			Ú DAI THI
	(Centre Stamp)	na marcanna		
			CEIST 1	MARC
			3	
_	RUCTIONS TO CANDIDAT		5	
	nination number, as required, in the box alestions in the spaces provided in this questi		6 IOM GRÁD	
_	e spaces in the middle and at the end of the		UKAD	

3. Total mark awarded (1 minus 2)

BLANK PAGE

Answer TWO questions – ONE from Section A (Melody Composition) and ONE from Section B (Harmony)

SECTION A – MELODY COMPOSITION (40 marks)

Answer ONE QUESTION ONLY in this section: Q1 or Q2 or Q3. Note that both Q1 and Q3 contain two sections.

Q.1 CONTINUATION OF A GIVEN OPENING

In the case of both (a) and (b),

- Continue the given opening to make an eight-bar melody, ending on the keynote, that is, doh.
- Add appropriate phrasing and expression marks to the melody.
- Choose a suitable instrument for each of your melodies from the list given:

(a)	violin violin	trumpet	flute	clarinet
And ## 3	ante .			
**				
AND (b)	violin	trumpet	flute	clarinet
Allegro				

Q.2 SETTING MUSIC TO A GIVEN TEXT

Study the following verse:


Up she flew and soared so high,

Circling, circling in the sky,


Sun and moon and stars stood by,

Ever silent, ever shy.

• The first two lines have been set to a rhythm. Compose a rhythm to fit the remaining words.



- Using this rhythm, compose a melody of eight bars, beginning as indicated and ending on the key note, that is, doh.
- Add appropriate phrasing and expression marks to the melody.



Q.3 COMPOSING TO A GIVEN DANCE RHYTHM OR METRE OR FORM

Answer (a) and (b). (a) Study this opening of a waltz. • Complete the first phrase. • Compose an answering phrase, ending on the keynote, that is, doh. • Add appropriate phrasing and expression marks to the melody. • Choose a suitable instrument for your melody from the following list: oboe flute horn trumpet Moderato AND(b) Study this opening of a gavotte. • Complete the first phrase. • Compose an answering phrase, ending on the keynote, that is, doh. • Add appropriate phrasing and expression marks to the melody. • Choose a suitable instrument for your melody from the following list: oboe clarinet violin horn Allegro


SECTION B – HARMONY (60 marks)

Answer ONE QUESTION ONLY in this section: Q4 or Q5 or Q6

Q.4 COMPOSING MELODY AND BASS NOTES FROM A SET OF CHORDS


PREPARATORY WORK

• Write out the scale of G major on the stave below:



• Plot the chords available in this key (I, ii, IV, V, and vi) either in the chord bank grid *or* on the stave below. The first chord is given.

Notes of chord	D B G		F# D B				C A F#
Chord symbol	G		Bm				F#dim
Roman numeral	I	ii	iii	IV	V	vi	vii



- Study the piece of music below.
- Using the given rhythms, add melody and bass notes to complete the cadences and approach chords as follows:
 - (i) At A, an INTERRUPTED cadence with approach chord (IV—V—vi)
 - (ii) At B, an IMPERFECT cadence with approach chord (I—IV—V)
 - (iii) At C, a PLAGAL cadence with approach chord (vi—IV—I)
 - (iv) At D, a PERFECT cadence with approach chord (ii—V—I)



Q.5 ADDING BASS NOTES AND CHORD INDICATIONS AT CADENCE POINTS


PREPARATORY WORK

• Write out the scale of G major on the stave below:



• Plot the chords available in this key (I, ii, IV, V, vi) either in the chord bank grid *or* on the stave below. The first chord is given.

Notes of chord	D B G		F# D B				C A F#
Chord symbol	G		Bm				F#dim
Roman numeral	I	ii	iii	IV	V	vi	vii



- Study the piece of music below.
- Add suitable bass notes and chord indications to complete the cadences at A, B, C and D.
- ullet You may use either chord symbols or Roman numerals, but not both.



Q.6 ADDING DESCANT NOTES AND CHORD INDICATIONS AT CADENCE POINTS


PREPARATORY WORK

• Write out the scale of C major on the stave below:



• Plot the chords available in this key (I, ii, IV, V, vi) either in the chord bank grid *or* on the stave below. The first chord is given.

Notes	G		В				F
of	Е		G				D
chord	C		Е				В
Chord symbol	С		Em				Bdim
Roman numeral	I	ii	iii	IV	V	vi	vii



- Study the piece of music below.
- Complete the phrase endings by adding suitable chords and descant notes at A, B, C and D.
- You may use either chord symbols *or* Roman numerals, but not both.



-	
-	

-	

-	

