

Coimisiún na Scrúduithe Stáit

State Examinations Commission

LEAVING CERTIFICATE EXAMINATION 2007

		GHER LEVEL G (100 marks) AFTERNOON, 2.	.00 to 3.30	
	STAMPA AN IONAID	· · · · · · · · · · · · · · · · · · ·	ON SCRÚDAIT	ГНЕС
	(Centre Stamp)	Móriomlán na Marcanna		
			CEIST	MAI
			1	
	L	J	2	
			3	
INS	STRUCTIONS TO CANDIDAT	ΓES	4	
_			5	
Write your	r examination number, as required, in the box	above.	6	
Answer th	e questions in the spaces provided in this ques	tion-answer book.	MÓRIOMLÁN	
This wer the	e questions in the spaces provided in this ques	non unswer book.	GRÁD	

2. Aggregate total of all disallowed questions

3. Total mark awarded (1 minus 2)

-	

Answer TWO questions – ONE from Section A (Melody Composition) and ONE from Section B (Harmony)

SECTION A – MELODY COMPOSITION (40 marks)

Answer ONE QUESTION ONLY in this section: Q1 or Q2 or Q3

Q.1 CONTINUATION OF A GIVEN OPENING

- Continue the opening below to make a 16-bar melody.
- Include a modulation to the dominant at a suitable point.
- Add appropriate performing directions (phrasing and dynamics) to the melody.
- Choose a suitable instrument for your melody from the following list:



Q.2 SETTING MUSIC TO A GIVEN TEXT

Here is an excerpt from Stopping By Woods on a Snowy Evening by Robert Frost.

Whose woods these are I think I know His house is in the village though; He will not see me stopping here To watch his woods fill up with snow.

- The opening line has been set to music below.
- Set the remaining words to make a melody of 16 bars. (You may exceed this number of bars, and include a modulation, if you wish.)
- Add appropriate performing directions (phrasing and dynamics) to the melody.




Q.3 COMPOSING TO A GIVEN DANCE RHYTHM OR METRE OR FORM

The opening phrase of a minuet is given below.


- Continue the given opening to make a 16-bar melody.
- Use the form AA¹BA².
- Include a modulation to the dominant at a suitable point.
- Add appropriate performing directions (phrasing and dynamics) to the melody.
- Choose a suitable instrument for your melody from the following list:
 - flute oboe piccolo violin











SECTION B – HARMONY (60 marks)


Answer ONE QUESTION ONLY in this section: Q4 or Q5 or Q6

Q.4 COMPOSING MELODY AND BASS NOTES FROM A SET OF CHORDS

PREPARATORY WORK

• Plot the chords available in the key of E^{\flat} major, either in the chord bank grid or on the stave below.

Notes of	B♭ G		D B				A♭ F
chord	Εþ		G				D
Chord symbol	E		Gm				Ddim
Roman numeral	I	ii	iii	IV	V	vi	vii



ROUGH WORK

B BQ MEL

- Study the following piece of music.
- Using the chords indicated, compose melody and bass notes to complete the piece in the given style.




Q.5 COMPOSING BASS NOTES AND CHORD INDICATIONS TO A GIVEN TUNE

PREPARATORY WORK

• Plot the chords available in the key of Dmajor, either in the chord bank grid *or* on the stave below.

Notes of chord	A F# D		C# A F#				G E C#
Chord symbol	D		F#m				C [#] dim
Roman numeral	I	ii	iii	IV	V	vi	vii



С	
CH Q	
В	
BQ	

Study the following piece and insert suitable bass notes and chord indications in the style of the given opening.

- Do not repeat the same chord in the same position in adjacent boxes.
- You may use chord symbols or Roman numerals, but not both.
- \bullet If you choose Roman numerals, use $lower\ case$ for $minor\ chords.$




Q.6 ADDING A COUNTERMELODY OR DESCANT AND CHORDAL SUPPORT TO A GIVEN TUNE

PREPARATORY WORK

 \bullet Plot the chords available in the key of D minor, either in the chord bank grid or on the stave below.

Notes of chord	A F D		C# A F				G E C#
Chord symbol	Dm		Faug				C [#] dim
Roman numeral	i	ii	III	iv	V	VI	vii



ROUGH WORK

CH CAD DESC

- Study the following piece of music.
- Insert suitable chord indications in the boxes provided and continue the descant part in the given style to complete the piece.
- You may use either chord symbols or Roman numerals, but not both.
- If you choose Roman numerals, use *lower case* for *minor* chords.
- Do not repeat the same chord in the same position in adjacent boxes.



Page 11 of 16

	_
	_
	—
	_
	—
	_
	 _
-	
	_
	_
	=
	=
	=

	_
	_
	—
	_
	—
	_
	 _
-	
	_
	_
	=
	=
	=

_

