Coimisiún na Scrúduithe Stáit

State Examinations Commission

Junior Certificate Examination, 2011

Technology Higher Level

Wednesday, 22 June Afternoon, 2:00 - 4:00

Section A

Instructions:

1. Answer **Section A** (short answer questions). 100 marks

2. Answer either (a) or (b) from each question in Section B. 50 marks

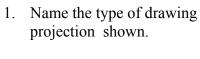
3. Answer **one** question from **Section C**. 50 marks

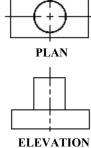
4. Hand up this paper at the end of the examination along with answer sheets for **Section B and Section C**.

Centre Number
 Examination Number

For Examiner		
Question		Mark
Section A		
Section B	Q1 (a)	
	(b)	
	Q2 (a)	
	(b)	
Section C	Q3	
	Q4	
	Q5	
	Q6	
	Total	
	Grade	

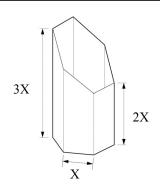
Write your examination number in the box provided on this page.

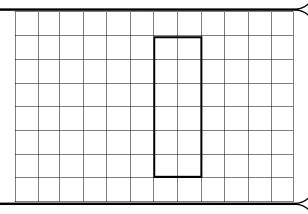




Projection:

2. Complete the development of the hexagonal container shown.





3. State **two** reasons why floppy disks are no longer in widespread use for data storage.



(i): ____

(ii):_____

4. State **two** ways in which data on a computer can be protected from unauthorised access.



(i): ____

(ii):_____

5. State the meaning of **each** of the safety signs shown.



(i)

(i): _____

(ii):_____

(ii)

6.	Name the plastic shaping process shown and explain why only a thin sheet of plastic can be used in the process.	Process: Reason:
7.	In relation to plastics, explain the term thermoplastic.	Thermoplastic:
8.	Name the type of saw shown and explain the purpose of part X on the saw.	Saw:
9.	Name the tool shown and name a material which could be cut by the tool.	Name: Material:
10.	Indicate clearly on the sketch the location of: (i) the fulcrum and (ii) the effort.	

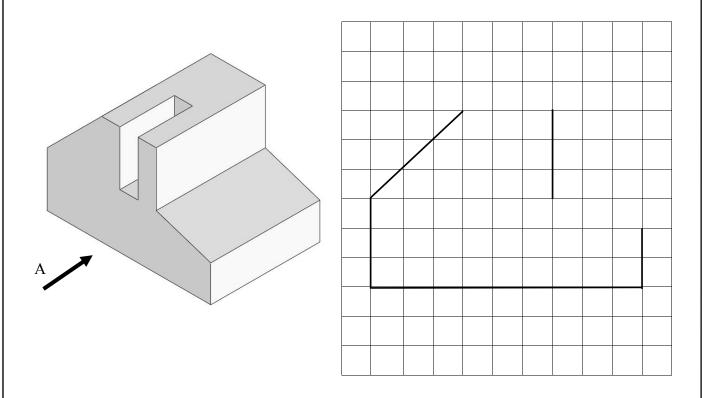
_					
11.	Name the electronic component shown and		Name:		
	state the function of the component in a circuit.		Function:		
12.	The relay, in the circuit shown, will only operate when a certain set of switches are closed. Indicate if the switches listed should be 'open' or 'closed' to activate the relay.	Rela	SWITCH A C E G	OPEN CI	LOSED
13.	State the units used to measure: (i) Current and (ii) Potential Difference.	TOTAL STATE OF THE PROPERTY OF	Current:		
14.	Complete the truth table for the logic gate shown. A B	– out	Truth Table A 1 0	B 1 1	out
15.	Assuming all components are in working order, give two reasons why the LED in the circuit shown might not light.	+9 V	(i):		

16.	Name the mechanisms shown at X and Y .		Y:
17.	If the input shaft is turning at 180 RPM, calculate the speed of the output shaft.	Output 8 teeth 24 teeth Input	24 teeth 8 teeth Speed:
18.	Name the forces acting at X and at Y on the bell-crank mechanism shown.	BRAKE BLOCKS TYRE WHEEL RIM	Y:
19.	State two advantages of the pulley and belt system shown over a chain and sprocket system.		(i):
20.	How much effort is required to lift the 12 N load shown? and how many metres of rope X will have to be pulled to lift the load 2 metres?	2M 12N	Effort: Metres:

21.	Name two safety features found in modern cars.	(i):
		(ii):
22.	State two energy conversions taking place when an electric motor is running.	(i):
		(ii):
23.	State two safety precautions which should be observed when using a jig saw.	(i):
		(ii):
24.	Name the technology which allows 'SatNav' devices to determine a location.	Technology:
25.	State two ways in which technology has changed the music industry in recent years.	(i):
		(ii):

26.	State two reasons why it is important to invest in renewable energy.		(i):
27.	State two reasons why a completed task project (such as the desk fan shown) should be evaluated.		(i):
28.	In relation to manufactured boards, explain the terms MDF and Veneer.		MDF:
29.	Explain the meaning of the hatched lines in the sketch shown.		Meaning:
30.	Explain the function of the symbols X and Y shown, found in a graphics application menu.	X / X	X:

31. Complete the elevation of the object shown when viewed in the direction of arrow A.



32. Locate the second vanishing point VP2 and complete the perspective of Box 2.

