



UNIVERSITY OF CAMBRIDGE INTERNATIONAL EXAMINATIONS International General Certificate of Secondary Education

CANDIDATE NAME				
CENTRE NUMBER		CANDIDATE NUMBER		

CAMBRIDGE INTERNATIONAL MATHEMATICS

0607/03

Paper 3 (Core)

May/June 2010

1 hour 45 minutes

Candidates answer on the Question Paper

Additional Materials:

Geometrical Instruments **Graphics Calculator**

READ THESE INSTRUCTIONS FIRST

Write your Centre number, candidate number and name on all the work you hand in.

Write in dark blue or black pen.

Do not use staples, paper clips, highlighters, glue or correction fluid.

You may use a pencil for any diagrams or graphs.

DO NOT WRITE IN ANY BARCODES.

Answer all the questions.

Unless instructed otherwise, give your answers exactly or correct to three significant figures as appropriate.

Answers in degrees should be given to one decimal place.

For π , use your calculator value.

You must show all the relevant working to gain full marks and you will be given marks for correct methods, including sketches, even if your answer is incorrect.

The number of marks is given in brackets [] at the end of each question or part question.

The total number of marks for this paper is 96.

For Examiner's Use

This document consists of 17 printed pages and 3 blank pages.



[Turn over

Formula List

Area, A , of triangle, base b , height h .	$A = \frac{1}{2}bh$
n n n n n n n n n n	γ^{n}

Area, A, of circle, radius r.
$$A = \pi r^2$$

Circumference, C, of circle, radius r.
$$C = 2\pi r$$

Curved surface area, A, of cylinder of radius r, height h.
$$A = 2\pi rh$$

Curved surface area, A, of cone of radius r, sloping edge l.
$$A = \pi r l$$

Curved surface area, A, of sphere of radius r.
$$A = 4\pi r^2$$

Volume,
$$V$$
, of prism, cross-sectional area A , length I . $V = AI$

Volume,
$$V$$
, of pyramid, base area A , height h .
$$V = \frac{1}{3}Ah$$

Volume, V, of cylinder of radius r, height h.
$$V = \pi r^2 h$$

Volume,
$$V$$
, of cone of radius r , height h .
$$V = \frac{1}{3}\pi r^2 h$$

Volume,
$$V$$
, of sphere of radius r .
$$V = \frac{4}{3}\pi r^3$$

For
Examiner's
T T

Answer all the questions.

1 (a) Sangita and Asha share \$140 in the ratio

Sangita : Asha = 4 : 3.

Show that Sangita receives \$80.

[2]

- **(b)** Sangita spends $\frac{7}{16}$ of her \$80 on clothes.
 - (i) Calculate how much she spends on clothes.

Answer(b)(i) [2]

(ii) After Sangita has bought her clothes, the money remaining from the \$80 is $\frac{9}{11}$ of the price of an electronic game.

Calculate the price of this game.

Answer(b)(ii) \$ [2]

(c) Asha invests her \$60 for two years at 6% per year compound interest.

Calculate the amount Asha has after the two years. Give your answer correct to 2 decimal places.

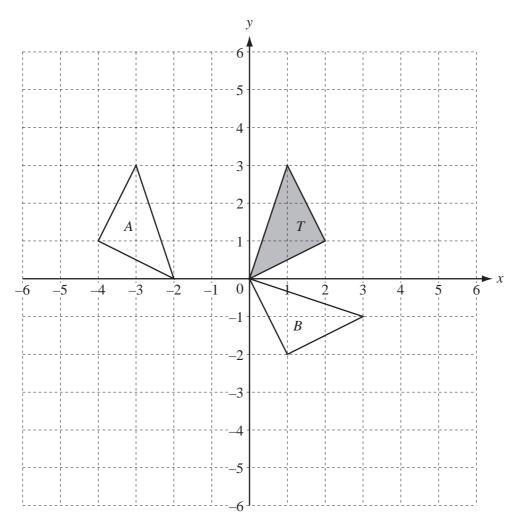
Answer(c) [3]

For Examiner's Use

[3]

2	(a)	y = 2x - 3	
		(i) Find the value of y when $x = -1$.	
		Answer(a)(i) [1] (ii) Make x the subject of the formula.]
		Answer(a)(ii) $x =$ [2 (iii) Find the value of x when $y = 6$.]
	(b)	Solve the simultaneous equations $y = 2x - 3$ and $y = 9 - x$.]
		Answar(h) x =	
		Answer(b) x =	

For Examiner's Use



(a) Describe fully the **single** transformation that maps

	(i)) triangl	e T	onto	triang	le A	,
--	-----	-----------	-----	------	--------	------	---

		[2]

(ii) triangle *T* onto triangle *B*.

[3]

(b) On the grid, draw the enlargement of triangle T, centre (0, 0), scale factor 2. [2]

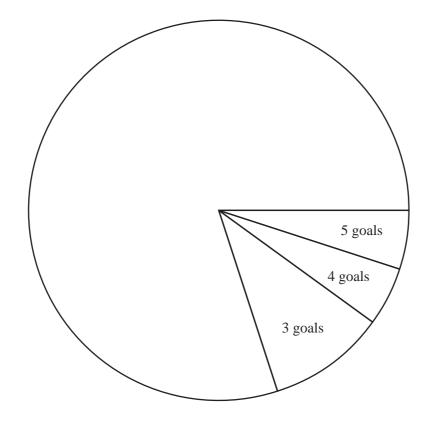
For Examiner's Use

4 Ahmed's football team has played 20 games. The number of goals scored in these games is shown in the table.

Number of goals	0	1	2	3	4	5
Frequency	4	9	3	2	1	1

(a) Ahmed begins to draw a pie chart to show this information.

Complete the pie chart accurately and label each sector.



[3]

(b) Find

(i) the mode,

Answer(b)(i) [1]

(ii) the mean,

Answer(b)(ii)[1]

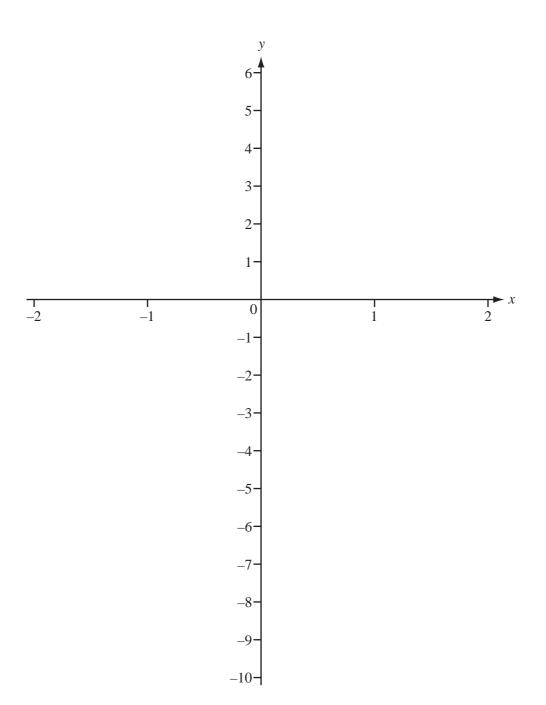
(iii) the range,

Answer(b)(iii) [1]

	(iv) the lower quartile,		Exan
		Answer(b)(iv)	[1]
	(v) the upper quartile.		
		Answer(b)(v)	[1]
(c)	A game is picked at random.		
	Find the probability that in this game		
	(i) 1 goal was scored,		
		Answer(c)(i)	[1]
	(ii) 6 goals were scored,		
		Answer(c)(ii)	[1]
	(iii) more than one goal was scored.		
		Answer(c)(iii)	[1]

For Examiner's Use

For Examiner's Use



(a) On the diagram, sketch the graphs of

(i)
$$y = \frac{1}{x^3}$$
, for $-2 \le x \le 2, x \ne 0$, [2]

(ii)
$$y = x^3 - 2$$
, for $-2 \le x \le 2$. [2]

Write down the equation of each asymptote.

Answer(b)	
	[2]

(c) (i) The graphs of $y = \frac{1}{x^3}$ and $y = x^3 - 2$ intersect at two points.

Write down the co-ordinates of these two points.

Give each answer correct to 4 decimal places.

(ii) Solve the equation $\frac{1}{x^3} = x^3 - 2$.

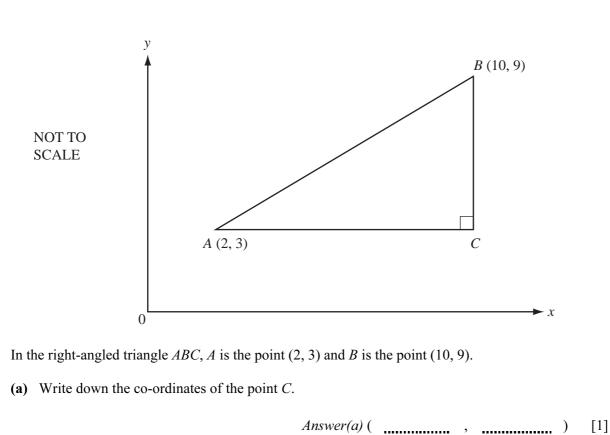
Give each answer correct to 4 decimal places.

(d) The graph of $y = x^3 - 2$ is a single transformation of the graph of $y = x^3$.

Describe fully this **single** transformation.

[/

For Examiner's Use



(c) (i) Find the gradient of AB.

(b) Calculate the length of *AB*.

Answer(c)(i) ______[2]

Answer(b)

[3]

(ii) The line l is parallel to AB and passes through the origin.

Write down the equation of *l*.

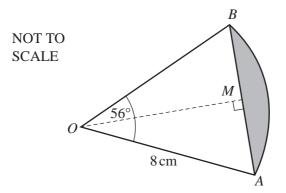
Answer(c)(ii) [1]

For

Eac	Each day a train leaves Paris at 2032 and arrives in Barcelona at 0824 the next day.		
The	distance between Paris and Barcelona is 1150 km.		
(a)	(i) Find the time taken for the journey, in hours and minutes.		
	$Answer(a)(i) \qquad \qquad h \qquad \qquad min \qquad [2]$		
	(ii) Calculate the average speed of the train, in kilometres per hour.		
	Answer(a)(ii) km/h [3]		
(b)	One day the average speed of the train was 95 km/h. As a result the train was late arriving in Barcelona.		
	Calculate by how many minutes the train was late. Give your answer correct to the nearest minute.		
	Give your unswer correct to the nearest innitate.		
	Answer(b) min [3]		

For Examiner's Use

[1]



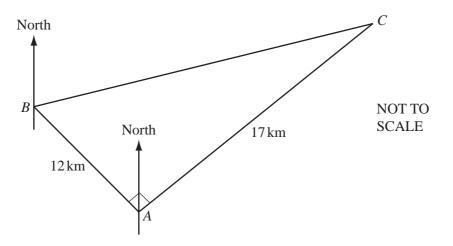
OAB is a sector of a circle, centre O, radius 8 cm. Angle $AOB = 56^{\circ}$. M is the midpoint of the chord AB. OM is perpendicular to the chord AB.

Calculate

(a) the length of the arc AB,

		Answer(a)	 cm	[2]
(b)	the length of the chord AB,			
		Answer(h)	 cm	[3]
(c)	the perimeter of the shaded region.	111151101 (0)	CIII	[2]
(0)	the permitter of the shaded region.			

For Examiner's Use



B is 12 km from A on a bearing of 320°. C is 17 km from A. Angle $BAC = 90^{\circ}$.

(a) Find the bearing of C from A.

Answer(a)	[1]
11.15 // 0. (0.)	 L-1

(b) Use trigonometry to calculate angle *ABC*.

Answer(b) [2]

(c) Calculate the bearing of C from B.

 $Answer(c) \qquad [2]$

For

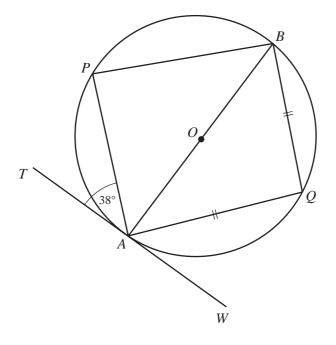
Examiner's Use

10	A sp	ohere has a radius of 8 cm.		
	(a)	Calculate the surface area.		
	(b)	Calculate the volume.	Answer(a) cm ²	[2]
			Answer(b) cm ³	[2]
	(c)	The sphere is solid and is made of iron. 1cm ³ of iron has a mass of 7.87 g.		
		Calculate the mass of the sphere in		
		(i) grams,		
			<i>Answer(c)</i> (i) g	[2]
		(ii) kilograms.		
			Answer(c)(ii) kg	[1]
	(d)	The sphere is melted down and made into		
		Use your answer to part (b) to calculate		
			Answer(d) cm	[2]

NOT TO SCALE

11

For Examiner's Use



A, B, P and Q are points on the circumference of a circle, centre O. AB is a diameter.

TAW is a tangent to the circle at A. AQ = QB and angle $PAT = 38^{\circ}$.

- (a) Find the size of
 - (i) angle APB,

		Answer(a)(i)		[1]
	(ii) angle PBA ,			
		Answer(a)(ii)		[1]
	(iii) angle BAQ .			
		Answer(a)(iii)		[1]
(b)	Use answers from part (a) to explain wh	y the lines <i>PB</i> ar	AQ are not parallel.	

12 The table shows information about the heights of 120 flowers.

For
Examiner's
Use

Height (h cm)	$0 \le h < 10$	$10 \le h < 20$	$20 \le h < 30$	$30 \le h < 40$
Frequency	19	37	47	17

Answer(a)	%	[2]

(b) Find the fraction of the flowers with a height of at least 20 cm. Give your answer in its lowest terms.

(c) Calculate an estimate of the mean height of the flowers.

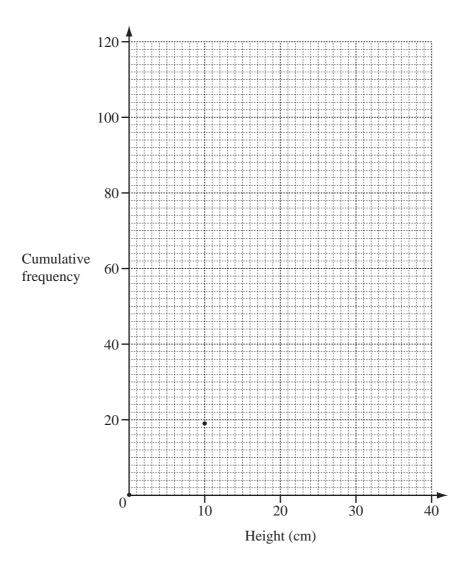
(d) (i) Complete the cumulative frequency table.

Height (h cm)	h < 10	h < 20	h < 30	h < 40
Cumulative frequency	19			120

[2]

(ii)

For Examiner's Use



On the grid, draw the cumulative frequency curve from the information in your table in part(d)(i).

The points (0, 0) and (10, 19) have been plotted for you.

(iii) Use your cumulative frequency curve to find the median height.

Answer(d)(iii)	0400	Г1
Answer(d)(111)	cm	- 11

[3]

BLANK PAGE

BLANK PAGE

BLANK PAGE

Permission to reproduce items where third-party owned material protected by copyright is included has been sought and cleared where possible. Every reasonable effort has been made by the publisher (UCLES) to trace copyright holders, but if any items requiring clearance have unwittingly been included, the publisher will be pleased to make amends at the earliest possible opportunity.

University of Cambridge International Examinations is part of the Cambridge Assessment Group. Cambridge Assessment is the brand name of University of Cambridge Local Examinations Syndicate (UCLES), which is itself a department of the University of Cambridge.

© UCLES 2010 0607/03/M/J/10

