

UNIVERSITY OF CAMBRIDGE INTERNATIONAL EXAMINATIONS International General Certificate of Secondary Education

CANDIDATE NAME					
CENTRE NUMBER			CANDIDATE NUMBER		

6816953946

CAMBRIDGE INTERNATIONAL MATHEMATICS

0607/04

Paper 4 (Extended)

May/June 2009

2 hours 15 minutes

Candidates answer on the Question Paper

Additional Materials: Geometrical Instruments

Graphics Calculator

READ THESE INSTRUCTIONS FIRST

Write your Centre number, candidate number and name on all the work you hand in.

Write in dark blue or black pen.

Do not use staples, paper clips, highlighters, glue or correction fluid.

You may use a pencil for any diagrams or graphs.

DO NOT WRITE IN ANY BARCODES.

Answer all the questions.

Unless instructed otherwise, give your answers exactly or correct to three significant figures as appropriate. Answers in degrees should be given to one decimal place.

For π , use your calculator value.

You must show all the relevant working to gain full marks and you will be given marks for correct methods, including sketches, even if your answer is incorrect.

The number of marks is given in brackets [] at the end of each question or part question.

The total number of the marks for this paper is 120.

For Examiner's Use

This document consists of 23 printed pages and 1 blank page.

UNIVERSITY of CAMBRIDGE International Examinations

[Turn over

IB09 06_0607_04/4RP © UCLES 2009

Formula List

For the equation

$$ax^2 + bx + c = 0$$

$$x = \frac{-b \pm \sqrt{b^2 - 4ac}}{2a}$$

Curved surface area, A, of cylinder of radius r, height h.

 $A = 2\pi rh$

Curved surface area, A, of cone of radius r, sloping edge l.

 $A = \pi r l$

Curved surface area, A, of sphere of radius r.

 $A = 4\pi r^2$

Volume, V, of pyramid, base area A, height h.

 $V = \frac{1}{3}Ah$

Volume, V, of cylinder of radius r, height h.

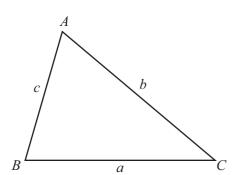
 $V = \pi r^2 h$

Volume, V, of cone of radius r, height h.

 $V = \frac{1}{3}\pi r^2 h$

Volume, V, of sphere of radius r.

 $V = \frac{4}{3} \pi r^3$



$$\frac{a}{\sin A} = \frac{b}{\sin B} = \frac{c}{\sin C}$$

$$a^2 = b^2 + c^2 - 2bc \cos A$$

Area =
$$\frac{1}{2}bc \sin A$$

Answer all the questions.	
Katharine and Lucas share a gift of \$200 in the ratio	
Katharine: Lucas = 11:9	
(a) Show that Katharine receives \$110.	
(b) Katharine spends \$60. She then invests the remaining \$50 for 3 years at 5% simple interest per year. Find the amount Katharine has after 3 years.	[2]
(c) Lucas receives \$90 and spends \$30. He invests the remaining \$60 for 3 years at 4% compound interest per year. Find the amount Lucas has after 3 years. Give your answer correct to 2 decimal places.	[2]
Answer (c) \$	[3]

2 Davinia records the shoe sizes of the girls in her class.

Shoe size	35	36	37	38	39	40
Frequency	2	7	6	4	3	2

For Examiner's Use

[1]

Find

(a)	the	mean,
-----	-----	-------

(b) the median,

Answer (a)

(c) the mode,

(d) the lower quartile,

(e) the inter-quartile range.

3 (a) Factorise completely 2x + 4y + px + 2py.

(b) Solve the equation $2x^2 + 2x - 5 = 0$. Give your answers correct to 2 decimal places.

Answer (b)
$$x =$$
 or [4]

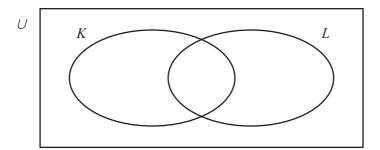
(c) y varies as the square root of w. When w = 9, y = 4.

Find the value of y when w = 36.

For Examiner's Use

Answer (c)
$$y=$$
 [3]

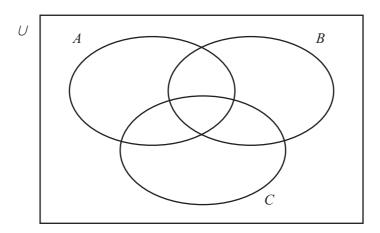
4 (a)



Shade $K \cap L'$ on the diagram.

[1]

(b)



Shade $(A \cap B) \cup C$ on the diagram.

[2]

(c) There are 20 students in Helena's class.

6 students have fair hair.

10 students have long hair.

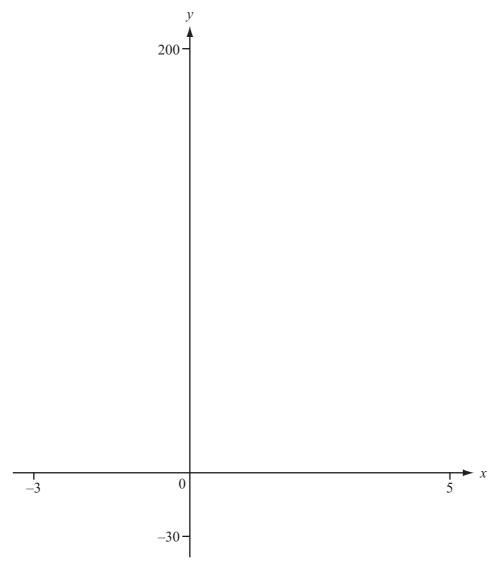
8 students do not have fair hair and do not have long hair.

How many students have fair hair and long hair?

Answer (c)		[2]
------------	--	-----

© UCLES 2009 0607/04/M/J/09 **[Turn over**

For Examiner's Use



(a) For $-3 \le x \le 5$, sketch the following graphs on the diagram above.

(i)
$$y = x^4 - 4x^3$$

(ii)
$$y = |40 - 17x|$$

(b) Solve the equation $x^4 - 4x^3 = 0$.

Answer (b)
$$x =$$
 _____ or ___[2]

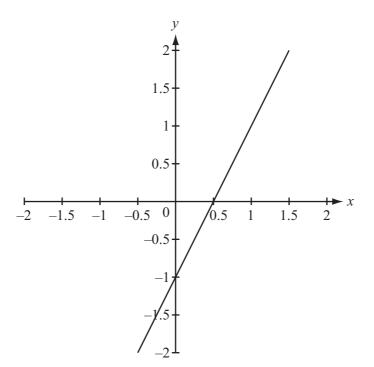
(c) Find the co-ordinates of the local minimum point on the graph of $y = x^4 - 4x^3$.

(d) Solve the equation $x^4 - 4x^3 = |40 - 17x|$.

Answer (d)
$$x =$$
 or [2]

6	(a)	Farooz cycles 35 kilometres in $2\frac{1}{2}$ hours.		
		She then walks for $1\frac{3}{4}$ hours at 4 km/h .		
		Calculate Farooz's average speed for the who	le journey.	
			Answer (a) km/h [21
			Answer (a) Kiii/ii [J]
	(b)	Basil runs 10 kilometres at an average speed of	of 12.6 km/h.	
		(i) Find the time, in minutes, Basil takes.		
			Answer (b)(i) minutes [2]
		(ii) Basil's speed of 12.6 km/h is 5% faster the Find Basil's speed in his previous run.	han his speed in a previous run.	
			Answer (b)(ii) km/h	2]

7 (a)



The graph shows y = f(x), where f(x) = 2x - 1.

(i) Find the inverse function, $f^{-1}(x)$.

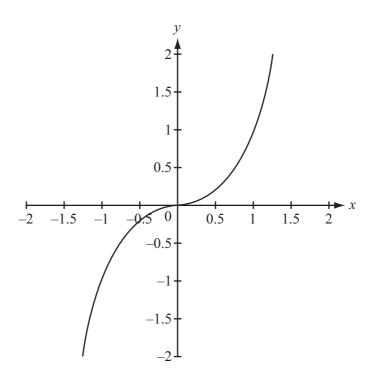
Answer (a)(i)
$$f^{-1}(x) =$$
 [2]

For Examiner's Use

(ii) Sketch the graph of $y = f^{-1}(x)$ on the diagram above. [1]

(b)

For Examiner's Use



The graph shows y = g(x), where $g(x) = x^3$.

(i) Find the inverse function, $g^{-1}(x)$.

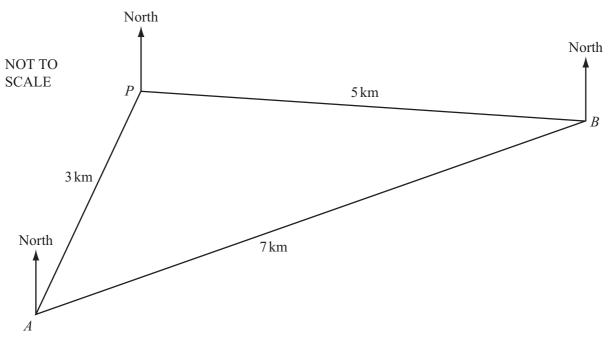
Answer (b)(i)
$$g^{-1}(x) =$$
 [1]

(ii) Sketch the graph of $y = g^{-1}(x)$ on the diagram above. [2]

(iii) Describe fully the **single** transformation which maps the graph of y = g(x) onto the graph of $y = g^{-1}(x)$.

Answer (b)(iii) [2]

For Examiner's Use



Sunil walks 15 kilometres along three straight paths *PA*, *AB* and *BP*.

PA = 3 km, AB = 7 km and BP = 5 km.

- (a) Calculate
 - (i) angle APB,

Answer (a)(i) [3]

(ii) the area of triangle APB.

Answer (a)(ii) km^2 [2]

(b) The bearing of A from P is 220° .

Find

For Examiner's Use

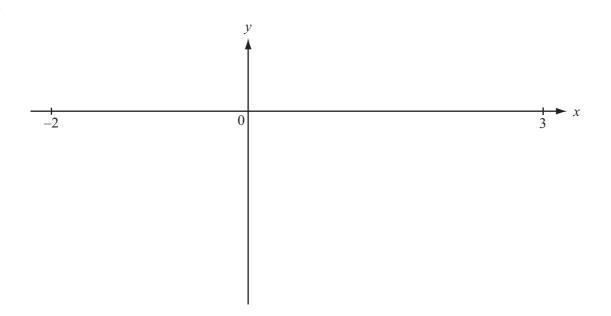
(i) the bearing of P from A,

Answer (b)(i) [1]

(ii) the bearing Sunil uses when walking from B to P.

Answer (b)(ii) [2]

9



$$f(x) = x^3 - x^2 - 7x - 1$$

For the domain $-2 \le x \le 3$

(a) sketch the graph of y = f(x),

[2]

(b) find the range of the function f(x).

Answer (b) [2]

10 A football team plays 28 games. The table shows the results.

For Examiner's Use

Result	Win(W)	Draw(D)	Lose(L)
Frequency	14	5	9

(a) One of the games is chosen at random	(a)	(:	a)	One o	of the	games	is	chosen	at	randor	n.
--	-----	----	----	-------	--------	-------	----	--------	----	--------	----

What is the probability that the team

(i) wins,

Answer (a)(i) [1]

(ii) draws,

Answer (a)(ii) [1]

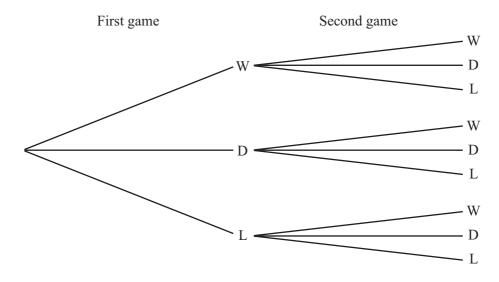
(iii) loses?

Answer (a)(iii) [1]

(b) The football team plays two more games.

The tree diagram shows the possible outcomes.

For Examiner's Use



Using the probabilities you have worked out in part (a) for both of these games, find the probability that the team

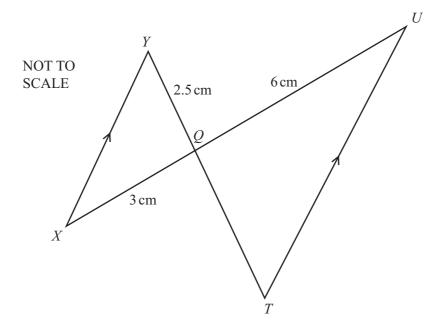
(i) wins both games,

Answer	(h)(i)	Γ	21	
Answer	(D)(I)		4	

(ii) wins one game and draws the other,

(iii) does not lose both games.

For Examiner's Use



In the diagram, XY and TU are parallel. YT and XU intersect at Q.

(a) Complete the statement.

"Triangle
$$XQY$$
 is to triangle UQT ." [1]

- **(b)** YQ = 2.5 cm, XQ = 3 cm and QU = 6 cm.
 - (i) Calculate the length of QT.

Answer (b)(i) ____ cm [2]

(ii)	The area of triangle XQY is $2.8 \mathrm{cm}^2$.			
	Calculate the area of triangle <i>UQT</i> .			
		Answer (b)(ii)	cm ²	[2]
(iii)	Angle $XYQ = 26.5^{\circ}$.			
	Use the sine rule to calculate angle <i>QXY</i> .			
		Answer (b)(iii)		[3]

 For Examiner's Use

The diagram shows a slice of cake.

OKL and CPQ are identical sectors of radius 12 cm and angle 30°.

OKL is vertically above CPQ and CO = QL = PK = 3 cm.

Calculate

(a) the length of the arc KL,

Answer ((a)	cm	[2]

(b) the area of the sector *OKL*,

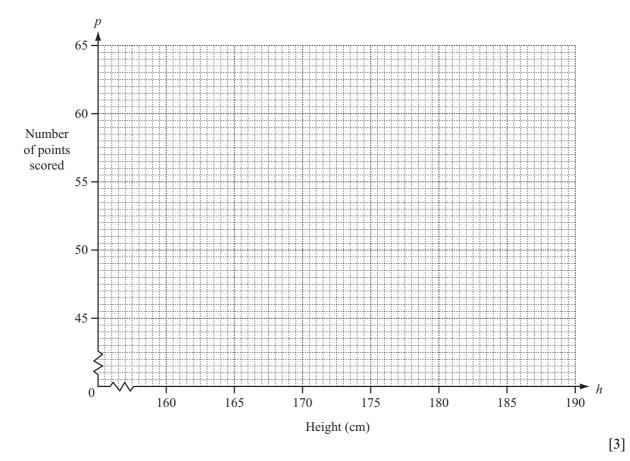
(c)	the volume of the slice of cake,			
		Answer (c)	 cm ³	[2]
(d)	the total surface area of the slice of cake.			
				[4]

13 Ten players in a basketball club want to find out if there is any correlation between a person's height (h centimetres) and the number of points (p) scored in a month.

For Examiner's Use

Player	Fred	Greg	Andy	Bill	Chris	Dave	Ed	Hans	Ian	Jim
Height (h)	185	190	183	186	165	185	175	170	190	170
Points (p)	50	59	52	53	47	55	50	51	63	52

(a) On the grid below, draw a scatter diagram to show the information in the table.

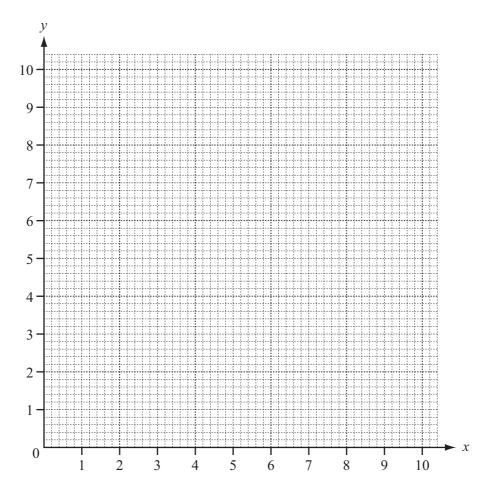


(b) Describe any correlation between the height and the number of points scored.

Answer (b) [1]

(c)	Fino	1	
	(i)	the mean height,	
	(ii)	Answer $(c)(i)$ cm the mean number of points scored.	[1]
(d)	(i)	Find the equation of the line of regression, which gives p in terms of h .	[1]
	(ii) (iii)	Answer (d)(i) p =	[2] [2]
		Answer (d)(iii)	[1]

For Examiner's Use



(a) On the grid above draw the following lines.

$$y = 2x$$
, for $0 \le x \le 5$
 $x + y = 10$, for $0 \le x \le 10$
 $2x + y = 10$, for $0 \le x \le 5$

[3]

(b) Show, by shading the **unwanted** regions, the region, *T*, containing the points which satisfy the three inequalities

$$y \ge 2x$$
, $x + y \le 10$ and $2x + y \ge 10$ [1]

(c)	Find the greatest value of x in the region, T , wh	nen		
	(i) $x \in \mathbb{R}$,			
		Answer (c)(i)	x =	 [1]
	(ii) $x \in \mathbb{N}$.			
		Answer (c)(ii)	<i>x</i> =	 [1]
(d)	(x, y) lies in the region T . Find all pairs of integer values of x and y when	2x + y = 11		
		Answer (d)		 [2]

15	(a)	(i)	Red pencils cost 12 cents each. What is the greatest number of red pencils you can buy for 360 cents?						
		(ii)	Answer (a)(i) [1] Blue pencils cost x cents each. Write down, in terms of x , the greatest number of blue pencils you can buy for 360 cents.						
		(iii)	Answer (a)(ii) [1] Yellow pencils cost $(x + 8)$ cents each. Write down, in terms of x , the greatest number of yellow pencils you can buy for 360 cents.						
	(b)		Answer (a)(iii) [1] e number of blue pencils in part (a)(ii) is 16 more than the number of yellow pencils in part (iii) .						
		(i)	Write down an equation in x and show that it simplifies to $x^2 + 8x - 180 = 0$.						

[4]

(ii)	Factorise. x^2	+ 8 <i>x</i> – 180		
(iii)		Answer (b)(ii) $8x - 180 = 0$		[2]
(iv)	Write down the cost of a blue pencil.	Answer (b)(iii)	<i>x</i> = or	[1]

Answer (b)(iv) _____ cents [1]

BLANK PAGE

Permission to reproduce items where third-party owned material protected by copyright is included has been sought and cleared where possible. Every reasonable effort has been made by the publisher (UCLES) to trace copyright holders, but if any items requiring clearance have unwittingly been included, the publisher will be pleased to make amends at the earliest possible opportunity.

University of Cambridge International Examinations is part of the Cambridge Assessment Group. Cambridge Assessment is the brand name of University of Cambridge Local Examinations Syndicate (UCLES), which is itself a department of the University of Cambridge.

0607/04/M/J/09