

UNIVERSITY OF CAMBRIDGE INTERNATIONAL EXAMINATIONS International General Certificate of Secondary Education

	CANDIDATE NAME			
	CENTRE NUMBER		CANDIDATE NUMBER	
	MATHEMATICS		0581/3	1
¢ 4	Paper 3 (Core)		October/November 201	0
0 4	.		2 hour	S
2 9	Candidates answe	r on the Question Paper.		
992*	Additional Material	s: Electronic calculator Mathematical tables (optional)	Geometrical instruments Tracing paper (optional)	

READ THESE INSTRUCTIONS FIRST

Write your Centre number, candidate number and name on all the work you hand in.Write in dark blue or black pen.You may use a pencil for any diagrams or graphs.Do not use staples, paper clips, highlighters, glue or correction fluid.DO NOT WRITE IN ANY BARCODES.

Answer all questions.

If working is needed for any question it must be shown below that question.

Electronic calculators should be used.

If the degree of accuracy is not specified in the question, and if the answer is not exact, give the answer to three significant figures. Give answers in degrees to one decimal place. For π , use either your calculator value or 3.142.

At the end of the examination, fasten all your work securely together. The number of marks is given in brackets [] at the end of each question or part question. The total of the marks for this paper is 104.

This document consists of 15 printed pages and 1 blank page.



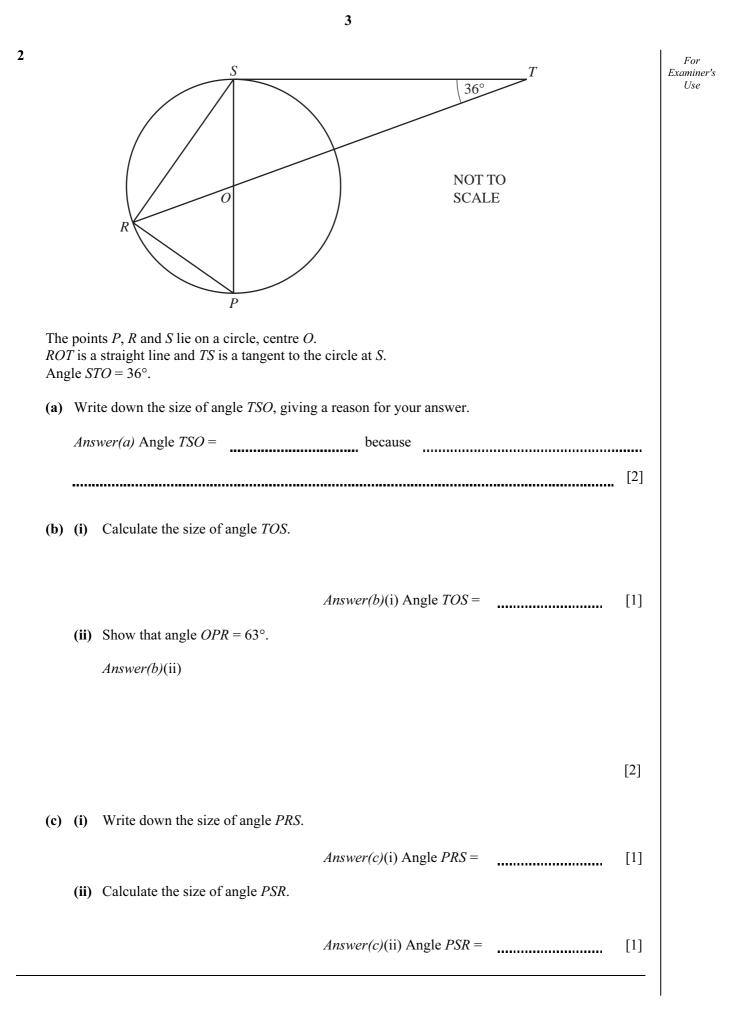
UNIVERSITY of CAMBRIDGE International Examinations

[Turn over

2

0581/31/O/N/10

WWW_XTREMEPAPERS_NET



WW XTREMEPH

ForExaminer's Use

3

	Month	Total rainfall (mm)	Average daily sunshine (hours)	
	January	79	6	
	February	84	7	
	March	62	4.5	
	April	46	1.5	
	May	53	3.5	
	June	54	1.5	
The ta	ble shows some data abou	ut rainfall and sunshine		
		at rannan and sunshine.		
	or the rainfall , calculate			
(i	i) the mean,			
		Answer(a)(ï) mm	[2]
G	ii) the range.			
()	n) the range.			
			~~~~	F13
		Answer(a)(	(ii) mm	[1]
<b>(b)</b> F	for the <b>sunshine</b> , find			
(i	i) the mode,			
		Answer(b)(	(i) h	[1]
G	ii) the median.			
(				
		Answer(b)(	(ii) h	[2]
(c) E	)inesh draws a nie chart to	display the <b>rainfall data</b> .		
	-			
C	Calculate the sector angle f	or February.		
		A		[0]
		Answer(C)		[2]

0581/31/O/N/10

(d) Amalia draws a pictogram to display the sunshine data for January and February.

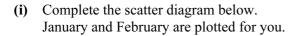
January	
February	
March	

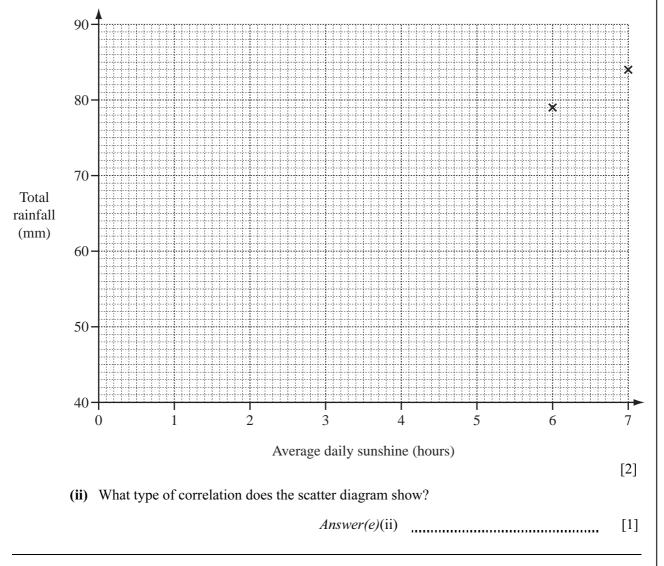
(i) Complete the key for the pictogram.

represents	
	[1]
	[1]

For Examiner's Use

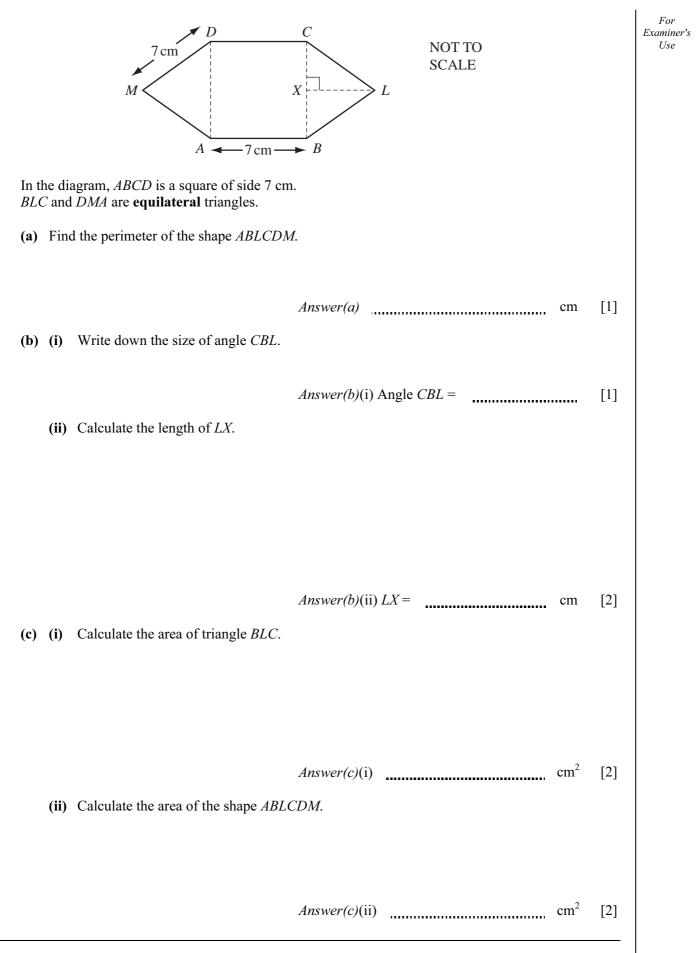
- (ii) Complete the pictogram for March.
- (e) Priya draws a scatter diagram to find the correlation between rainfall and sunshine for January to June.





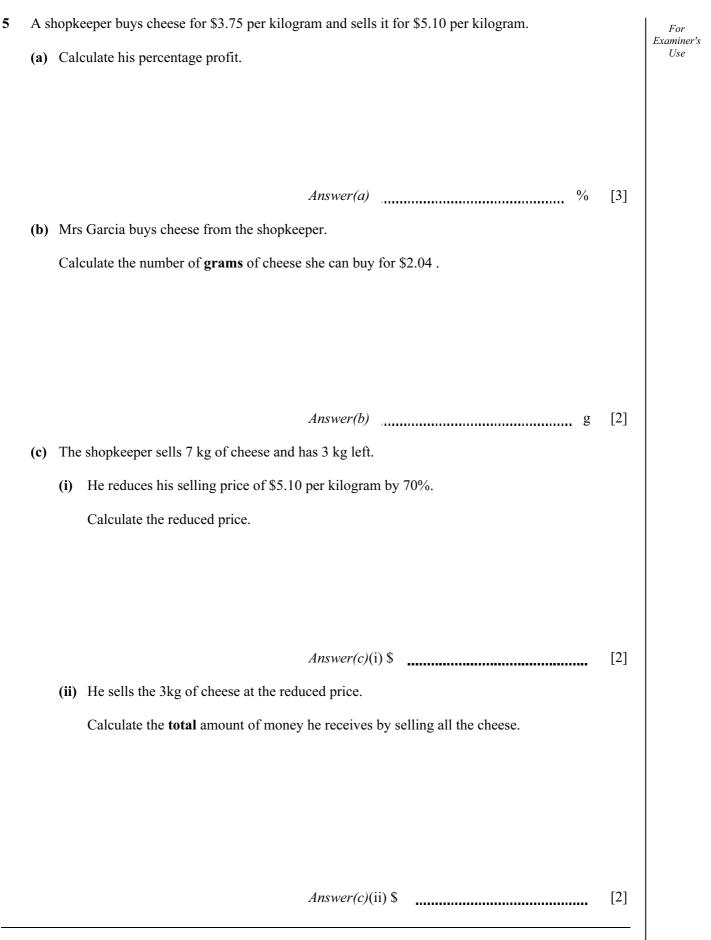
0581/31/O/N/10

## WWW_XTREMEPHPERS_NET

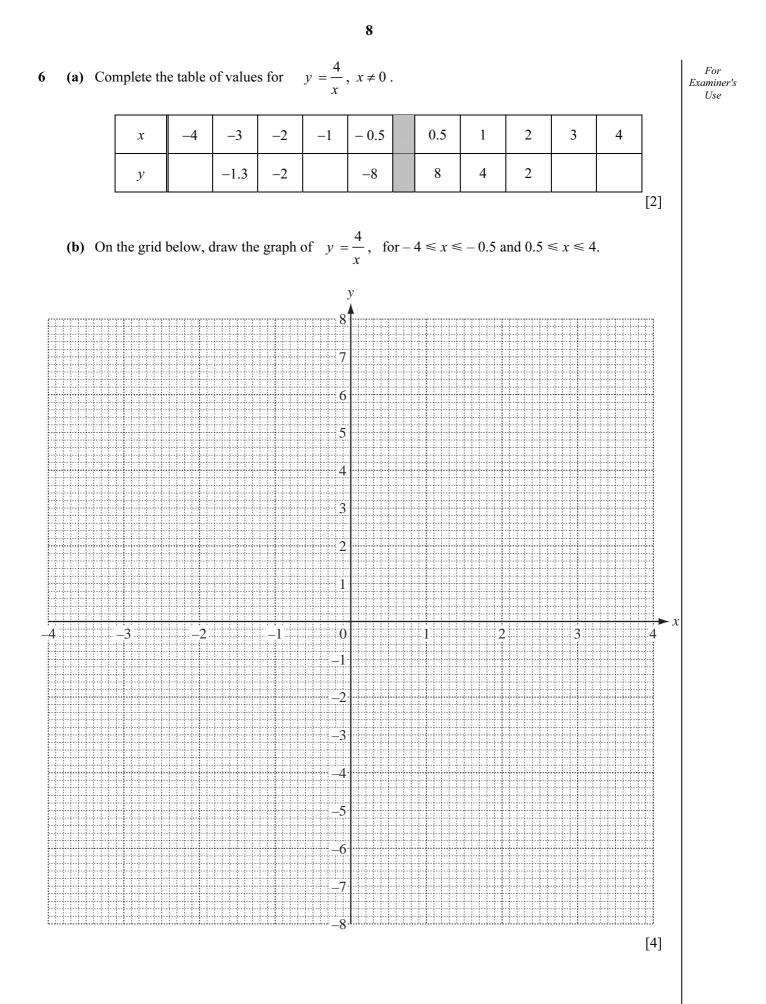


© UCLES 2010

0581/31/O/N/10



### NWW XTREMEPHPERS NET



© UCLES 2010

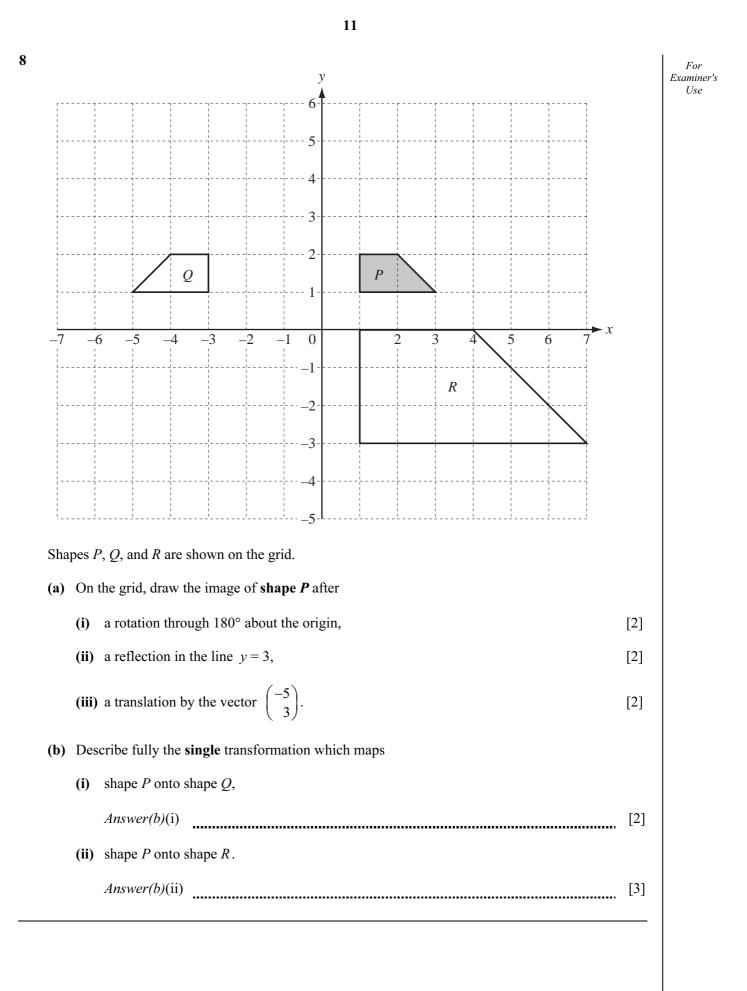
0581/31/O/N/10

(c) Complete the following statement. For Examiner's The point (-2.5, .....) lies on the graph of  $y = \frac{4}{x}$ . Use[1] (d) (i) On the grid, draw the line y = 5. [1] (ii) Use your graphs to solve the equation  $\frac{4}{x} = 5$ . Answer(d)(ii) x =[1] (e) (i) On the grid, draw the straight line joining the points (-0.5, -8) and (2, 2). [2] (ii) Find the gradient of this line. Answer(e)(ii) [1] (iii) Write down the equation of this line in the form y = mx + c. Answer(e)(iii) y =[2]

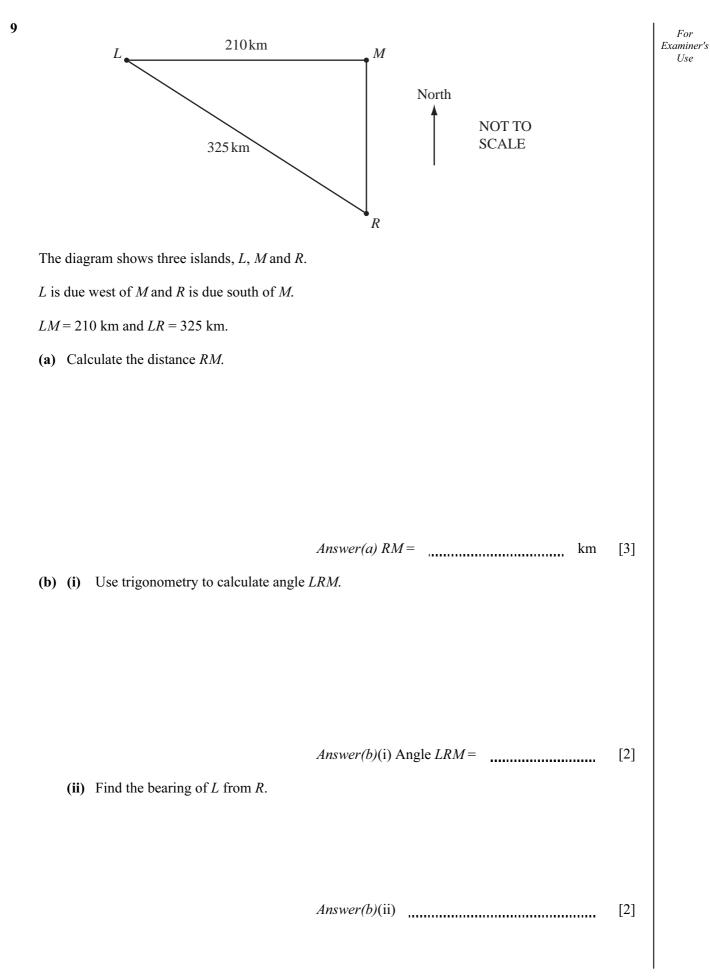
WW_XTREMEPAPE

7	(a)	Solve the equation. 4,	x + 3 = 2 + 6x	For Examiner's Use
	(b)	Simplify. 7(3 <i>x</i> -	Answer(a) x = [2] - 4y) - 3(5x + 2y)	
·	(c)	Factorise completely.	Answer(b) [2] $6g^2 - 3g^3$	
			<i>Answer(c)</i> [2]	

WWW_XTREMEPAPERS_NET



N XTREMEPH



© UCLES 2010

0581/31/O/N/10

S_NET

NWW.XTREMEPHP

(c)	(i)	A ferry travels directly from $M$ to $L$ . It leaves $M$ at 06 15 and arrives at $L$ at 13 45.	For Examiner's Use
		Calculate the average speed of the ferry in kilometres per hour.	
		<i>Answer(c)</i> (i) km/h [2]	
	(!!)		
	(ii)	The ferry then travels the 325 km from $L$ to $R$ at an average speed of 37 km/h.	
		Calculate the time taken. Give your answer in hours and minutes, to the nearest minute.	
		Answer(c)(ii) h min [3]	
	(iii)	The ferry leaves <i>L</i> at 1400.	
		Use your answer to <b>part (c)(ii)</b> to find the time it arrives at <i>R</i> .	
		Answer(c)(iii) [1]	
			I

[Turn over

)	,											,			,							,	,										For Examine
																																	Use
							1																										
							1																										
							+									_																-	
																<u> </u>																-	
					-	_																							ļ			-	
	_					⊢	<b>.</b>																						ļ				
																													<u> </u>				
Diag	rai	m 1		р	iao	ran	12		1	Dia	σra	m 3	2			D	iao	ram	4				Л	iao	ran	n 5							
Jiag	Ju		L	υ	iug	iun	1 2		1		510		,				iugi	um	-r				υ	iug	1 all	15							
т	Fac	ho	.f +1		liac	rror	na	ho		hor	NC A	one	cm	<u>11</u>	che	ملم	1 60	11101	·	nd a		ımb	or	of	m	11 1	mal	had	od .	au	010	c	
			agr								100		511	all	5110	iuuu	u st	luai	c a	nu c	ı m	annu		013	51110	ιιιι	11151	uau	u i	squ	arc	5.	

- (a) Complete Diagram 5.
- (b) Complete the table.

Diagram	1	2	3	4	5		50		п
Total number of small squares	1	4	9	16				_	
Number of small shaded squares	1	1	1	1				_	
Number of small unshaded squares	0	3	8	15		_			

(c) Diagram *p* has 9999 small unshaded squares. Find p.

Answer(c) $p =$	 [1]

0581/31/O/N/10

WWW.XTREMEPAPERS.NET

[1]

[7]

11	He	oberto earns a total of $p$ per week. e works for <i>t</i> hours each week and is paid a fixed amount p e also receives a bonus of $k$ every week.	er hour.		For Examiner's Use
	The	the formula for $p$ is $p = 8t + k$ .			
	(a)	Write down how much Roberto is paid per hour.			
	(b)	Answer(a) \$ (i) Find how much Roberto earns in a week when he v	works for 40 hours and his bonus is \$3	[1] 35.	
		<i>Answer(b)</i> (i) (ii) Find how many hours Roberto works in a week wh	\$ ten he earns \$288 and his bonus is \$24	[2] 4.	
	(c)	<i>Answer(b)</i> (ii) Make <i>t</i> the subject of the formula.	) h	[3]	
		Answer(c) t =	=	[2]	

#### **BLANK PAGE**

Permission to reproduce items where third-party owned material protected by copyright is included has been sought and cleared where possible. Every reasonable effort has been made by the publisher (UCLES) to trace copyright holders, but if any items requiring clearance have unwittingly been included, the publisher will be pleased to make amends at the earliest possible opportunity.

University of Cambridge International Examinations is part of the Cambridge Assessment Group. Cambridge Assessment is the brand name of University of Cambridge Local Examinations Syndicate (UCLES), which is itself a department of the University of Cambridge.

© UCLES 2010

0581/31/O/N/10