

Computer science Higher level Paper 1

Tuesday 19 May 2015 (afternoon)

2 hours 10 minutes

Instructions to candidates

- Do not open this examination paper until instructed to do so.
- Section A: answer all questions.
- Section B: answer all questions.
- The maximum mark for this examination paper is [100 marks].



Blank page

-3-

Section A

Answer all questions.

- Describe one way that software developers can ensure that the users are aware of any available updates for their products.
- 2. Construct a truth table for the following Boolean expression.

- 3. Outline **one** example of the use of a virtual private network (VPN).
- **4.** Trace the following algorithmic fragment for N = 6. Show all working in a trace table.

```
SUM = 0
loop COUNT from 1 to (N div 2)
    if N mod COUNT = 0 then
        SUM = SUM + COUNT
    end if
end loop
if SUM = N then
    output "perfect"
else
    output "not perfect"
end if
```

[4]

[2]

[3]

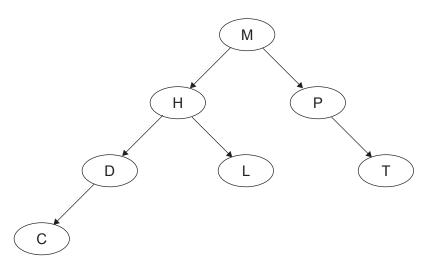
5. Use a selection sort to put the following set of numbers into order from highest to lowest. List the results after each pass.

| 12 | 52 | 16 | 42 | 88 | 86 | [3] |
|----|----|----|----|----|----|-----|
|----|----|----|----|----|----|-----|

- 6. Describe how a GPS system can identify the position of a person. [3]
- 7. Describe **one** way that the operating system of a networked workstation hides the complexity of the network from the user. [3]

[2]

8. Consider the following binary tree.



- (a) State the order that the nodes will be listed using the postorder tree traversal. [1]
- (b) The node H is deleted so that the postorder traversal of the **remaining** nodes is preserved from part (a). Sketch the updated binary tree following this deletion.

[6]

Section B

Answer all questions.

9. An insurance company holds a large database of information about its customers, including the date of their next payment.

Once a month the database is searched to compile the following lists:

- list 1: customers whose next payment date will be within the next 30 days
- list 2: customers whose payment date has passed by more than 14 days but less than, or equal to, 30 days
- list 3: customers whose payment date has passed by more than 30 days.

Records of customers who are in list 3 are flagged for deletion.

(a) Construct an algorithm to illustrate the monthly process described above.

After the lists have been compiled, the following messages are sent out to customers.

- A reminder is sent to customers in list 1.
- A warning that payments are more than 14 days overdue is sent to customers in list 2.
- A cancellation of contract is sent to customers in list 3.
- (b) Explain how the lists could be used to merge the data from the database with a word processor to create these messages automatically for sending either by post or by email.
 [4]
- (c) Outline the consequences of data loss to customers and to the company. [2]
- (d) Describe **one** method that the company could use to prevent data loss. [3]

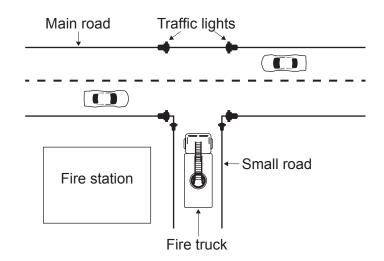
10. Six lawyers and one secretary work together in the same building and are connected via a LAN to a central server. Each has their own workstation.

| | (a) | Outline the concept of the Open Systems Interconnection (OSI) model in communication across a network. | [3] | | | |
|--|---|--|-----|--|--|--|
| | (b) | Outline, with an example, the function of protocols. | [3] | | | |
| | The secretary deals with booking appointments for clients. New clients are given the first available appointment with any lawyer and returning clients are given the first available appointment with their usual lawyer. | | | | | |
| A new customized computer package is bought to deal with appointment making. | | | | | | |
| | (c) | Identify the data that needs to be input by the secretary when someone asks for an appointment. | [2] | | | |
| The data on appointments is held as one page for each day. | | | | | | |
| | (d) | Describe a suitable data structure to hold the data for one day. | [3] | | | |
| | (e) | Using the data structure you suggested in (d), outline the steps in a procedure to create an appointment for a client. | [5] | | | |

ID: unique flight number PLACE: where the plane is coming from DUE: the time it is scheduled to arrive EXPECTED: the time it is expected to arrive (only if it is early or if it is delayed) ARRIVED: the time of actual arrival. EXPECTED and ARRIVED are blank at the beginning of the day and the collection is sorted in order of DUE. A screen in the airport can display information on 20 planes at a time, which are held in a linked list. Describe the features of a linked list of 20 planes that have the above information. (a) [3] All times are stored in the collection as the number of minutes since midnight. However they are displayed on the screen in 24-hour format (for example, 10:58 is stored in the collection as 658). (b) Construct an algorithm to convert the times held in the collection into hours and minutes needed for the 24-hour format displayed on the screen. [3] If a plane arrived more than 30 minutes ago it is removed from the linked list and the next one in the collection is added to the end of the list. (C) With the aid of a diagram, explain how a plane which arrived more than 30 minutes ago could be removed from the linked list. [4] For the application described above, compare the use of a linked list with the use of a (d) queue of objects. [5]

[4]

12. In a town, a set of traffic lights control access from a small road, where a fire station is located, to a main road that has heavy traffic. In times of emergency, many vehicles from the fire station may need to leave the station at the same time. A system is put in place so that when a fire truck on the small road approaches the main road, the traffic lights switch to green (Go) on the small road and to red (Stop) on the main road.



- (a) Outline the role of sensors and a microprocessor in controlling the traffic lights in this way.
- (b) Suggest how the traffic lights can be changed back to their original state once there are no more fire trucks coming from the small road. [3]

These traffic lights are controlled by embedded systems at the point of use. It is proposed that they should be controlled from the same central computer as all the other traffic lights in the town.

 (c) Discuss the advantages and disadvantages of running the town's traffic light system on one central computer with multiple inputs and outputs. [5]

A series of cameras are installed at each of the town's traffic lights. These cameras are connected to the central computer.

(d) Discuss the social implications of monitoring traffic in this way. [3]

13. Theo entered a maze (labyrinth) and tries to get to the centre. As soon as he arrived at the first possibility to turn right or left, he started recording each move on his phone so that he could find his way back to the start. He entered the moves as the direction he turned followed by the number of steps taken before the next turn. For example:

R3, L5, L10, R6, ..., L4

which indicates "TURN right, STEP 3", and then "TURN left, STEP 5" etc.

An app on his phone stored the moves in a stack named STK, using 0 for "right" and 1 for "left".

The above moves were therefore stored as

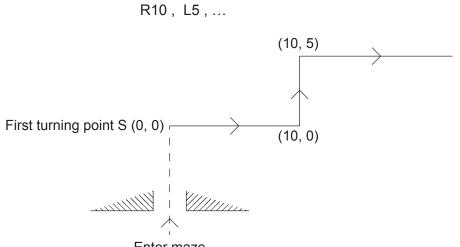
- 0, 3, 1, 5, 1, 10, 0, 6, ..., 1, 4.
- (a) Explain why a stack is a suitable structure to hold the data.

Theo was successful in reaching the centre of the maze and now has to get back to the start.

(b) Construct an algorithm, using appropriate stack access methods, to output the moves needed to return from the centre to the first point where Theo started recording his moves. You can assume that he is facing the correct exit when he starts his return journey.

Another app on the phone gives Theo a visual representation of his path through a maze as a map. This app makes use of a procedure MOVE (), which outputs the coordinates of Theo's path through a maze, in reference to the point S, where he first turned right or left and which has coordinates (0, 0).

The diagram shows, for a **new maze**, the map from point S given the following moves:



Enter maze

The third move is R8.

State the coordinates on the map after this third move. (C)

(This question continues on the following page)

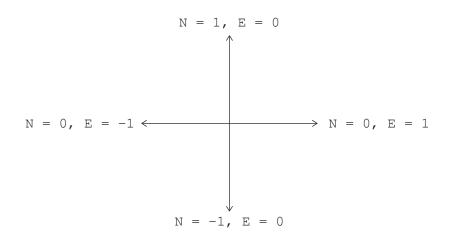
[1]

[2]

[5]

(Question 13 continued)

At each point, the direction in which Theo is facing is given by the variables N and E. Note that before the very first turn is made, N = 1 and E = 0.



The following table shows part of the trace of MOVE() according to the TURN and STEP values: R10, L5, R8, R2, L3, R0.

The last move, with a STEP value of 0, indicates that there are no more moves and that the stack is empty.

(d) **Copy** and complete the table by tracing the algorithm on the following page. Do **not** write solutions on this page.

| Μ | ove | Coordi | nates | Direction facing | |
|------|------|--------|-------|------------------|---|
| TURN | STEP | Х | Y | N | E |
| | | 0 | 0 | 1 | 0 |
| 0 | 10 | 10 | 0 | 0 | 1 |
| 1 | 5 | 10 | 5 | 1 | 0 |
| 0 | 8 | | | | |
| 0 | 2 | | | | |
| 1 | 3 | | | | |
| 0 | 0 | | | | · |

(This question continues on the following page)

[6]

(Question 13 continued)

```
X, Y = 0
                               // Initial coordinates
N = 1, E = 0
                              // Direction facing at first turn
output (X, Y, N, E)
                              // Outputs starting point to the table
                               // Procedure to move on
MOVE (X, Y, N, E)
    input (TURN, STEP)
    loop while STEP \neq 0
                              // No more moves when STEP = 0
                              // Right move
         if TURN = 0
             X = X + N*STEP
             Y = Y - E*STEP
             if N = 0
                 N = -E
                 E = 0
             else
                 E = N
                 N = 0
             end if
         end if
         if TURN = 1
                              // Left move
             X = X - N*STEP
             Y = Y + E*STEP
             if N = 0
                 N = E
                 E = 0
             else
                 E = -N
                 N = 0
             end if
        end if
         output (X, Y, N, E)
         MOVE(X, Y, N, E)
    end loop
end MOVE
```

– 11 –