Chemical Kinetics: ISU Unit Nº1

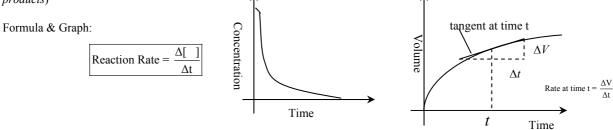
Review Sheet 2003-2004

(Distributed by Andrey Zakurdaev - for the good of all IB-2 Chemistry students)

Foreword: This is a detailed summary package which will provide help when studying for the Kinetics unit of chemistry. It will guide you through all the notes, pointing out specific important spots as well as refresh class discussions (also summarized below) in your mind... A variety of different sources were used (such as the famous "Chemistry for the IB diploma" by Geoff Neuss) to compile this information booklet, so reliability is unquestionable. This will save you from making your own review sheet or from digging through the pile of class notes picking out information to be studied. Use this opportunity wisely and save this package for later – to prepare for the awaiting IB exam. Feel free to add extra things to this review sheet. Good Luck ... ©

1) Chemical Kinetics (Preface):

- Chemical Kinetics the study of the factors that affect the rate of a chemical reaction (study of rates of reactions)
- Two parts [1] Macroscopic (Rates) & [2] Submicroscopic (mechanisms)
- Rate of reaction change in concentration of a substance per unit of time (decrease in concentration for reactants; increase for products)



- The steeper the curve, the faster the rate of the reaction...
 - How can the *change in concentration* of a substance **be measured**?
 - Pressure (reactions with gases) >>> gas syringe measures the volume of gas formed
 - Gravimetric (weighing the *loss of mass* during reaction)
 - Color (spectrometer)
 - **pH** (acidity change)
 - Electric conductivity (change in ionic concentrations)
- Rates of reaction usually decrease with time as reactants get used up
- Instantaneous rate the rate of the reaction at a particular instant in time (to determine => slope of tangent to that point)
- Instantaneous rate at the start of the reaction is initial rate
- In a reaction of $2A + B \longrightarrow 3C + 5D$ the following is the stoichiometry relation:

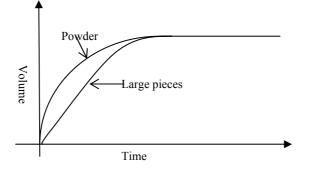
| Rate = - | 1. | $\Delta\![A]$ | = [-] | $\Delta[B]$ | $= + \frac{1}{2}$ | $\Delta[C]$ | $= + \frac{1}{2}$ | Δ[D] |
|----------|----|---------------|--------------|-------------|-------------------|-------------|----------------------------|------|
| | 2 | Δt | ¹ | Δt | <u></u> 3 | Δt | ⁻ 5 | Δt |

• + for *products* (i.e. formed) ; - for *reactants* (i.e. consumed)

• Factors Affecting the Rate of Reaction:

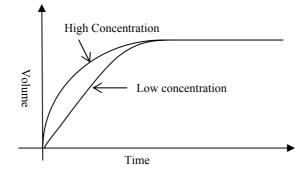
0

- Nature of Reactants the rate depends on the physical states of the reactants
 - Aqueous ions reactions are extremely fast
 - Solids are generally less reactive rate depends on the surface area
 - Gases most reactive
 - Liquids are less reactive than gases
- Surface area rate is directly proportional to surface area exposed
 - In a solid substance only particles on the surface can come into contact with surrounding reactant
 - Powdered = more surface area = rate increases

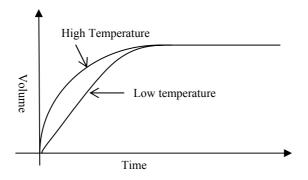


• Concentration

- More concentrated = increase in rate
- As the reactants get used up their concentration decreases (approaching zero >>> graph flatters out...)



- Temperature
 - **Increase** in temperature = **increase** in rate

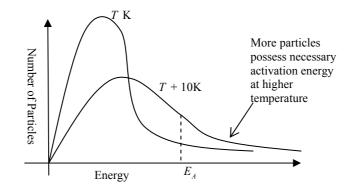


• Catalysis

- Catalysts **increase the rate** of chemical reaction *without themselves being chemically changed* at the end of the reaction
- Terms to remember:
 - 1. Catalysts **do not affect** all reactions.
 - 2. Autocatalysis: Reaction product is a catalyst.
 - 3. Promoter: Species increasing catalyst's power.
 - 4. Inhibitor: Species decreasing catalyst's power (Preservatives)
 - 5. Enzyme: Catalyst in living things (Enable a substrate that must fit into an active site)
 - 6. Surface catalyst: attracts reactants and keeps them close to surface for reaction.
 - 7. Homogenous Catalyst: Same state as reactants
 - 8. Heterogeneous Catalyst: Different physical state (compared to reactants). Work through adsorption.

2) Collision Theory:

- *Collision theory* assumes that **molecules must collide** with one another **in order to react** (i.e. rate is proportional to the number of collisions that occur in a given time period)
 - For a reaction between two particles to occur *two conditions must be met*:
 - 1. Steric Factor particles must approach each other in the right orientation
 - 2. Energy factor particles must have a certain minimum energy: enough to start breaking bonds
 - Factors explained in terms of Collision theory:
 - Nature of Reactants
 - Which molecule would give up electrons faster and easily
 - Surface area
 - More surface area = more collisions = rate increases
 - Concentration
 - The more concentrated the reactants the more collisions there will be per second per unit volume
 - 1/Time vs. Concentration *yields a straight line*
 - Temperature
 - As temperature increases the particles will move faster so there will be more collisions per second
 - However main reason => more particles possess the necessary activation energy (see definition later)resulting in more successful collisions
 - TEMPERATURE DOES NOT ALTER THE ACTIVATION ENERGY
 - Generally a 10°C increase in temperature will DOUBLE the rate of a non-instantaneous reaction
 - The distribution curve moves to the right at the higher temperature (more molecules with higher kinetic energy)

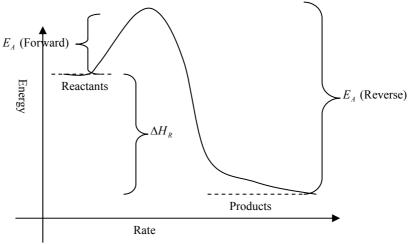


- Light
 - Is another form of energy that will speed up chemical reactions

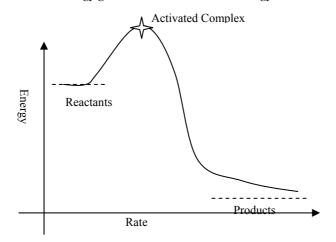
3) Energy in Chemical Kinetics:

• Effect of temperature

- Higher temperature = greater E_K (kinetic energy) = faster molecules (mass of molecules does not change) = MORE COLLISIONS = collisions will have more energy
- Activation Energy
 - Postulates:
 - Most molecular collisions are ineffective
 - Only **high-energy** collisions are effective
 - At low temperature few collisions are effective
 - Higher temperatures will increase the number of effective collisions
 - Activation energy the minimum threshold energy needed for the reaction to happen
 - Only molecules that have at least the activation energy lead to effective collisions
 - Constant for a particular reaction (i.e. does not change during the course of the reaction)
 - LOW activation energy = **fast** and easy reaction
 - HIGH activation energy = **slow** and difficult reaction
 - Activation energy will be different for forward and reverse reaction
 - Kinetic energy diagram:



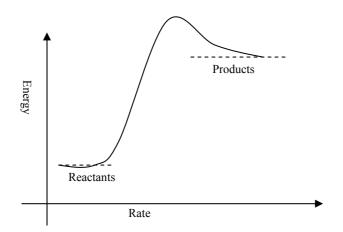
- Energy distribution of a reaction forms a 'bell curve' shaped graph, called the Maxwell Boltzmann Distribution of Energies
- Activated Complex the molecules with energy greater than the activation energy are most likely to lead to reaction



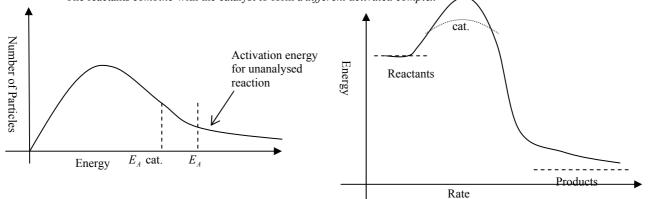
- Energy necessary to reach the activated complex is the activation energy
- Relation between *reverse and forwards* activation energy:

 E_A (reverse) - E_A (forward) = ΔH_B (enthalpy of reaction)

Endothermic reactions always have high activation energies:



- Effect of Catalysts Catalysis
 - Catalysts speed up reactions + do not appear as products of the reaction
 - Palladium and platinum are excellent catalysts and are widely used
 - Catalysts provide a lower energy pathway from reactants to products
 - The reactants combine with the catalyst to form a different activated complex



- The number of active collisions is **increased** because the **activation energy** E_A (catalyzed) for the catalyzed situation is **lower**

4) Reaction Mechanism:

- *Reaction Mechanism* the sequence of bond-breaking and bond-making steps that occurs during the reaction conversion of reactants to products
- Most reactions occur in a sequence of steps -each step involving only one or two particles = reaction mechanism
- *Elementary step* **each step** in a mechanism
- Uni-; Bi-; Tri-Molecular number of molecules involved (1,2,3)
- All the elementary steps must **add up** to give the balanced equation => overall equation = **sum** of elementary steps
- *Rate determining step* the **slowest step**, which determines the overall rate of the reaction
- Intermediate species (a compound) the one that **does not appear in the final product** (i.e. a species that are produced in one step and are consumed in another)
- COEFFICIENTS of the reactants in the rate determining step are equal to the exponents of the rate law (see definition below)
- The rate equation CANNOT be predicted from its overall stoichiometry
- In general, in the reaction $xA + yB \xrightarrow{Slow} zC$ the following is the RATE LAW:

Rate = $\mathbf{k} \cdot [\mathbf{A}]^{\mathbf{x}} \cdot [\mathbf{B}]^{\mathbf{y}} \cdot [\mathbf{C}]^{\mathbf{z}}$

• The rate constant (k) for a reaction relates the rate to the concentration of the reactants

• How to determine easily the order of the reaction for Initial Rate:

- Given a reaction $X + Y \xrightarrow{\text{Slow}} W$ and the following table:

| | Experiments | [X] | [| Y] | Rate of formation [W] | | |
|---|---|-----|-----|--------------|------------------------|--|--|
| | 1 | | | | | | |
| | 2 | | | | | | |
| - | Express rates with respec | | | | | | |
| | $\operatorname{Rate}_2 = \operatorname{k}[\operatorname{conc}_2]^m - 1$ | | and | $Rate_1 = 1$ | $Rate_1 = k[conc_1]^m$ | | |

- Divide the first equation by the second:

| Rate ₂ | $[\operatorname{conc}_2]^n$ |
|-------------------|-----------------------------|
| Rate. | [conc.]" |

- Substitute data from table.... And simplify to the following expression:

 $A = B^m$

- Solve for m... it is the exponent of the concentration of the expressed reactant... do same for the other reactant

5) Half-Life and First-Order Reactions:

- Reaction Half-life $(t_{1/2})$ time required for the concentration of a reactant to decrease to **one half** of its initial concentration
- First order reactions have a CONSTANT HALF-LIFE
- Half-life has numerous uses such as:
 - Determine the order of the reaction
 - Indicates the stability of a reactant (the longer the half-life the greater the stability of the reactants)
 - Can determine the **rate constant**:



- The shorter the half-life the larger the value of k thus the faster the reaction will occur. Less time required to reach the half-way point
- In summary
 - After one half-life = 50% remains = 0.01M = 50% of the reactant has been consumed
 - After two half-lives = 25% remains = 0.05M = 75% of the reactant has been consumed
- Question what fraction remaining after seconds? => Use:

$$\boxed{\ln\left(\frac{[A]_t}{[A]_0}\right) = -kt} \quad \text{(solve for } \frac{[A]_t}{[A]_0} \text{)}$$

 $=e^{\frac{-E_A}{RT}}$

6) Rate Equations and Temperature: Arrhenius Equation:

- Arrhenius Equation:
 - e base of all natural logs (2.718...)
 - E_A activation energy of the reaction (J mol⁻¹)
 - $R molar gas constant (8.3143J K^{-1} mol^{-1})$
 - T absolute temperature in degrees Kelvin (K)
- Taking natural logs of both sides of the equation:

$$\ln(k) = \ln(A) - \frac{E_A}{RT}$$
 \Leftrightarrow $y = b - mx$

• Graph of ln(k) against 1/T yields a straight line with:

Slope =
$$\frac{E_A}{R}$$

Also useful formula:

$$\ln \frac{k_{1}}{k_{2}} = \frac{E_{A}}{R} \left\{ \frac{1}{T_{2}} - \frac{1}{T_{1}} \right\}$$

- Reactions with *large values of* E_A have **small k** and therefore are slow
- The equation shows ---- as the **temperature increases**, the value of the **rate constant k also increases** indicating the reaction is **faster** as expected, because **more** molecules can collide

7) Kinetics of Catalysis:

- Catalyst substance that takes part in a chemical reaction and speeds it up, but itself undergoes no permanent chemical change
- Modify and speed up existing pathways or provide completely new pathways with a lower activation energy
- Catalysts work in **two** ways:
 - From $\left|_{k=e^{\frac{E_{A}}{RT}}}\right|$, if T is constant and E_{A} is lowered, then k would increase, meaning rate would increase
 - If A is altered then k increases = rate of reaction increases
- *Homogeneous catalysis* catalyst is present in the **same physical state** as the reactants
- The catalyst provides a new reaction path with a lower activation energy than the reaction without the catalyst
- Heterogeneous catalysis catalyst is present in a distinct phase (state) involve transition metals

- Most cases => catalytic action on the **surface of the solid catalyst**
- *Absorption* collection of one substance on the **surface** of another substance
- The catalyst provides an ENERGY STORE IT PROVIDES ENERGY TO SPLIT BONDS OF REACTANTS ON ITS SURFACE
- Increase in surface area of the catalyst should increase the rate of the reaction (i.e. catalysts are more effective when spread over large surfaces)
- *Enzymes* are **catalysts!** (substance which an enzyme enables to react is called the substrate)
- *Auto-catalysis* one of the **products** of the reaction acts **as a catalyst for the reaction**
- Inhibitor increases the activation energy of a reaction, thus reducing its rate (preservatives = slow down the decay of food)
- Types of preservatives:
 - Antimicrobials (prevents bacteria, molds, fungi and yeasts)
 - Antioxidants (prevents changes in color or flavor because of oxidation)
- Catalytic Converters converts pollutants in vehicle exhaust gases into harmless products (converter = transition metal)



