



International Baccalaureate[®] Baccalauréat International Bachillerato Internacional

BIOLOGY HIGHER LEVEL PAPER 1

Wednesday 6 May 2009 (afternoon)

1 hour


INSTRUCTIONS TO CANDIDATES

- Do not open this examination paper until instructed to do so.
- Answer all the questions.
- For each question, choose the answer you consider to be the best and indicate your choice on the answer sheet provided.



- 1. The *t*-test is used to test the statistical significance of a difference. What is that difference?
 - A. Between observed and expected results
 - B. Between the means of two samples
 - C. Between the standard deviation of two samples
 - D. Between the size of two samples
- 2. By what process do most bacteria divide?
 - A. Mitosis
 - B. Meiosis
 - C. Conjugation
 - D. Binary fission

Questions 3 and 4 refer to the following micrograph of an E.coli bacterium undergoing reproduction.



[Source: www.bio.mtu.edu/campbell/prokaryo.htm]

- 3. The scale bar represents $0.5 \,\mu$ m. How long are both cells in total?
 - A. 5.0×10^{-6} m
 - B. 5.0×10^{-9} m
 - C. $2.5 \times 10^{-6} \text{ m}$
 - D. $2.5 \times 10^{-9} m$

- 4. In the diagram what does label X identify?
 - A. Nucleoid region
 - B. Chromatin
 - C. Histones
 - D. Endoplasmic reticulum
- 5. What is a difference between a cell in the G_1 phase and a cell in the G_2 phase of the cell cycle?
 - A. A cell in the G_2 phase would be smaller than a cell in the G_1 phase.
 - B. A cell in the G_2 phase would have more mitochondria than a cell in the G_1 phase.
 - C. A cell in the G_1 phase would have more DNA in its chromosomes than a cell in the G_2 phase.
 - D. DNA replication occurs in the G_1 phase but not in the G_2 phase.
- 6. Which of the following is **true** about a polar amino acid and cellulose?
 - A. Both are polysaccharides.
 - B. Both contain nitrogen.
 - C. Both are hydrophobic.
 - D. Both contain hydrogen atoms.

– 3 –

- Rate of photosynthesis 400 500 600 700 violet blue green yellow orange red Wavelength / nm
- 7. What conclusion can be drawn from examining the action spectrum for a green plant shown below?

- A. Yellow light is the most effective at promoting photosynthesis.
- B. Every colour of light is equally effective at promoting photosynthesis.
- C. Light of wavelength 550 nm is least effective at promoting photosynthesis.
- D. Light in the green range is the most effective at promoting photosynthesis.
- 8. Where in the cell does the Calvin cycle take place?
 - A. Stroma of chloroplast
 - B. Mitochondrial matrix
 - C. Cytoplasm
 - D. Inside thylakoid
- **9.** Blood is a water-based transport medium. Which property of water makes it a good transport medium?
 - A. High specific heat
 - B. Transparency
 - C. Versatility as a solvent
 - D. It has its greatest density at $4^{\circ}C$

10. If 15% of a sample of DNA is thymine, what percentage of the DNA is guanine?

- A. 15%
- B. 30%
- C. 35%
- D. It cannot be determined from the information given.
- **11.** On which molecule is a codon found?
 - A. Polypeptide
 - B. mRNA
 - C. tRNA
 - D. rRNA

12. What do all human males inherit from their mother?

- I. An X chromosome
- II. A Y chromosome
- III. Mitochondrial DNA
- A. I and II only
- B. II only
- C. I and III only
- D. I, II and III
- **13.** Which structure releases glucagon?
 - A. α cells of the pancreas
 - B. β cells of the pancreas
 - C. Liver cells
 - D. Hypothalamus

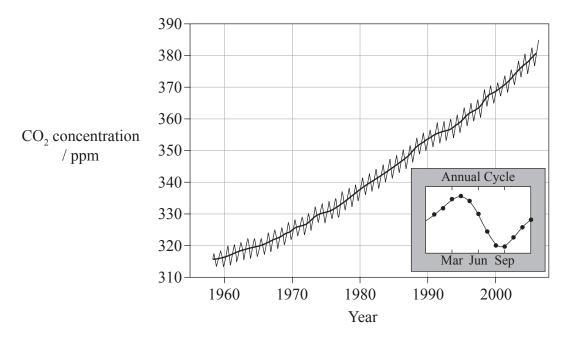
- 14. Which muscle action is associated with an increase in the volume of the thoracic cavity during inspiration?
 - A. The diaphragm contracts.
 - B. The external intercostal muscles relax.
 - C. The internal intercostal muscles contract.
 - D. The abdominal muscles contract.
- 15. When a pathogen is ingested by a phagocyte, which event occurs first?
 - A. T-cell activation
 - B. Memory cell proliferation
 - C. Antigen presentation by the phagocyte
 - D. B-cell activation

16. Which of the following describes arteries?

-7-

- A. They have thick muscular walls.
- B. They usually contain valves.
- C. They carry blood towards the heart.
- D. They carry blood from the lungs.
- 17. What is the main function of the large intestine?
 - A. Absorption of water
 - B. Digestion of fats and proteins
 - C. Absorption of nutrients
 - D. Recycling of digestive enzymes
- **18.** To which group do sponges belong?
 - A. Cnidaria
 - B. Filicinophyta
 - C. Porifera
 - D. Mollusca

The following graph refers to questions 19 and 20. It shows variation in the concentration of CO_2 in the atmosphere as measured at Mauna Loa in Hawai'i. The small inset graph shows the variations in CO_2 during a one year period.



[Source: adapted from Dr P Tans, NOAA Earth System Research Laboratory]

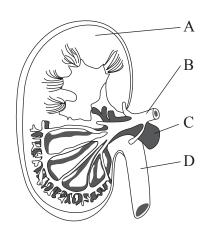
- **19.** What is the main cause of the increase in CO_2 levels from 1960 to 2000?
 - A. Burning fossil fuels
 - B. Destruction of the ozone layer
 - C. Increases in ultraviolet light penetrating the Earth's atmosphere
 - D. Reforestation
- **20.** Why does the amount of CO_2 fall between April and August?
 - A. Seasonal increase in the rate of photosynthesis in the northern hemisphere forests
 - B. Seasonal decrease in the rate of photosynthesis in the northern hemisphere forests
 - C. Seasonal decrease in the rate of fossil fuel consumption
 - D. Seasonal increase in the amount of CO_2 dissolved in the oceans

21. The scarlet cup fungus (*Sarcoscypha coccinea*) obtains its nutrition from decaying wood by releasing digestive enzymes into the wood and absorbing the digested products.

Which of the following terms describe(s) the fungus?

- I. Autotroph
- II. Heterotroph
- III. Saprotroph
- A. III only
- B. II and III only
- C. I and III only
- D. I, II and III
- 22. What could be achieved by DNA profiling using gel electrophoresis?
 - A. The chromosome number of an organism could be counted.
 - B. It could be shown that human tissue found at the site of a crime did not come from a person suspected of having committed the crime.
 - C. A karyotype could be produced.
 - D. Extinct species of living organisms could be brought back to life.
- 23. Which of the following conclusions did Mendel make from his experiments?
 - A. Dominant genes are more frequent than recessive genes.
 - B. Genes are composed of DNA.
 - C. Genes for two different characteristics are inherited separately.
 - D. Segregation occurs through meiosis.

24. In the following diagram of the kidney, which structure contains urine?

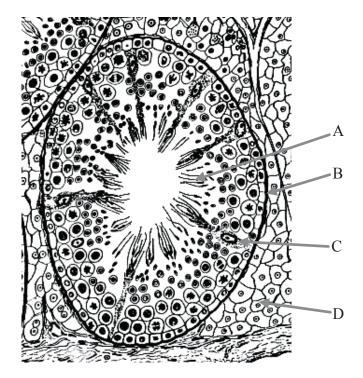


- **25.** Which structure is acted upon by ADH (vasopressin)?
 - A. Proximal convoluted tubule
 - B. Bowman's capsule
 - C. Loop of Henle
 - D. Collecting duct

26. What is the distinction between highly repetitive DNA sequences and single-copy genes?

- A. The highly repetitive sequences have greater amounts of guanine.
- B. The highly repetitive sequences have greater amounts of cytosine.
- C. The highly repetitive sequences are not transcribed.
- D. The highly repetitive sequences are not replicated.

- 11 -
- 27. Which of the cells labelled in the diagram below provides nourishment for developing sperm cells?



[Source: Freeman & Bracegirdle, An Atlas of Histology, (Heinemann: 1976) p. 91, Copyright holder unknown.]

- **28.** What is the advantage of CAM (crassulacean acid metabolism) and other adaptations of xerophytes in plants?
 - A. It helps the plant to survive high humidity.
 - B. It helps the plant prevent water loss.
 - C. It helps the plant survive low light intensities.
 - D. It helps the plant survive when there are low nutrients in soil.
- **29.** Which plant hormone is responsible for the closing of the stomata?
 - A. Gibberellic acid
 - B. Abscisic acid
 - C. Phytochromes
 - D. Ethylene

Questions 30 and 31 refer to the following information.

In fruit flies (*Drosophila melanogaster*) grey body is dominant to black body and normal wings are dominant to vestigial wings.

- 12 -

- **30.** If a heterozygous grey fruit fly is mated with a black-bodied fruit fly, what proportion of the offspring would be black?
 - A. 0%
 - B. 25%
 - C. 50%
 - D. 100%
- **31.** Male flies, heterozygous for both grey body and normal wings, were mated with black-bodied, vestigial-winged females. 2000 offspring were counted. The resulting percentage of each type of offspring is shown in the table below.

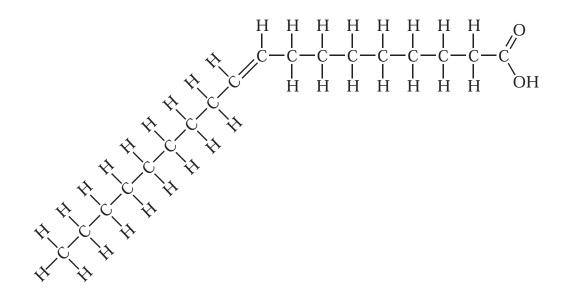
Resulting offspring	Frequency
Grey body, normal wings	40%
Black body, vestigial wings	40%
Grey body, vestigial wings	10%
Black body, normal wings	10%

What conclusion can be drawn from the information given above?

- A. The genes assort independently.
- B. A mistake has been made.
- C. The genes are linked.
- D. The genes are on separate chromosomes.

- **32.** What structure within muscle tissue is surround by membrane and has multiple nuclei?
 - A. Muscle bundle
 - B. Muscle fibre
 - C. Myofibril
 - D. Sarcomere
- **33.** Which of the following are features of the dicotyledonous plants?
 - I. Parallel leaf veins
 - II. Flower parts in groups of three
 - III. Two seed-leaves (cotyledons)
 - A. III only
 - B. II and III only
 - C. I and II only
 - D. I, II and III
- **34.** Which of the following statements is **true** about enzymes?
 - A. They are used up in the reactions they catalyse.
 - B. Allosteric inhibitors bind to the active site.
 - C. They lower the energy of activation for a reaction.
 - D. They supply the energy of activation for a reaction.

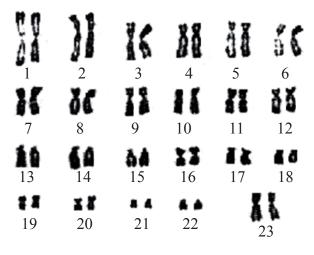
- 35. Which of the following is **not** a function performed by a membrane protein?
 - A. Hormone binding sites
 - B. Cell adhesion
 - C. Enzyme synthesis
 - D. Pumps for active transport
- **36.** Which chemical is shown in the diagram below?



- A. Monosaccharide
- B. Triglyceride
- C. Fatty acid
- D. Amino acid
- 37. Which of the following chemicals is a component of eukaryotic chromosomes?
 - A. Protein
 - B. Triglyceride
 - C. Fatty acid
 - D. RNA

- 15 -

Questions 38 and 39 refer to the following karyotype.



[Source: www.ds-health.com/trisomy.htm]

- **38.** What procedure(s) could have been involved in the creation of the karyotype?
 - I. Chorionic villus sampling
 - II. DNA profiling
 - III. Amniocentesis
 - A. I only
 - B. II only
 - C. I and III only
 - D. I, II and III
- **39.** What can be concluded from the karyotype provided?
 - A. There was non-disjunction during meiosis in the mother.
 - B. There was non-disjunction during meiosis in the father.
 - C. The fetus is male.
 - D. The fetus is female.

- 40. Which of the following is an inherited disease that is due to a base substitution mutation in a gene?
 - A. Trisomy 21
 - B. Sickle cell anemia
 - C. AIDS
 - D. Type II diabetes