

guide to controlled assessment

Version 3 April 2011



GCSE

Home Economics: Child Development

J441 – Full Course

This guide is designed to accompany the specification for teaching from September 2009. This guide contains the following support:

Summary of Controlled Assessment Units

Teacher's guidance on how to plan Controlled Assessment

Teacher guidance on task marking
Guidance on downloading tasks
Frequently asked questions

OCR GCSE
HOME ECONOMICS:
CHILD
DEVELOPMENT

Contents

1	Intr	oduction	3		
	1.1	What Is Controlled Assessment?	3		
	1.2	What does 'control' actually mean?	3		
	1.3	What is the purpose of this Guide?	4		
2	Sur	nmary of the Controlled Assessment units	5		
	Unit	B011: Child Development Short Tasks	5		
	Unit	B012: Child Study Task	5		
3	Teacher guidance on how to plan Controlled Assessment				
	3.1	Controlled Assessment delivery flow chart	6		
	3.2	Guidance on the release of Controlled Assessment tasks to candidates	7		
	3.3	Guidance on research/data collection	8		
	3.4	Guidance on the production of the outcome	9		
4	Cor	trolled Assessment candidate guidelines	12		
	4.1	Task setting	12		
	4.2	Task taking	12		
5	Teacher guidance on task marking				
	5.1	Generic guidance on how to mark Controlled Assessment tasks	15		
	5.2	Unpacking assessment objectives in Controlled Assessment tasks	16		
	5.3	Interpretation of the Controlled Assessment marking criteria	17		
	5.4	Authentication of Controlled Assessment outcomes	18		
	5.5	Internal Standardisation of Controlled Assessment	18		
	5.6	Moderation of Controlled Assessment	19		
	5.7	Minimum requirements for Controlled Assessment	19		
	5.8	Submission date for Controlled Assessment	19		
6	FAC	Qs	20		
7	Gui	dance on downloading Controlled Assessment task from Interchange	25		
	Before you start				
	Step 1 – Log into Interchange				
	Step 2 – Navigate to Controlled Assessment materials area				
	Step 3 – Search for materials				
	Step 4 – Open materials				
		5 – Troubleshooting	30		
8	Gui	dance for the production of electronic Controlled Assessment	33		

1 Introduction

1.1 What Is Controlled Assessment?

Controlled Assessment is a new form of internal assessment. Following a coursework review by QCA, Controlled Assessment has been introduced as part of nearly all new GCSEs, to replace coursework.

High, medium or limited control levels are set for each of the Controlled Assessment processes: task setting, task taking and task marking. For each stage, the level of control will ensure reliability and authenticity, and make assessments more manageable for teachers and candidates.

Weighting of Controlled Assessments is defined by QCA subject criteria and, depending on the subject, will be 25% or 60% of the total assessment.

1.2 What does 'control' actually mean?

QCA has produced a *Glossary of terms for Controlled Assessment regulations*. The levels of controls are defined as follows:

- Formal supervision (High level of control) the candidate must be in direct sight of the supervisor at all times. Use of resources and interaction with other candidates is tightly prescribed.
- Informal supervision (Medium level of control) questions/tasks are outlined, the use of resources is not tightly prescribed and assessable outcomes may be informed by group work. Supervision is confined to (i) ensuring that the contributions of individual candidates are recorded accurately, and (ii) ensuring that plagiarism does not take place. The supervisor may provide limited guidance to candidates.
- Limited supervision (Limited level of control) requirements are clearly specified, but some
 work may be completed without direct supervision and will not contribute directly to
 assessable outcomes.

1.3 What is the purpose of this Guide?

This Guide provides detailed information for teachers about how to manage Controlled Assessment: some of the information applies to all GCSE subjects and some information provides subject specific guidance. It is important to make the point that this Guide plays a secondary role to the Specification itself. The Specification is the document on which assessment is based and specifies what content and skills need to be covered in delivering the course. At all times, therefore, this teacher support should be read in conjunction with the Specification. If clarification on a particular point is sought then that clarification should be found in the Specification itself.

Teaching of this qualification will vary greatly from school to school and from teacher to teacher. With that in mind, this Guide is offered as guidance but may be subject to modifications by the individual teacher.

2 Summary of the Controlled Assessment units

Unit B011: Child Development Short Tasks

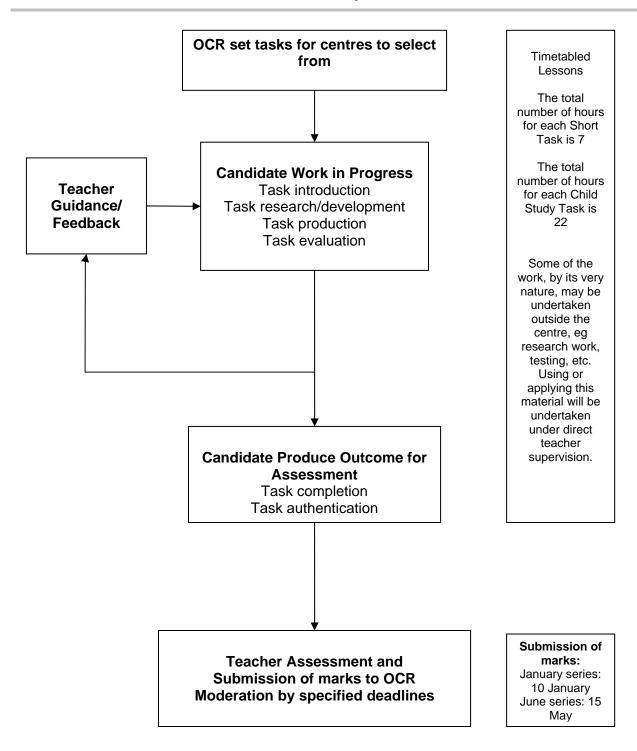
For unit B011, candidates submit **three** tasks for assessment from a number of tasks offered by OCR. **One** must be selected from the list of **investigative tasks** and **two** from the list of **practical tasks**, which will assess planning, carrying out, and evaluation. These tasks can be used with a minimum amount of adaptation or they can be adapted so that they allow the use of local resources available to the centre. Each Task has a 10% weighting (20 marks each).

Unit B012: Child Study Task

For unit B012, candidates choose a set OCR theme to complete a structured child study task. This task may be personalised to be more relevant to the child being studied and the centres' own environment, and targeted at the centres' particular cohorts of candidates and facilities available to them. The child study task will assess research, selecting and justifying ideas, planning observations, practical observations, applying and understanding observations and conclusions and evaluation. The Child Study Task has a 30% weighting (60 marks).

Teacher guidance on how to plan Controlled Assessment

3.1 Controlled Assessment delivery flow chart



3.2 Guidance on the release of Controlled Assessment tasks to candidates

3.2.1 Choice of Controlled Assessment task

OCR will assume a high level of control in relation to the setting of tasks for Unit B011 and B012. A number of Controlled Assessment tasks will be available from OCR for Unit B011. Unit B012 provides the opportunity for candidates to choose a set OCR theme and follow a structure to develop a task that best suits their own needs. These tasks have been designed to meet the full assessment requirements of the units.

For unit B011, candidates submit **three** tasks for assessment from a number of tasks offered by OCR. **One** must be selected from the list of **investigative tasks** and **two** from the list of **practical tasks**. These tasks can be used with a minimum amount of adaptation or they can be adapted so that they allow the use of local resources available to the centre.

For unit B012, candidates choose a set OCR theme to complete a structured task. This task may be personalised to be more relevant to the child being studied and the centres' own environment, and targeted at the centres' particular cohorts of candidates and facilities available to them.

Controlled Assessment tasks may be adapted by centres in ways which will not put at risk the opportunity for candidates to meet the Assessment Criteria, including the chance to gain marks at the highest level. For unit B011, this may allow for little to be adapted other than cosmetic details, for example the description on which a task is based. For unit B012, the medium in which the candidates are working will be a matter of choice but must be relevant to the child being observed.

The same OCR Controlled Assessment task must NOT be used as the practice material and then as the actual live assessment material. Centres should devise their own practice material using the OCR specimen Controlled Assessment task as guidance.

3.2.2 When and how to give Controlled Assessment tasks to candidates

Controlled Assessment tasks will be available from Interchange from 1 June to 15 May of the year prior to an assessment series, i.e. 1 June 2009 for assessment in June 2010 series.

The nature of a unitised qualification means that candidates may embark on a Controlled Assessment task either as a short focussed activity or as a longer on –going activity. Teachers may prefer to select appropriate task or themes based on knowledge of the facilities available at the centre. Other centres will give their candidates an open choice. What is essential is that the work of candidates is 'controlled' in such a way to preserve the integrity of the qualification while allowing candidates to work safely and independently.

3.3 Guidance on research/data collection

- (a) **Authenticity control:** Candidates will complete all work for assessment under informal teacher supervision. For GCSE in Home Economics (Child Development) it is acceptable for some aspects of research and data collection to be outside the direct supervision of the teacher but the teacher must be able to authenticate the work and insist on acknowledgement and referencing of any sources used.
- b) **Feedback control:** Feedback to candidates will be encouraged but tightly defined. Within GCSE in Home Economics (Child Development) OCR expects teachers to supervise and guide candidates who are undertaking work that is internally assessed. The degree of teacher guidance in candidates' work will vary according to the kinds of work being undertaken. It should be remembered, however, that candidates are required to reach their own judgements and conclusions. When supervising tasks, teachers are expected to:
- offer candidates advice about how best to approach such tasks
- review candidates' work, and provide advice at a general level. Teachers must not, however, provide detailed and specific advice on how the work may be improved to meet the assessment criteria
- exercise continuing supervision of work in order to monitor progress and to prevent plagiarism
- exercise continuing supervision of practical work to ensure essential compliance with Health and Safety requirements
- ensure that the work is completed in accordance with the specification requirements and can be assessed in accordance with the specified marking criteria and procedures.
- (c) **Time control:** The time limit available to candidates to complete the assessment task is as follows:

Unit B011 7 hours per task (1 hour planning, 4–5 hours for execution and 1 hour for evaluation)

Unit B012 22 hours for the task.

Controlled Assessed work should be completed within the time limit, and supervised and marked by the teacher. With all internally assessed work, the teacher must be satisfied that the work submitted for assessment is the candidate's own work and be able to authenticate it using the specified procedure.

- (d) **Collaboration control:** Candidates must complete and/or evidence all work individually. With reference to collaboration control, all assessment evidence will be provided by the individual candidate. Where group work is undertaken, it is vital to be able to identify the unique individual contribution made by each candidate.
- (e) **Resource control:** Access to resources will be limited to those appropriate to the task and as required by the unit. Candidates' access to resources is determined by the centre but use of the internet must be restricted to relevant information to the task and must be correctly referenced

within any work submitted. Candidates must produce their own work and not include complete downloaded documents from the internet.

Completing the tasks

It is recommended that evidence is produced in several sessions, each focusing on a specific task within the overall task or scenario. These may be interspersed with opportunities to learn sector knowledge and develop appropriate practical skills

Each candidate must produce individual and authentic evidence for each of the tasks. It is particularly important that candidates working in groups, where the unit allows this, should still produce individual evidence of their contribution to ongoing group work and any final realisation or outcome.

Centre staff may give support and guidance to candidates. This support and guidance should focus on checking that candidates understand what is expected of them. It is not acceptable for tutors to provide model answers or to work through answers in detail.

Candidates may use information from any relevant source to help them with producing evidence for the tasks unless there are any restrictions on any evidence or resources to be used; if this is the case, it will be clearly identified within the particular unit.

In general, candidates must be guided on the use of information from other sources to ensure that confidentiality and intellectual property rights are maintained at all times. It is essential that any material directly used from a source is appropriately and rigorously referenced.

3.4 Guidance on the production of the outcome

3.4.1 Controls for the production of the outcome

Teachers must keep live Controlled Assessment tasks secure and confidential at all times whilst in their possession. For example, candidates may collect the results of any research or investigations undertaken in a research folder which must be handed in to the teacher before the writing up sessions begin. In such circumstances, it is the responsibility of the teacher to keep the research folders secure between the writing up sessions and that candidates do not have access to these folders outside of the allotted sessions.

Candidates should be allowed sufficient time to complete all of the tasks. It is suggested that evidence is produced in several sessions, each focusing on a specific task within the overall task. These may be interspersed with opportunities to learn knowledge and develop appropriate practical skills

Each candidate must produce individual and authentic evidence for each of the tasks. It is particularly important that candidates working in groups, where the unit allows this, should still produce individual evidence of their contribution to ongoing group work and any final realisation or outcome.

Centre staff may give support and guidance to candidates. This support and guidance should focus on checking that candidates understand what is expected of them and that they work safely. Candidates will also need support and guidance when accessing materials provided by the centre.

Candidates may use information from any relevant source to help them with producing evidence for the tasks.

In general, candidates must be guided on the use of information from other sources to ensure that confidentiality and intellectual property rights are maintained at all times. It is essential that any material directly used from a source is appropriately and rigorously referenced. Where a dataset or case material is provided, it is acknowledged that candidates in their responses will refer to situations in the assessment material but as this is fictitious this does not break any rules of confidentiality or copyright.

3.4.2 Controlled Assessment task security

It is the responsibility of the centre to ensure that downloaded Controlled Assessment Tasks and candidates' scripts are stored securely. Any breach in security must be reported to OCR as soon a possible by submitting a written report (a blank report form is available on Interchange) from Head of Centre to OCR Quality and Standards Division detailing the circumstances, the candidates concerned and any action taken.

Candidates' scripts for all completed Controlled Assessment tasks must be stored securely and they should be available for moderation. It is suggested that they are destroyed after the last date for Enquiries about Results following the examination series in which entries for the units concerned are made.

Candidate absence at the time of assessment

If a candidate is absent from a centre when an assessment is carried out, the Controlled Assessment task may be set at an alternative time provided that the centre is satisfied that security has been maintained by keeping all materials secure.

Unexpected circumstances

If an unexpected problem (such as a fire alarm or other circumstances beyond the teachers' control) occurs while a Controlled Assessment task is taking place, the task may be resumed subsequently provided the teacher ensures that no candidate is likely to have been advantaged or disadvantaged by doing so.

3.4.3 Presentation of work

Candidates must observe certain procedures in the production of Controlled Assessments.

- tables, graphs and spreadsheets may be produced using appropriate ICT. These should be inserted into the report at the appropriate place.
- any copied material must be suitably acknowledged.
- quotations must be clearly marked and a reference provided wherever possible.

- work submitted for moderation or marking must be marked with the:
 - centre number
 - centre name
 - candidate number
 - candidate name
 - unit code and title
 - assignment title.

Work submitted on paper for moderation or marking must be secured by treasury tags.

Work submitted in digital format (CD or online) must be in a suitable file structure as detailed in Section 8 Guidance for the Production of Electronic Controlled Assessment.

4 Controlled Assessment candidate guidelines

4.1 Task setting

For this subject OCR will provide a list of tasks for you to select from. The task will be set, however you may be able to adapt the task or select your own. This should be done in consultation with your teacher.

4.2 Task taking

4.2.1 What can I do in relation to research, drafting and re-drafting?

Your teacher will discuss the briefs/tasks on offer and the proposed areas of enquiry and the resources available. An induction period into the research methods, sourcing and the use of equipment may also take place. Time constraints and a programme should be adopted and this will be explained by your teacher.

Your research and planning may involve interviews, fieldwork, visits, library research, internet research or questionnaires. You should keep a record of the sources you have consulted at this stage and this will form part of your portfolio. You should provide a plan of action to the teacher which can be discussed. You teacher will inform you what materials are appropriate and inappropriate.

Your draft piece will be discussed with your teacher and they may offer advice, answer any questions and give feedback. Throughout this process your teacher will supervise to ensure there is no plagiarism and will ensure all your work is within the Health and Safety requirements and that all candidates work is in accordance with the Controlled Assessment regulations. At no stage will model answers be provided. You should reach your own conclusions and make your own judgements and any teacher support will be recorded.

You may be given opportunity to edit, check redraft and reorganise your work. During this period your teacher may make general observations but will not give any specific advice.

4.2.2 How much teacher support can I expect?

During your work for Controlled Assessment you must produce work/evidence independently but your teacher will be able to give you some advice, support, guidance and feedback but the amount will vary depending upon the type of task you are doing.

You must make your own judgements and draw your own conclusions but your teacher will:

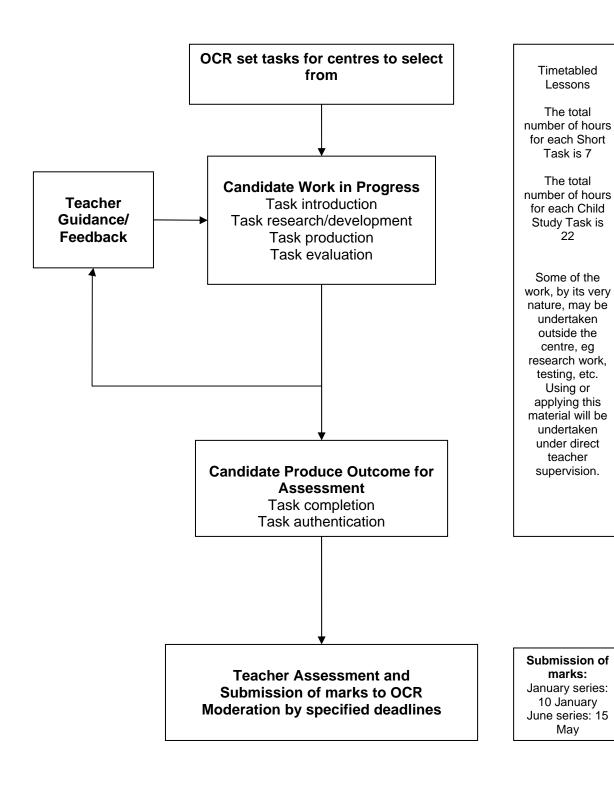
- offer advice about how best to approach a task
- offer guidance on the way you work in groups so that you all have an opportunity to tackle your tasks
- offer advice to help your research, possibly arranging visits to place of interest, if this is appropriate
- monitor your progress to make sure your work gets underway in a planned and timely manner
- ensure that your work meets the Specification requirements
- keep a log of the feedback they give you
- supervise any practical work you do to ensure you receive advice about health and safety.

The support given by your teacher will be to make sure you understand what it is you have to do. Your teacher will not be allowed to provide model responses for you or work through your responses or outcomes in detail.

4.2.3 What can I expect in the supervised sessions?

This period should include some form of evaluation either in the written form, in a teacher interview or a presentation to the group. For the last two your teacher may record these sessions. This is particularly essential in group work where the teacher will be attempting to ascertain your individual contribution within the group.

You should reference all sources used and any materials you have used in the whole piece whether in supervised or unsupervised sessions. Quotations should be clearly marked and referenced to ensure all intellectual property rights are maintained. It is unlikely that complete downloaded documents from the internet are suitable. Your teacher will sign an authentication form to complete the process. You may also be asked to sign the form.



5 Teacher guidance on task marking

5.1 Generic guidance on how to mark Controlled Assessment tasks

The starting point for marking the tasks is the marking criteria within each unit. These contain levels of criteria for the skills, knowledge and understanding that the candidate is required to demonstrate.

The assessment task(s) for each unit should be marked by the teacher according to the given marking criteria within the relevant unit using a 'best fit' approach. For each of the assessment objectives/criteria, one of the three descriptors provided in the marking criteria that most closely describes the quality of the work being marked should be selected.

Marking should be positive, rewarding achievement rather than penalising failure or omissions. The award of marks **must be** directly related to the marking criteria.

Teachers use their professional judgement in selecting the descriptor that best describes the work of the candidate.

To select the most appropriate mark within the descriptor, teachers should use the following guidance:

- where the candidate's work convincingly meets the statement, the highest mark should be awarded
- where the candidate's work *adequately* meets the statement, the most appropriate mark in the middle range should be awarded
- where the candidate's work *just* meets the statement, the lowest mark should be awarded.

Centres should use the full range of marks available to them; centres must award *full* marks in any band for work which fully meets that descriptor. This is work which is 'the best one could expect from candidates working at that level'. Where there are only two marks within a band, the choice will be between work which, in most respects, meets the statement and work which just meets the statement. For wider mark bands, the marks on either side of the middle mark(s) for 'adequately met' should be used where the standard is lower or higher than 'adequate' but **not** the highest or lowest mark in the band.

Only one mark per unit will be entered. The final mark for the candidate for each unit is out of a total of 60.

5.2 Unpacking assessment objectives in Controlled Assessment tasks

Candidates are expected to demonstrate the following in the context of the content described:

5.2.1 AO1 Recall, select and communicate

Recall, select and communicate their knowledge and understanding of a range of contexts

5.2.2 AO2 Apply skills, knowledge and understanding

Apply skills, knowledge and understanding in a variety of contexts and in planning and carrying out investigations and tasks

5.2.3 AO3 Analyse and evaluate information

Analyse and evaluate information, sources and evidence, make reasoned judgements and present conclusions

Unit B011 - Short Tasks

Assessment Objectives	Assessment Criteria			
	Planning	Carrying out	Evaluation	
A01				
Knowledge, understanding and skills of the specified unit content	✓			
A02				
Apply knowledge, understanding and skills in a variety of situations	✓	\checkmark		
A03				
Make informed decisions and critically evaluate	\checkmark		✓	

Unit B012 – Child Study Task

Assessment Objectives	Assessment Criteria			
	Research	Selecting and Planning Observations	Practical Observatio ns	Conclusion and Evaluation
A01 Knowledge, understanding and skills of the specified unit content	✓	✓	✓	
Apply knowledge, understanding and skills in a variety of situations		✓	✓	✓
A03 Make informed decisions and critically evaluate		✓	✓	✓

5.3 Interpretation of the Controlled Assessment marking criteria

Unit B011 - Short Tasks

Research skills will not be assessed and cannot be credited in the Short Tasks.

Sufficient work should be planned to ensure that candidates are able to **demonstrate a range of skills** (to include an appropriate outcome, this may include a practical activity or investigation) in each Short Task.

It is essential to annotate the work fully to support marks awarded.

Unit B012 – Child Study Task

Guidance on Using the Marking Grids

The marking grids are divided into three bands or levels of ability. Each level also reflects the amount of teacher support that has been given.

When marking the work of a candidate the teacher should decide which level the candidate's response best fits.

Where there is a range of marks within a band or level the teacher should award an appropriate mark within that range.

Annotating the Work

Teachers should annotate the candidates work clearly both within the text to show where marks for the different assessment criteria are being awarded and on the front mark sheets.

5.4 Authentication of Controlled Assessment outcomes

Teachers/course tutors must be confident that the work they mark is the candidate's own. This does not mean that a candidate must be supervised throughout the completion of all work but the teacher/course tutor must exercise sufficient supervision, or introduce sufficient checks, to be in a position to judge the authenticity of the candidate's work.

Wherever possible, the teacher/course tutor should discuss work-in-progress with candidates. This will not only ensure that work is underway in a planned and timely manner but will also provide opportunities for assessors to check authenticity of the work and provide general feedback.

Candidates must not plagiarise. Plagiarism is the submission of another's work as one's own and/or failure to acknowledge the source correctly. Plagiarism is considered to be malpractice and could lead to the candidate being disqualified. Plagiarism sometimes occurs innocently when candidates are unaware of the need to reference or acknowledge their sources. It is therefore important that centres ensure that candidates understand that the work they submit must be their own and that they understand the meaning of plagiarism, copying and collusion and what penalties may be applied. Candidates may refer to research, quotations or evidence but they must list their sources. The rewards from acknowledging sources, and the credit they will gain from doing so, should be emphasised to candidates as well as the potential risks of failing to acknowledge such material.

Please note: Centres must confirm to OCR that the evidence produced by candidates is authentic. It is a requirement of the QCA Common Criteria for all Qualifications that proof of authentication is received by OCR.

5.5 Internal Standardisation of Controlled Assessment

It is important that all internal assessors, working in the same subject area, work to common standards. Centres must ensure that the internal standardisation of marks across assessors and teaching groups takes place using an appropriate procedure.

This can be done in a number of ways. In the first year, reference material and OCR training meetings will provide a basis for centres' own standardisation. In subsequent years, this, or centres' own archive material, may be used. Centres are advised to hold preliminary meetings of staff involved to compare standards through cross-marking a small sample of work. After most marking has been completed, a further meeting at which work is exchanged and discussed will enable final adjustments to be made.

5.6 Moderation of Controlled Assessment

All work for units B011 and B012 is marked by the teacher and internally standardised by the centre. Marks are then submitted to OCR, after which, moderation takes place in accordance with OCR procedures: refer to the OCR website for submission dates of the marks to OCR. The purpose of moderation is to ensure that the standard of the award of marks for work is the same for each centre and that each teacher has applied the standards appropriately across the range of candidates within the centre.

The sample of work which is presented to the Moderator for moderation must show how the marks have been awarded in relation to the marking criteria.

Each candidate's work should have a cover sheet attached to it with a summary of the marks awarded for each task. If the work is to be submitted in digital format, this cover sheet should also be submitted electronically within each candidate's files.

5.7 Minimum requirements for Controlled Assessment

There should be clear evidence that work has been attempted and some work produced.

If a candidate submits no work for an internally assessed component, then the candidate should be indicated as being absent from that component on the mark sheets submitted to OCR. If a candidate completes any work at all for an internally assessed component, then the work should be assessed according to the internal assessment objectives and marking instructions and the appropriate mark awarded, which may be zero.

5.8 Submission date for Controlled Assessment

Candidates marks must be despatched to the Moderator and to OCR. Please refer to the OCR website for details of submission dates relevant to the current series of examinations.

6 FAQs

What are the dates in which the Controlled Assessments can be taken?

Controlled Assessment is a form of internal assessment and as such there isn't a specified date in which Controlled Assessment has to be taken.

It is up to the centre to decide when Controlled Assessment will be taken: guidance on this can be found in Section 5: Controlled Assessment of all revised GCSE Specifications (first teaching in September 2009).

When can teachers and candidates access the material?

Controlled Assessment tasks will be available from Interchange on 1 June of the year prior to an assessment series, i.e. 1 June 2009 for assessment in June 2010 series.

Tasks will be reviewed every two years and it is the responsibility of centres to make sure that candidates are submitting the correct task. Tasks will be taken off Interchange on 15 May every two years.

Can any preparation work be done out of the classroom?

Yes. Controls are set at the level of tasks setting, task taking and task marking. Preparation work comes into the task taking level, under Research and Data Collection, which have a limited level of control i.e. work can be carried out without direct supervision. More guidance on this can be found can be found in Section 5: Controlled Assessment of all revised GCSE Specifications (first teaching in September 2009).

Is there a minimum or maximum time that can be spent on the assessments?

Suggested time limits vary per subject: there are suggested time limits given in Section 5: Controlled Assessment of all revised GCSE Specifications (first teaching in September 2009).

Where can the Controlled materials be accessed and by whom?

Controlled Assessment tasks and other documents are accessed via Interchange.

Centre access to the Interchange Controlled Assessment area will be available to the registered Centre User (normally the Examinations Officer). However, the Centre User can set access permissions to others within their centre, eg HODs, subject leaders or subject teachers.

How long is each assessment valid for i.e. can we use last year's assessment this year?

Tasks will be reviewed every two years and it is the responsibility of centres to make sure that candidates are submitting the correct task. Tasks will be taken off Interchange on 15 May every two years.

Where can the Mark Schemes be accessed?

Mark Schemes are included in the specifications and can also be accessed from the OCR website: Mark Schemes are attached at the end of each Sample Assessment Material.

Do we have to take the Controlled Assessment under exam conditions/teacher supervision?

Yes, but only for task taking, i.e. the last part of Controlled Assessment when candidates are producing their final piece of work – note that this can be over more than one supervised session. More guidance on this can be found in Section 5: Controlled Assessment of all revised GCSE Specifications (first teaching in September 2009).

Are the Controlled Assessments the same as written examinations, can we resit?

Yes, candidates can resit controlled assessed units but as with any other unit, candidates can only resit once. Also, the 40% terminal rule means that 40% of the assessment has to be taken in the examination series in which the qualification has to be awarded.

Centres have the responsibility to ensure that the correct tasks are used for a Controlled Assessment resit.

Are materials sent based on estimated entries or can we download them from Interchange?

Tasks will only be available as downloads from Interchange: they will not be sent in hard copy to centres.

Do we mark them or do OCR?

Controlled Assessment tasks for ALL subjects are internally marked by centres and externally moderated by OCR.

When do we start and finish the Controlled Assessment?

Controlled Assessment is a form of internal assessment and as such there isn't a specified date in which Controlled Assessment has to be taken. Tasks are available from Interchange from 1 June of the year prior to an assessment series.

It is up to the centre to decide when Controlled Assessment will be taken: guidance on this can be found in Section 5: Controlled Assessment of all revised GCSE Specifications (first teaching in September 2009).

Can I devise my own Tasks?

No. OCR has chosen a high level of control for task setting giving centres much more freedom to decide for themselves how candidates approach their work and centres manage facilities.

21

n -	La a : . a	4	D	4	Tasks?
וחו	I navo	TO HEA	Board	CAT	I acke/

YES

Can I adapt Board set Tasks slightly to suit my own school?

YES

Can I make up my own tasks?

NO

What are the recommended time allocations?

1 hour planning, 4 to 5 hours execution, 1 hour evaluation

Total 7 hours

How does an investigation task differ from the other tasks?

It assesses investigative skills such as comparison and experimental skills.

How do the short tasks differ from the resource tasks in the old specification?

- They are board set
- Candidates must submit 3 of them to the exam board
- Candidates must do one task that is an investigation

Does Controlled Assessment mean under exam conditions?

NO, they are still an integral part of the learning experience.

Can a candidate submit two tasks that demonstrate similar areas of the specification?

NO, a range of different skills must be demonstrated throughout the tasks that are submitted.

For example investigative, practical, item.

Do Practical Items have to be sent for moderation?

No, but it is still necessary to record outcomes in the form of photographs and written comments.

Do I have to use Board set Themes?

YES

How many Board set Themes will there be each year?

6

What are the recommended time allocations?

22 Hours

What age does the Child Study have to cover?

The child being observed must be between 0 to 5 years of age.

Do candidates have to write their own task title from a chosen theme?

YES, although teachers can give candidates a task title but this must be reflected in the marking of the work.

Do candidates have to undertake all of the Child Study in school?

NO, the research can be done outside of lesson time. It is advisable that selecting and planning is carried out in school. However, observations due to their very content can be undertaken out of school and then assessed by the teacher.

Does the work have to word processed?

NO

Do candidates have to provide photographs of their practical observations?

It is a desirable method of recording evidence or work although not essential.

How many practical observations are expected for the Child Study?

Candidates should carry out at least five practical observations but it is dependent on the focus of development and age of child being studied. In most studies six practical observations would be more acceptable.

Can I include photographs of the child?

No, these are not required unless relevant to the area of development being studied and then full faces should not be taken for child protection purposes.

Can I award full marks for an evaluation?

Only if the candidate has demonstrated very good communication skills in addition to their high standard evaluative skills – see Child Study marking criteria.

7 Guidance on downloading Controlled Assessment task from Interchange

Before you start

Controlled Assessment materials will be available to download from OCR Interchange from June 2009.

In order to use Interchange for the first time, you just need to register your centre by returning the Interchange Agreement. This can be downloaded from the OCR website at http://www.ocr.org.uk/interchange

If your centre already has an Interchange user account, you will need to be assigned the 'Tutor / teacher' Interchange role to access Controlled Assessment materials. Your Interchange Centre Administrator can assign this for you.

Step 1 – Log into Interchange

Click on the following link https://interchange.ocr.org.uk

Enter your log in details



New User

To sign up please complete and return the OCR Interchange Agreement (118kb) to receive your login details.

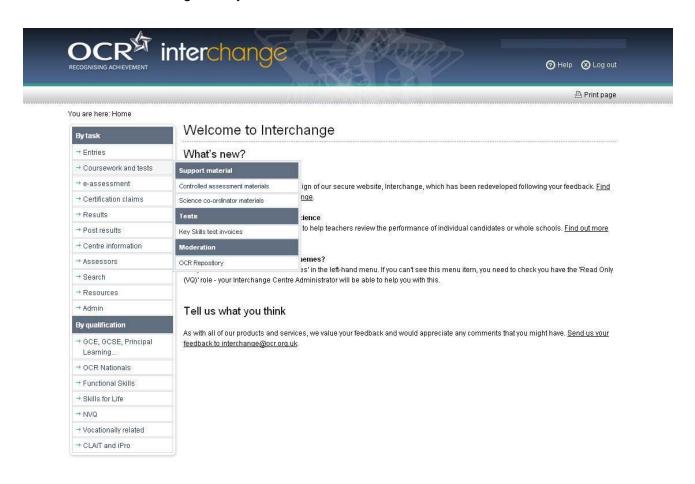
Sign Up

Step 2 - Navigate to Controlled Assessment materials area

Click on 'Coursework and tests'

Click on 'Controlled Assessment materials'

** If you are unable to see either of these menu items then it is likely that you do not have the 'Tutor / teacher' role assigned to you.



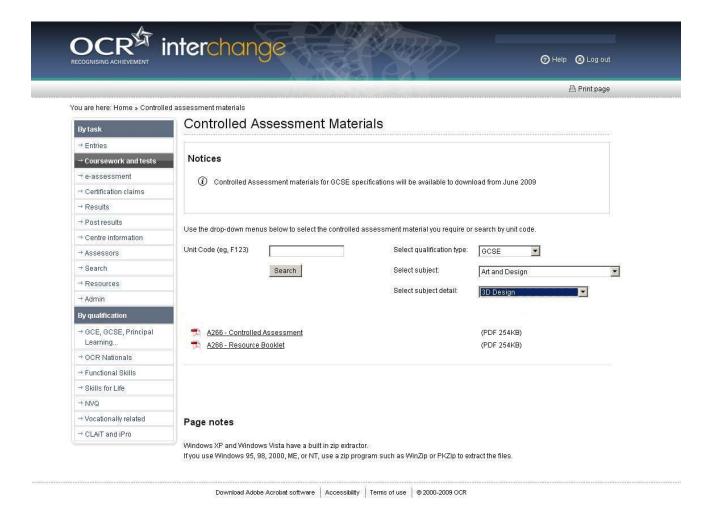
Guide to Controlled Assessment in GCSE Home Economics (Child Development)

Step 3 – Search for materials

You can search for materials by unit code. Enter the unit code and click on the 'search' button.

Or, you can search for materials by subject information by selecting from the 'drop down' options.

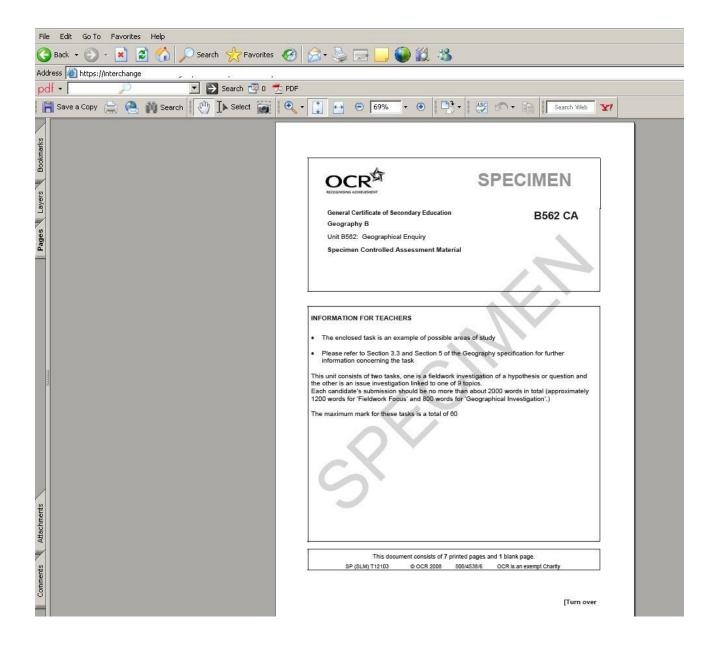
All available documents will be displayed below the search.



Step 4 – Open materials

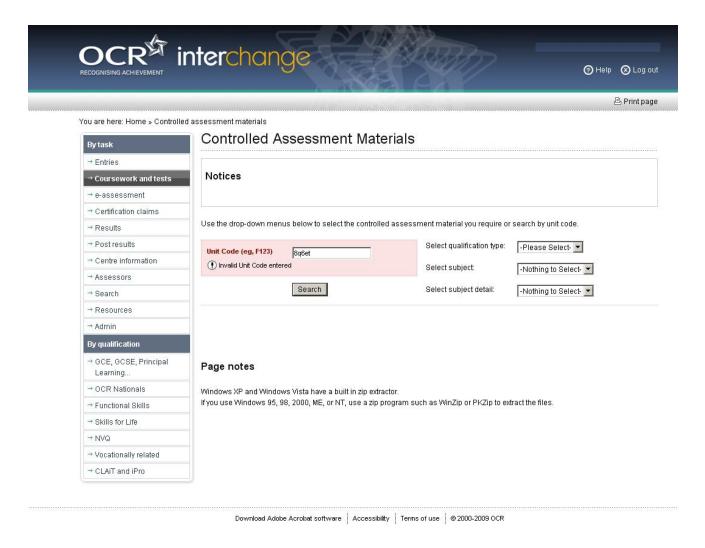
Click on the document link, the document will open in your browser

Click on 'Save As' to save to a location of your choice.

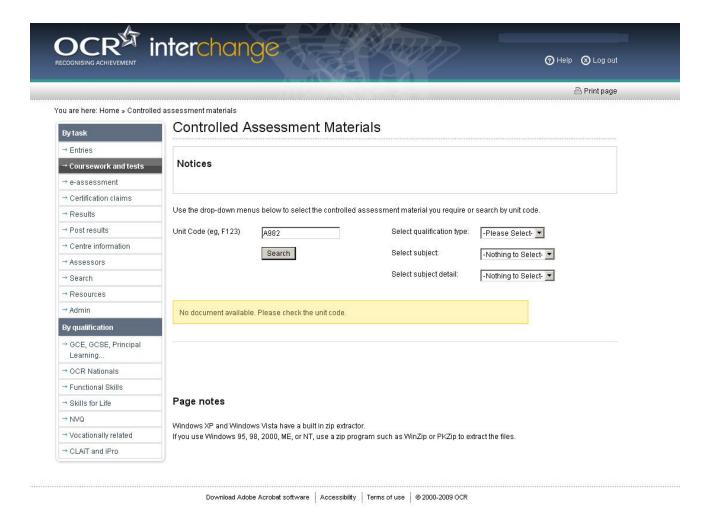


Step 5 - Troubleshooting

If you search for an invalid unit code, the following error message will be displayed.

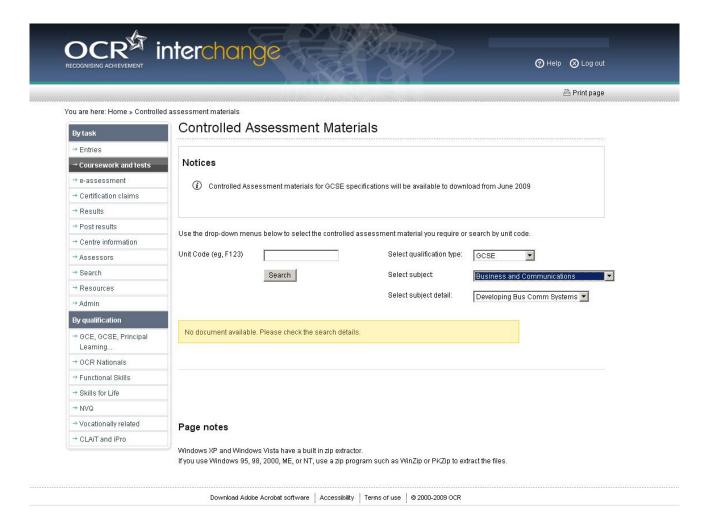


If you search for a valid unit code but there is no document currently available, the following message will be displayed.



© OCR 2009
Guide to Controlled Assessment in GCSE Home Economics (Child Development)

If you search via the 'drop down' menus but there is no document currently available, the following message will be displayed.



8 Guidance for the production of electronic Controlled Assessment

The Controlled Assessment in Unit B011 comprises three elements. For each candidate, the three elements together form a Controlled Assessment portfolio, stored electronically. The Controlled Assessment in Unit B012 comprises one task. Evidence for each unit must be stored separately.

Structure for evidence

A Controlled Assessment portfolio is a collection of folders and files containing the candidate's evidence. Folders should be organised in a structured way so that the evidence can be accessed easily by a teacher or moderator. This structure is commonly known as a folder tree. It would be helpful if the location of particular evidence is made clear by naming each file and folder appropriately and by use of an index, called 'Home Page'.

There should be a top-level folder detailing the candidate's centre number, candidate number, surname and forename, together with the Unit code (B011 or B012), so that the portfolio is clearly identified as the work of one candidate.

Each candidate's Controlled Assessment portfolio should be stored in a secure area on the centre network. Prior to submitting the Controlled Assessment portfolio to OCR, the centre should add a folder to the folder tree containing Controlled Assessment and summary forms.

Data formats for evidence

In order to minimise software and hardware compatibility issues, it will be necessary to save candidates' work using an appropriate file format.

Candidates must use formats appropriate to the evidence that they are providing and appropriate to viewing for assessment and moderation. Open file formats or proprietary formats for which a downloadable reader or player is available are acceptable. Where this is not available, the file format is not acceptable.

Electronic Controlled Assessment is designed to give candidates an opportunity to demonstrate what they know, understand and can do using current technology. Candidates do not gain marks for using more sophisticated formats or for using a range of formats. A candidate who chooses to use only digital photographs (as required by the specification) and word documents will not be disadvantaged by that choice.

Evidence submitted is likely to be in the form of word-processed documents, PowerPoint presentations, digital photos and digital video.

To ensure compatibility, all files submitted must be in the formats listed below. Where new formats become available that might be acceptable, OCR will provide further guidance. OCR advises against changing the file format that the document was originally created in. It is the centre's responsibility to ensure that the electronic portfolios submitted for moderation are accessible to the moderator and fully represent the evidence available for each candidate.

Accepted File Formats

Movie formats for digital video evidence

MPEG (*.mpg)

Audio or sound formats

MPEG Audio Layer 3 (*.mp3)

Graphics formats including photographic evidence

JPEG (*.jpg)

Text formats

PDF (.pdf)

Microsoft Office suite

PowerPoint (.ppt)

Word (.doc)

Excel (.xls)

www.ocr.org.uk

OCR customer contact centre

General qualifications

Telephone 01223 553998 Facsimile 01223 552627

 $Email\ general. qualifications @ocr.org.uk$



