



Speaking (Foundation Tier)

ROLE PLAY CARD 1

JUNE 2007

To be completed between 7 March and 15 May 2007

2372 & 2375





INSTRUCTIONS TO CANDIDATES

- You must carry out the tasks specified in the situations overleaf.
- The roles to be played by you and your teacher are indicated.
- You have about 10 minutes to study the situations.

INFORMATION FOR CANDIDATES

- The important thing is to convey the message.
- You must not make any written notes during the preparation period before the examination.
- For your Presentation you may wish to take into the examination room a cue card with up to five short headings on it. No other written notes are allowed.
- No dictionaries are allowed.
- After the two role plays you will do a Presentation, for about one minute, on a subject you have prepared.
- The rest of the Speaking test will consist of a Discussion of the Presentation with your teacher, and finally, two General Conversation topics.

This document consists of 2 printed pages.

SP (CW) T35991 © OCR 2007 [100/1299/0]

OCR is an exempt Charity

Section 1

Situation: You are making plans to go out with your friend.

Your teacher will play the part of the friend and start the conversation.

You will have to:

- say where you want to go. (e.g. cinema / cafe / theatre).
- 2 say when. (e.g. Saturday / evening / 8.00 o'clock).
- 3 ask if it is far.
- 4 answer the question.





Section 2


Situation: You are checking in at Ahmedabad airport.

Your teacher will play the part of the clerk and start the conversation.

You will have to:

- 1 say that you have lost your ticket.
- 2 say when you are travelling. (e.g. 3.00 / 4.00 / 5.00).
- **3** answer the question.
- 4 ask if you can get another ticket.







Speaking (Foundation Tier)

ROLE PLAY CARD 2

JUNE 2007

To be completed between 7 March and 15 May 2007

2372 & 2375





INSTRUCTIONS TO CANDIDATES

- You must carry out the tasks specified in the situations overleaf.
- The roles to be played by you and your teacher are indicated.
- You have about 10 minutes to study the situations.

INFORMATION FOR CANDIDATES

- The important thing is to convey the message.
- You must not make any written notes during the preparation period before the examination.
- For your Presentation you may wish to take into the examination room a cue card with up to five short headings on it. No other written notes are allowed.
- No dictionaries are allowed.
- After the two role plays you will do a Presentation, for about one minute, on a subject you have prepared.
- The rest of the Speaking test will consist of a Discussion of the Presentation with your teacher, and finally, two General Conversation topics.


Section 1

Situation: You are talking to your uncle / auntie about your new school.

Your teacher will play the part of the uncle / aunt and start the conversation.

You will have to:

- say what your new school is near to. (e.g. shops / the temple / the park).
- 2 say what time it starts.
- 3 say what you wear.(e.g. trousers / shirt / tie).
- 4 give your favourite subject.



Section 2

Situation: In a police station you are reporting the theft of your mobile phone.


Your teacher will play the part of the policeman / woman and start the conversation.

You will have to:

- say where it was stolen.(e.g. in school / on the street / in the playground).
- 2 say / give the time it was stolen.
- 3 say what colour.(e.g. red, blue, silver).
- 4 say it was a gift from.(e.g. your mother / your brother / your sister).



Permission to reproduce items where third-party owned material protected by copyright is included has been sought and cleared where possible. Every reasonable effort has been made by the publisher (OCR) to trace copyright holders, but if any items requiring clearance have unwittingly been included, the publisher will be pleased to make amends at the earliest possible opportunity.





Speaking (Foundation Tier)

ROLE PLAY CARD 3

JUNE 2007

To be completed between 7 March and 15 May 2007

2372 & 2375





INSTRUCTIONS TO CANDIDATES

- You must carry out the tasks specified in the situations overleaf.
- The roles to be played by you and your teacher are indicated.
- You have about 10 minutes to study the situations.

INFORMATION FOR CANDIDATES

- The important thing is to convey the message.
- You must not make any written notes during the preparation period before the examination.
- For your Presentation you may wish to take into the examination room a cue card with up to five short headings on it. No other written notes are allowed.
- No dictionaries are allowed.
- After the two role plays you will do a Presentation, for about one minute, on a subject you have prepared.
- The rest of the Speaking test will consist of a Discussion of the Presentation with your teacher, and finally, two General Conversation topics.

This document consists of 2 printed pages.

SP (CW) T35991 © OCR 2007 [100/1299/0]

OCR is an exempt Charity

Section 1

Situation: You are buying a wrist-watch for a family member in a jewellery shop.

Your teacher will play the part of the shopkeeper and start the conversation.

You will have to:

- say who the watch is for. (e.g. sister / brother / mother).
- 2 say it is big.
- ask for a colour.(e.g. red / blue / green).
- 4 ask how much it costs.



Section 2

Situation: You are at a book-stall in the market in Rajkot.

Your teacher will play the part of the stallholder and start the conversation.

You will have to:

- say what kind of books you like.(e.g. novel / poetry / adventure books).
- 2 say you have read it.
- **3** ask where the shop is.
- 4 answer the question.



Permission to reproduce items where third-party owned material protected by copyright is included has been sought and cleared where possible. Every reasonable effort has been made by the publisher (OCR) to trace copyright holders, but if any items requiring clearance have unwittingly been included, the publisher will be pleased to make amends at the earliest possible opportunity.





Speaking (Foundation Tier)

ROLE PLAY CARD 4

JUNE 2007

To be completed between 7 March and 15 May 2007

2372 & 2375





INSTRUCTIONS TO CANDIDATES

- You must carry out the tasks specified in the situations overleaf.
- The roles to be played by you and your teacher are indicated.
- You have about 10 minutes to study the situations.

INFORMATION FOR CANDIDATES

- The important thing is to convey the message.
- You must not make any written notes during the preparation period before the examination.
- For your Presentation you may wish to take into the examination room a cue card with up to five short headings on it. No other written notes are allowed.
- No dictionaries are allowed.
- After the two role plays you will do a Presentation, for about one minute, on a subject you have prepared.
- The rest of the Speaking test will consist of a Discussion of the Presentation with your teacher, and finally, two General Conversation topics.

Section 1

Situation: You are joining a sports centre in Gujarat.

Your teacher will play the part of the clerk and start the conversation.

You will have to:

- 1 say how old you are.
- say what you want to do. (e.g. swimming / running / gymnastics).
- 3 say what day.(e.g. Friday / Saturday / Sunday).
- 4 ask how much it is.




Section 2


Situation: You are visiting a school in Surat.

Your teacher will play the part of a teacher in Surat and start the conversation.

You will have to:

- 1 say what subjects you like. Give **two**. (e.g. science / mathematics / geography).
- 2 ask if the school has computers.
- 3 say you have been to England.
- 4 answer the question.







Speaking (Foundation Tier)

ROLE PLAY CARD 5

JUNE 2007

To be completed between 7 March and 15 May 2007

2372 & 2375





INSTRUCTIONS TO CANDIDATES

- You must carry out the tasks specified in the situations overleaf.
- The roles to be played by you and your teacher are indicated.
- You have about 10 minutes to study the situations.

INFORMATION FOR CANDIDATES

- The important thing is to convey the message.
- You must not make any written notes during the preparation period before the examination.
- For your Presentation you may wish to take into the examination room a cue card with up to five short headings on it. No other written notes are allowed.
- No dictionaries are allowed.
- After the two role plays you will do a Presentation, for about one minute, on a subject you have prepared.
- The rest of the Speaking test will consist of a Discussion of the Presentation with your teacher, and finally, two General Conversation topics.

This document consists of 2 printed pages.

SP (CW) T35991 © OCR 2007 [100/1299/0]

OCR is an exempt Charity

Section 1

Situation: You are making plans to go out with your friend.

Your teacher will play the part of the friend and start the conversation.

You will have to:

say where you want to go. (e.g. cinema / cafe / theatre).

2 say when. (e.g. Saturday / evening / 8.00 o'clock).

3 ask if it is far.

4 answer the question.





Section 2

Situation: You are visiting a school in Surat.

Your teacher will play the part of a teacher in Surat and start the conversation.

You will have to:


1 say what subjects you like. Give **two**. (e.g. science / mathematics / geography).

2 ask if the school has computers.

3 say you have been to England.

4 answer the question.







2372 & 2375

Speaking (Foundation Tier)

ROLE PLAY CARD 6

JUNE 2007

To be completed between 7 March and 15 May 2007





- You must carry out the tasks specified in the situations overleaf.
- The roles to be played by you and your teacher are indicated.
- You have about 10 minutes to study the situations.

INFORMATION FOR CANDIDATES

- The important thing is to convey the message.
- You must not make any written notes during the preparation period before the examination.
- For your Presentation you may wish to take into the examination room a cue card with up to five short headings on it. No other written notes are allowed.
- No dictionaries are allowed.
- After the two role plays you will do a Presentation, for about one minute, on a subject you have prepared.
- The rest of the Speaking test will consist of a Discussion of the Presentation with your teacher, and finally, two General Conversation topics.

This document consists of 2 printed pages.

SP (CW) T35991 © OCR 2007 [100/1299/0] OCR is an exempt Charity




Section 1

Situation: You are talking to your uncle / auntie about your new school.

Your teacher will play the part of the uncle / aunt and start the conversation.

You will have to:

- say what your new school is near to. (e.g. shops / the temple / the park).
- 2 say what time it starts.
- 3 say what you wear.(e.g. trousers / shirt / tie).
- 4 give your favourite subject.



Section 2

Situation: You are at a book-stall in the market in Rajkot.

Your teacher will play the part of the stallholder and start the conversation.

You will have to:

- say what kind of books you like.(e.g. novel / poetry / adventure books).
- 2 say you have read it.
- **3** ask where the shop is.
- 4 answer the question.



Permission to reproduce items where third-party owned material protected by copyright is included has been sought and cleared where possible. Every reasonable effort has been made by the publisher (OCR) to trace copyright holders, but if any items requiring clearance have unwittingly been included, the publisher will be pleased to make amends at the earliest possible opportunity.





Speaking (Foundation Tier)

ROLE PLAY CARD 7

JUNE 2007

To be completed between 7 March and 15 May 2007

2372 & 2375





INSTRUCTIONS TO CANDIDATES

- You must carry out the tasks specified in the situations overleaf.
- The roles to be played by you and your teacher are indicated.
- You have about 10 minutes to study the situations.

INFORMATION FOR CANDIDATES

- The important thing is to convey the message.
- You must not make any written notes during the preparation period before the examination.
- For your Presentation you may wish to take into the examination room a cue card with up to five short headings on it. No other written notes are allowed.
- No dictionaries are allowed.
- After the two role plays you will do a Presentation, for about one minute, on a subject you have prepared.
- The rest of the Speaking test will consist of a Discussion of the Presentation with your teacher, and finally, two General Conversation topics.

Section 1

Situation: You are buying a wrist-watch for a family member in a jewellery shop.

Your teacher will play the part of the shopkeeper and start the conversation.

You will have to:

- say who the watch is for.(e.g. sister / brother / mother).
- 2 say it is big.
- ask for a colour.(e.g. red / blue / green).
- 4 ask how much it costs.



Section 2

Situation: In a police station you are reporting the theft of your mobile phone.


Your teacher will play the part of the policeman / woman and start the conversation.

You will have to:

- say where it was stolen.(e.g. in school / on the street / in the playground).
- 2 say / give the time it was stolen.
- 3 say what colour.(e.g. red, blue, silver).
- 4 say it was a gift from.(e.g. your mother / your brother / your sister).



Permission to reproduce items where third-party owned material protected by copyright is included has been sought and cleared where possible. Every reasonable effort has been made by the publisher (OCR) to trace copyright holders, but if any items requiring clearance have unwittingly been included, the publisher will be pleased to make amends at the earliest possible opportunity.





Speaking (Foundation Tier)

ROLE PLAY CARD 8

JUNE 2007

To be completed between 7 March and 15 May 2007

2372 & 2375





INSTRUCTIONS TO CANDIDATES

- You must carry out the tasks specified in the situations overleaf.
- The roles to be played by you and your teacher are indicated.
- You have about 10 minutes to study the situations.

INFORMATION FOR CANDIDATES

- The important thing is to convey the message.
- You must not make any written notes during the preparation period before the examination.
- For your Presentation you may wish to take into the examination room a cue card with up to five short headings on it. No other written notes are allowed.
- No dictionaries are allowed.
- After the two role plays you will do a Presentation, for about one minute, on a subject you have prepared.
- The rest of the Speaking test will consist of a Discussion of the Presentation with your teacher, and finally, two General Conversation topics.

Section 1

Situation: You are joining a sports centre in Gujarat.

Your teacher will play the part of the clerk and start the conversation.

You will have to:

- 1 say how old you are.
- say what you want to do.(e.g. swimming / running / gymnastics).
- 3 say what day.(e.g. Friday / Saturday / Sunday).
- 4 ask how much it is.



Section 2


Situation: You are checking in at Ahmedabad airport.

Your teacher will play the part of the clerk and start the conversation.

You will have to:

- 1 say that you have lost your ticket.
- 2 say when you are travelling. (e.g. 3.00 / 4.00 / 5.00).
- 3 answer the question.
- 4 ask if you can get another ticket.







2372 & 2375

Speaking (Foundation Tier)

ROLE PLAY CARD 9

JUNE 2007

To be completed between 7 March and 15 May 2007





- You must carry out the tasks specified in the situations overleaf.
- The roles to be played by you and your teacher are indicated.
- You have about 10 minutes to study the situations.

INFORMATION FOR CANDIDATES

- The important thing is to convey the message.
- You must not make any written notes during the preparation period before the examination.
- For your Presentation you may wish to take into the examination room a cue card with up to five short headings on it. No other written notes are allowed.
- No dictionaries are allowed.
- After the two role plays you will do a Presentation, for about one minute, on a subject you have prepared.
- The rest of the Speaking test will consist of a Discussion of the Presentation with your teacher, and finally, two General Conversation topics.

This document consists of 2 printed pages.

SP (CW) T35991 © OCR 2007 [100/1299/0]

OCR is an exempt Charity [Turn over

Section 1

Situation: You are making plans to go out with your friend.

Your teacher will play the part of the friend and start the conversation.

You will have to:

say where you want to go. (e.g. cinema / cafe / theatre).

2 say when. (e.g. Saturday / evening / 8.00 o'clock).

- 3 ask if it is far.
- 4 answer the question.





Section 2


Situation: In a police station you are reporting the theft of your mobile phone.

Your teacher will play the part of the policeman / woman and start the conversation.

You will have to:

- say where it was stolen.(e.g. in school / on the street / in the playground).
- 2 say / give the time it was stolen.
- say what colour.(e.g. red, blue, silver).
- 4 say it was a gift from.(e.g. your mother / your brother / your sister).







Speaking (Foundation Tier)

ROLE PLAY CARD 10

JUNE 2007

To be completed between 7 March and 15 May 2007

2372 & 2375





INSTRUCTIONS TO CANDIDATES

- You must carry out the tasks specified in the situations overleaf.
- The roles to be played by you and your teacher are indicated.
- You have about 10 minutes to study the situations.

INFORMATION FOR CANDIDATES

- The important thing is to convey the message.
- You must not make any written notes during the preparation period before the examination.
- For your Presentation you may wish to take into the examination room a cue card with up to five short headings on it. No other written notes are allowed.
- No dictionaries are allowed.
- After the two role plays you will do a Presentation, for about one minute, on a subject you have prepared.
- The rest of the Speaking test will consist of a Discussion of the Presentation with your teacher, and finally, two General Conversation topics.

Section 1

Situation: You are talking to your uncle / auntie about your new school.

Your teacher will play the part of the uncle / aunt and start the conversation.

You will have to:

- say what your new school is near to. (e.g. shops / the temple / the park).
- 2 say what time it starts.
- 3 say what you wear.(e.g. trousers / shirt / tie).
- 4 give your favourite subject.



Section 2

Situation: You are checking in at Ahmedabad airport.

Your teacher will play the part of the clerk and start the conversation.

You will have to:

- 1 say that you have lost your ticket.
- 2 say when you are travelling. (e.g. 3.00 / 4.00 / 5.00).
- **3** answer the question.
- 4 ask if you can get another ticket.

