SurnameCentre
NumberCandidate
NumberOther Names0



GCSE

4242/03

GEOGRAPHY (Specification B) HIGHER TIER UNIT 2 SECTION A

A.M. THURSDAY, 22 May 2014

30 minutes

Suitable for Modified Language Candidates

For Examiner's use only				
Question	Maximum Mark	Mark Awarded		
1.	30			

This paper is to be collected in after 30 minutes.

INSTRUCTIONS TO CANDIDATES

Use black ink or black ball-point pen.

Write your name, centre number and candidate number in the spaces at the top of this page.

Answer all parts of this question in parts (a) to (d). There is a choice in part (e).

Write your answers in the spaces provided in this booklet.

If additional space is required you should use the continuation lines at the end of this booklet. The question number(s) should be clearly shown.

INFORMATION FOR CANDIDATES

The number of marks is given in brackets [] at the end of each question or part-question.


You are reminded that assessment will take into account the quality of written communication used in the case study question.

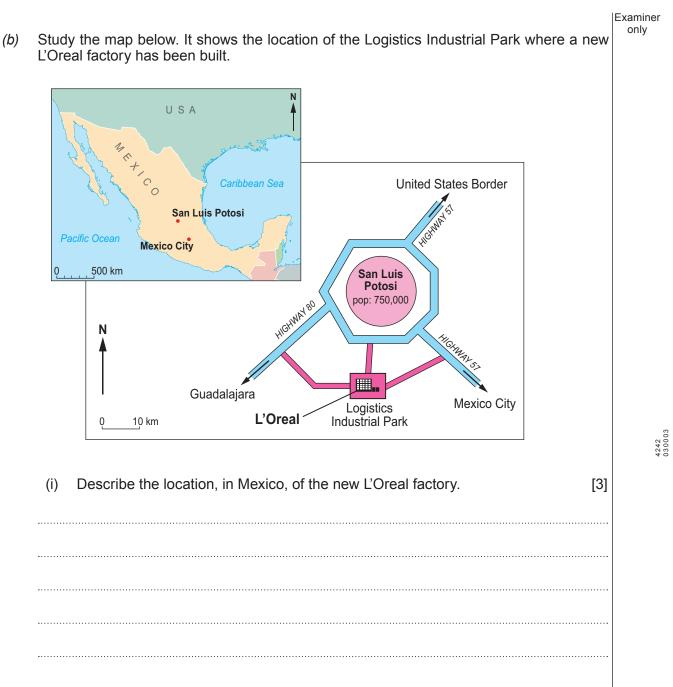
Theme 3: UNEVEN DEVELOPMENT AND SUSTAINABLE ENVIRONMENTS

Answer all parts of (a) to (d) in this question. There is a choice of question in (e).

1. (a) Study the map below. It shows the worldwide location of factories owned by the French based Multinational Company (MNC) L'Oreal.

Map to show the location of L'Oreal factories. They make cosmetics (e.g. lipstick, eye shadow, hair colouring).

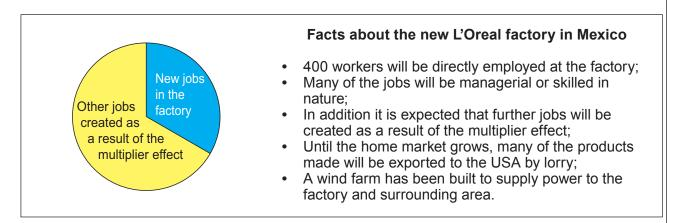




(4242-03)

Examiner only

(ii) The opening of MNC factories can have both positive and negative impacts. The fact file below identifies some impacts (effects) of the new L'Oreal factory in Mexico.



Use evidence from the fact file to explain why the impacts of the new factory could be seen as both positive **and** negative. [6]

(c) The local government in San Luis Potosi may receive more taxes. This means that they may be able to employ more *public sector* workers. Suggest **one** way that local people will benefit from this.
[2]



(d) Study the two photographs below. They show informal workers in Mexican cities.





(i) One feature of informal work is that workers are not protected by employment law. [1]

Tick (/) one more correct feature of informal work from the statements below:

Informal work is always outdoors

Informal workers do not get sick pay if they are ill

Informal work is always very dangerous



Examiner only

Examiner only Explain why many people do informal work in NICs. (ii) [6]

		7		
				Examin only
(e)	Case	e studies		
	Ansı	ver only one of the questions, either (i) or (ii).		
	Eith	er,	Tick (√) one box	
	(i)	A case study about international aid.		
		Explain why the aid was needed. Describe the aid given.		
	Or,			
	(ii)	A case study about climate change.		
		Explain why there are differing views about how climate change can be managed. Describe attempts to manage climate change at the local scale.	[8]
•••••				
·····				-
•••••				
•••••				
•••••				
•••••				
				1

8	
	Examiner only
End of Theme 3	
End of Lineme 3	
	30
END OF PAPER	30
	30
END OF PAPER	30
	30
END OF PAPER	
END OF PAPER	
END OF PAPER	
END OF PAPER For continuation only.	
END OF PAPER For continuation only.	
END OF PAPER For continuation only.	
END OF PAPER For continuation only.	
END OF PAPER For continuation only.	
END OF PAPER For continuation only.	
END OF PAPER For continuation only.	