

Design and Technology

GCSE 2012

D&T: Food Technology

Guide to Controlled

Assessment

J302

Version 1

September 2012



Contents

1	Introduction	3
	1.1 What Is Controlled Assessment?	3
	1.2 What does 'control' actually mean?	3
	1.3 What is the purpose of this Guide?	3
2	Summary of the Controlled Assessment units	5
	Unit A521: Introduction to designing and making	5
	Unit A523: Making quality products	5
3	Teacher guidance on how to plan Controlled Assessment	7
	3.1 Controlled Assessment delivery flow chart	7
	3.2 Guidance on the release of Controlled Assessment tasks to candidates	8
	3.3 Guidance on research/data collection	9
	3.4 Guidance on the production of the outcome	10
4	Controlled Assessment candidate guidelines	12
	4.1 Task setting	12
	4.2 Task taking	12
5	Teacher guidance on task marking	15
	5.1 Generic guidance on how to mark Controlled Assessment tasks	15
	5.2 Unpacking assessment objectives in Controlled Assessment tasks	16
	5.3 Interpretation of the Controlled Assessment marking criteria	16
	5.4 Authentication of Controlled Assessment outcomes	18
	5.5 Internal Standardisation of Controlled Assessment	18
	5.6 Moderation of Controlled Assessment	18
	5.7 Minimum requirements for Controlled Assessment	19
	5.8 Submission date for Controlled Assessment	19
6	FAQs	20
	Unit A521: Introduction to designing and making	22
	Unit A523: Making quality products	22
7	Guidance on downloading Controlled Assessment task from Interest	change 24
	Before you start	24
	Step 1 – Log into Interchange	25
	Step 2 – Navigate to Controlled Assessment materials area	26
	Step 3 – Search for materials	27
	Step 4 – Open materials	28
	Step 5 – Troubleshooting	29
8	Guidance for the production of electronic Controlled Assessment	32
9	Additional worksheets	34

1 Introduction

1.1 What Is Controlled Assessment?

High, medium or limited control levels are set for each of the Controlled Assessment processes: task setting, task taking and task marking. For each stage, the level of control will ensure reliability and authenticity, and make assessments more manageable for teachers and candidates.

Weighting of Controlled Assessments is defined in the subject criteria and, depending on the subject, will be 25% or 60% of the total assessment.

1.2 What does 'control' actually mean?

QCA has produced a Glossary of terms for Controlled Assessment regulations. The levels of controls are defined as follows:

- Formal supervision (High level of control) the candidate must be in direct sight
 of the supervisor at all times. Use of resources and interaction with other
 candidates is tightly prescribed.
- o Informal supervision (Medium level of control) questions/tasks are outlined, the use of resources is not tightly prescribed and assessable outcomes may be informed by group work. Supervision is confined to (i) ensuring that the contributions of individual candidates are recorded accurately, and (ii) ensuring that plagiarism does not take place. The supervisor may provide limited guidance to candidates.
- Limited supervision (Limited level of control) requirements are clearly specified, but some work may be completed without direct supervision and will not contribute directly to assessable outcomes

1.3 What is the purpose of this Guide?

This Guide provides detailed information for teachers about how to manage Controlled Assessment: some of the information applies to all GCSE subjects and some information provides subject specific guidance. It is important to make the point that this Guide plays a secondary role to the Specification itself. The Specification is the document on which assessment is based and specifies what content and skills need to be covered in delivering the course. At all time therefore, this teacher support should be read in conjunction with the Specification. If clarification on a particular point is sought then that clarification should be found in the Specification itself.

Teaching of this qualification will vary greatly from school to school and from teacher to teacher. With that in mind, this Guide is offered as guidance but may be subject to modifications by the individual teacher.

2 Summary of the Controlled Assessment units

Unit A521: Introduction to designing and making

This unit aims to give candidates an introduction to designing and making food products.

Candidates must select one of the published themes as a starting point for this coursework unit, which forms a Controlled Assessment element of this specification. Once selected, the candidate will then need to identify a specific product or starting point that is associated with the theme.

Candidates then undertake research associated with the specific product before establishing their own design brief and detailed specification for an improved or similarly functioning prototype* product. In this context a prototype is defined as the first example of a product that could be further developed or modified.

They then develop their design and use modelling before making and evaluating their prototype product. Throughout, the candidate will record research and design developments using portfolios.

Unit A521 makes up 30% of the total GCSE marks and is a 20 hour Controlled Assessment portfolio which is 60 marks in total.

Unit A523: Making quality products

The main aim of this unit is to further develop skills and abilities gained from Unit A521, in order to design and make a fully functioning quality product.

In this unit candidates complete a 'design and make' Controlled Assessment using one of the OCR published themes as a starting point.

Candidates gain the knowledge, skills and understanding they need to design, plan, make, test and critically evaluate their final product. Candidates need to be able to:

- develop and demonstrate designing skills based around a design brief and specification, using annotated drawings to record original design ideas, appropriate making and trialling techniques and by making reasoned decisions about equipment and ingredients to select a final design idea.
- demonstrate good making skills through a plan of action, the selection of appropriate ingredients and equipment, by working safely and skilfully with ingredients and components to produce a quality product and by demonstrating a practical and thorough understanding in solving technical problems effectively.

 demonstrate critical evaluation skills when evaluating the final product against the specification; through meaningful testing of the product and when suggesting modifications to improve the making process.

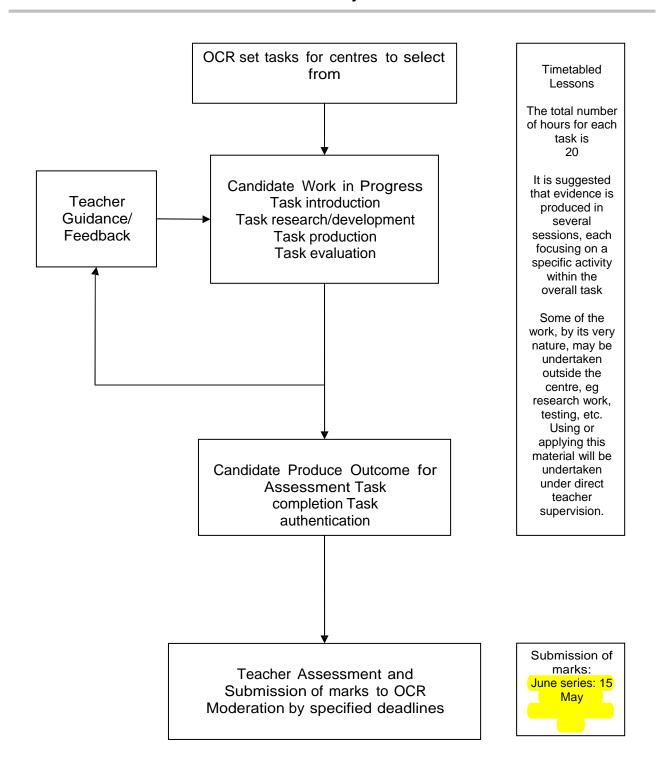
Unit A523 makes up 30% of the total GCSE marks and is a 20 hour Controlled Assessment portfolio which is 60 marks in total.

At the end of this unit most candidates will:

- be able to recall, select and communicate sound knowledge and understanding of textiles. They will be able to select appropriate materials and components for a particular need considering their working properties and select appropriate tools, equipment and processes.
- apply knowledge, understanding and skills in a range of situations to plan and carry out investigations and tasks. They test solutions, working safely and with precision.
- be able to review their work, analysing and evaluating information clearly and with some accuracy. They will be able to make judgements and draw appropriate conclusions.

3 Teacher guidance on how to plan Controlled Assessment

3.1 Controlled Assessment delivery flow chart



4 Controlled assessment in GCSE Design and Technology: Food Technology

This section provides general guidance on controlled assessment: what controlled assessment tasks are, when and how they are available; how to plan and manage controlled assessment and what controls must be applied throughout the process. More support can be found on the OCR website.

Teaching and Learning

Controlled assessment is designed to be an integral part of teaching and learning. Activities which develop skills take place regularly in the classroom/workshop using a variety of appropriate resources (as chosen by the teacher). These opportunities allow candidates to practise a wide range of tasks, and teachers can discuss and comment on performance as appropriate. There are no restrictions regarding time or feedback to individual learners.

When all necessary teaching and learning has taken place and teachers feel that candidates are ready for assessment, candidates can be given the/should choose an appropriate controlled assessment task.

4.1 Controlled assessment tasks

All controlled assessment tasks for units A521 and A523 are set by OCR. (See appendix A)

Controlled assessment tasks will be available on Interchange and will be reviewed every two years. Guidance on how to access controlled assessment tasks from Interchange is available on the OCR website.

Centres must ensure that candidates undertake a task applicable to the correct year of the examination.

Centres can choose one from a number of theme based tasks offered by OCR. These tasks can be used with a minimum amount of adaptation or they can be adapted so that they allow the usage of local resources available to any centre. These tasks may also be set within overarching scenarios and briefs more relevant to centres' own environment and targeted at their particular cohorts of candidates.

Each controlled assessment theme (see Appendix A) includes a number of starting points which indicate the type and degree of contextualisation that is allowed. Controlled assessment themes must not be changed by centres. When contextualising starting points centres must be careful not to make changes which could put at risk the opportunity for candidates to meet the assessment criteria, including the chance to gain marks at the highest level.

The same OCR controlled assessment task must NOT be used as practice material and then as the actual live assessment material. Centres should devise their own practice material using the OCR specimen controlled assessment materials as guidance.

Teachers can:

- explain the task
- advise on how the task could be approached
- advise on resources
- alert the candidate to key things that must be included in the final piece of work

Teachers must not:

- comment on or correct the work
- practise the task with the candidates
- provide templates, model answers or feedback on drafts

4.2 Planning and managing controlled assessment

Controlled assessment tasks are available at an early stage to allow planning time. It is anticipated that candidates will spend a total of about 20 hours in producing the work for unit A521 and about 20 hours in producing the work for unit A523. Candidates should be allowed sufficient time to complete the tasks.

Suggested steps are included below, with guidance on regulatory controls at each step of the process. Teachers must ensure that the control requirements indicated below are met throughout the process.

4.2.1 Preparation and research time

Preparation (informal supervision)

Informal supervision ensures that the work of the individual candidates is recorded accurately and that plagiarism does not take place. Assessable outcomes may be informed by group work, but must be an individual response.

Introduction to the task (teacher led) 1 hour

Includes choice of tasks, possible approaches and sources of evidence, time allocations, programmes of work and deadlines, methods of working, control requirements.

Research (limited supervision)

Limited supervision means that candidates can undertake this part of the process without direct teacher supervision and outside the centre as required. Candidates are also able to work in collaboration during this stage. However, when producing their final piece of work, candidates must complete and/or evidence all work individually.

During the research phase candidates can be given support and guidance.

Research material can include fieldwork, internet or paper-based research, questionnaires, audio and video files etc. Candidates must be guided on the use of information from other sources to ensure that confidentiality and intellectual property rights are maintained at all times. It is essential that any material directly used from a source is appropriately and rigorously referenced.

4.2.2 Producing the final piece of work (formal supervision)

Formal supervision means under direct teacher supervision: the teacher must be able to authenticate the work and insist on acknowledgement and referencing of any sources used. Writing up is likely to be carried out over several sessions. Work must be collected and kept secure between sessions.

When supervising tasks, teachers are expected to:

- exercise continuing supervision of work in order to monitor progress and to prevent plagiarism
- exercise continuing supervision of practical work to ensure essential compliance with Health and Safety requirements
- ensure that the work is completed in accordance with the specification requirements and can be assessed in accordance with the specified marking criteria and procedures.

Candidates must work independently to produce their own final piece of work.

4.2.3 Presentation of the final piece of work

Candidates must observe the following procedures when producing their final piece of work for the controlled assessment tasks:

- tables, graphs and spreadsheets may be produced using appropriate ICT. These should be inserted into the report at the appropriate place
- any copied material must be suitably acknowledged
- quotations must be clearly marked and a reference provided wherever possible
- work submitted for moderation or marking must include a completed coversheet giving the following information:
 - o centre number
 - o centre name
 - candidate number
 - o candidate name
 - o unit code and title
 - o assignment title.

Work submitted in digital format (CD or online) for moderation or marking must be in a suitable file structure as detailed in (Appendix B) at the end of this specification. Work submitted on paper must be secured by treasury tags or other suitable methods.

4.3 Marking and moderating controlled assessment

All controlled assessment units are marked by the centre assessor(s) using OCR marking criteria and guidance and are moderated by the OCR-appointed moderator. External moderation is either e-moderation where evidence is online or postal moderation.

4.3.1 Applying the marking criteria

The starting point for marking the tasks is the marking criteria (see section 4.3.4 Marking criteria for controlled assessment tasks). The criteria identify levels of performance for the skills, knowledge and understanding that the candidate is required to demonstrate. Before the start of the course, and for use at INSET training events, OCR provides exemplification through real or simulated candidate work which will help to clarify the level of achievement the assessors should be looking for when awarding marks.

4.3.2 Use of 'best fit' approach to marking criteria

The assessment task(s) for each unit should be marked by teachers according to the given marking criteria within the relevant unit using a 'best fit' approach. For each of the assessment criteria, teachers select one of the three band descriptors provided in the marking grid that most closely describes the quality of the work being marked.

Marking should be positive, rewarding achievement rather than penalising failure or omissions. The award of marks must be directly related to the marking criteria.

Teachers use their professional judgement in selecting the band descriptor that best describes the work of the candidate.

To select the most appropriate mark within the band descriptor, teachers should use the following guidance:

- where the candidate's work convincingly meets the statement, the highest mark should be awarded
- where the candidate's work adequately meets the statement, the most appropriate mark in the middle range should be awarded
- where the candidate's work just meets the statement, the lowest mark should be awarded.

Teachers should use the full range of marks available to them and award full marks in any band for work which fully meets that descriptor. This is work which is 'the best one could expect from candidates working at that level'. Where there are only two marks within a band the choice will be between work which, in most respects, meets the statement and work which just meets the statement. For wider mark bands the marks on either side of the middle mark(s) for 'adequately met' should be used where the standard is lower or higher than 'adequate' but not the highest or lowest mark in the band.

Only one mark per assessment criteria will be entered. The final mark for the candidate for the controlled assessment unit is out of a total of 60 and is found by totalling the marks for each of the marking criteria strands.

There should be clear evidence that work has been attempted and some work produced. If a candidate submits no work for the internally assessed units, then the candidate should be indicated as being absent from that unit. If a candidate completes any work at all for an internally assessed unit, then the work should be assessed according to the marking criteria and the appropriate mark awarded, which may be zero.

4.3.3 Annotation of candidates' work

Each piece of internally assessed work should show how the marks have been awarded in relation to the marking criteria.

The writing of comments on candidates' work, and coversheet, provides a means of communication between teachers during the internal standardisation and with the moderator if the work forms part of the moderation sample.

4.3.4 Marking criteria for controlled assessment tasks

Marking Criteria for Controlled Assessment: Unit A521

0 marks = no response or no response worthy of credit

Unit A521: CULTURAL UNDERSTANDING

Basic ability	Sound ability	High ability	
 Uses limited examples to demonstrate a basic understanding of how cultural issues have influenced the range of food products available today. Identifies using limited examples how wise choice of food products can promote healthy lifestyles. 	 Uses some examples to demonstrate a sound understanding of how cultural issues have influenced the range of food products available today. Identifies, using sound examples, how wise choice of food products can promote healthy lifestyles. 	 Uses a wide range of effective examples to demonstrate a thorough understanding of how cultural issues have influenced the range of food products available today. (AO2) Identifies and compares using detailed examples how wise choice of food products can promote healthy lifestyles. (AO2) 	
[1]	[2–3]	[4–5]	
	Units A521: CREATIVITY		
Basic ability	Sound ability	High ability	
 Identifies basic links between principles of good design and technological knowledge. 	 Identifies sound links between principles of good design and technological knowledge. 	Identifies complex links between principles of good design and technological knowledge. (AO1)	
 Identifies existing products with a basic evaluation of the needs of the intended user. 	 Identifies existing products with a sound evaluation of the needs of the intended user. 	 Identifies and thoroughly evaluates existing products against the needs of the intended user. (AO1) 	
[1]	[2–3]	[4-5]	

DRAFT

	Unit A521: DESIGNING	
Basic ability	Sound ability	High ability
 Produces a basic specification for the prototype using results from research and a brief. 	 Produces a sound specification for the prototype using results from research and a brief. 	 Produces a detailed specification for the prototype using results from research and a brief. (AO2)
Records design ideas using basic techniques.	 Records creative design ideas through sound techniques. 	 Records creative and innovative design ideas using comprehensive techniques. (AO2)
Applies basic trialling procedures with limited success.	 Applies trialling procedures with some success. 	 Applies detailed trialling procedures successfully. (AO2)
Makes basic decisions with limited explanation about the ingredients and equipment for the prototype.	 Makes decisions with sound explanation about ingredients and equipment and any changes that need to be made to the prototype. 	 Makes consistently reasoned decisions with detailed explanation about ingredients and equipment and any changes that need to be made to the prototype. (AO3)
[1–4]	[5–10]	[11-14]

Unit A521: MAKING		
Basic ability	Sound ability	High ability
 Plans and organises basic activities. Selects and uses ingredients that are not always appropriate. Selects and uses equipment that is not always appropriate. Works safely and hygienically with limited competence. Prepares, shapes, forms, mixes, assembles and finishes a prototype that exhibits a basic quality of outcome. (photographic evidence) 	 Plans and organises sound activities. Selects and uses ingredients that are mostly appropriate. Selects and uses equipment that is mostly appropriate. Works safely and hygienically with a sound level of competence. Prepares, shapes, forms, mixes, assembles and finishes a prototype that exhibits a good quality of outcome.(photographic evidence) 	 Plans and organises complex activities. Selects and uses ingredients that are consistently appropriate. (AO2) Selects and uses equipment that is consistently appropriate. (AO2) Consistently works safely and hygienically with a high level of competence. (AO2) Prepares, shapes, forms, mixes, assembles and finishes a prototype that exhibits a high quality outcome. (photographic evidence) (AO2)
[1-6]	[7-13]	[14-20]
 Applies limited nutritional knowledge to design ideas with limited, if any, suggestions for possible modifications to design ideas. 	 Applies sound nutritional knowledge to suggest a range of possible modifications to design ideas. 	Applies detailed nutritional knowledge to suggest a wide range of possible modifications to design ideas. (AO1)
[1]	[2-3]	[4]
 Produces a basic flowchart that does not always include all key stages for the completed prototype. 	 Produces a flowchart that includes all key stages for the completed prototype. 	 Produces a detailed flowchart that specifies an effective order of sequences for the completed prototype. (AO2)
[1]	[2-3]	[4]

Unit A521: CRITICAL EVALUATION		
Basic ability	Sound ability	High ability
Basic evaluation through superficial testing.	Sound evaluation through testing leading to a possible improvement(s).	Critical evaluation through detailed testing that is consistently relevant and includes meaningfu conclusions leading to suggestions for possible improvements. (AO3)
Limited use of specialist terms.	Some use of specialist terms, although these may not always be used appropriately.	Specialist terms consistently used appropriately and correctly.
 Answers may be ambiguous or disorganised. 	 Information presented for the most part in a structured format. 	Information consistently presented in a structured format.
Errors of spelling, punctuation and grammar may be intrusive.	Occasional errors in spelling, punctuation and grammar that do not impede communication.	Consistently accurate use of spelling, punctuation and grammar.
[1–2]	[3–5]	[6-8]

Marking Criteria for Controlled Assessment: Unit A523

0 marks = no response or no response worthy of credit

Unit A523: DESIGNING		
Basic ability	Sound ability	High ability
 Produces a basic specification for the chosen design brief. 	 Produces a sound specification for the chosen design brief. 	Produces a detailed specification for the chosen design brief. (AO2)
[1]	[2–3]	[4]
 Produces basic design ideas and communicates these by using a limited range of strategies. 	 Produces a range of creative design ideas and communicates these by using a range of strategies. 	Produces a wide range of creative and innovative design ideas and communicates these by using a range of strategies. (AO2)
 Unsupported design proposal due to a basic evaluation. 	 Design proposal chosen as a result of a sound evaluation. 	 Design proposal chosen as a result of a detailed evaluation. (AO3/AO2)
 Applies basic trialling procedures. 	 Applies sound trialling procedures. 	 Applies detailed trialling procedures.
[1–5]	[6–8]	[9–12]

DRAFT

Unit A523: MAKING/TRIALLING/PRODUCT DEVELOPMENT		
Basic ability	Sound ability	High ability
Plans and organises basic activities.	 Plans and organises sound activities. 	Organises complex activities.
 Selects and uses ingredients that are not always appropriate. 	 Selects and uses ingredients that are mostly appropriate. 	 Selects and uses ingredients that are consistently appropriate.
 Selects and uses equipment that is not always appropriate. 	 Selects and uses equipment that is mostly appropriate. 	 Selects and uses equipment that are consistently appropriate.(AO2)
 Works safely and hygienically with limited competence. 	 Works safely and hygienically with a sound level of competence. 	 Works consistently safely and hygienically with a high level of competence. (AO2)
 Prepares, shapes, forms, mixes, assembles and finishes basic food products that exhibit a basic quality outcome. (photographic evidence) 	 Prepares, shapes, forms, mixes, assembles and finishes sound food products that exhibit a good quality outcome. (photographic evidence) 	 Prepares, shapes, forms, mixes, assembles and finishes excellent food products that exhibit a high quality outcome. (photographic evidence) (AO2)
 Applies basic trialling procedures during product development with limited, if any, suggestions for possible modifications. 	 Applies sound trialling procedures to suggest a range of possible modifications during product development. 	 Applies detailed trialling procedures to suggest a wide range of possible modifications during product development. (AO2)
[1-9]	[10-17]	[18-24]

Unit A523: FINAL PRODUCT INFORMATION		
Basic ability	Sound ability	High ability
 Makes basic decisions about ingredients and equipment. 	 Makes sound decisions about ingredients and equipment. 	 Makes reasoned decisions about ingredients and equipment. (AO2/AO3)
Produces a basic product specification.	Produces a sound product specification.	 Produces a detailed product specification. (AO2)
[1–2]	[3–4]	[5–6]
 Produces a basic forward plan for the trialling of design ideas. Produces a basic flowchart for the final product that does not always include all key stages for the final product. 	i i da di da di	 Produces a detailed forward plan for the trialling of design ideas. (AO2) Produces a detailed flowchart that includes all key stages and specifies an effective order of sequences for the final product. (AO2)
[1–2]	[3–4]	[5–6]

Unit A523: CRITICAL EVALUATION		
Basic ability	Sound ability	High ability
Basic evaluation of the finished product with limited reference to the product specification.	 Sound evaluation of the finished product with reference to the product specification. 	Critical evaluation of the finished product with thorough reference to the product specification. (AO3)
Undertakes basic testing with limited reflection on how to improve the product.	Undertakes some testing and is able to reflect on how to improve the product.	 Undertakes thorough testing and presents meaningful conclusions leading to detailed proposals for modifications to improve the product. (AO3)
 Limited use of specialist terms. Answers may be ambiguous or disorganised. Errors of spelling, punctuation and grammar may be intrusive. 	 Some use of specialist terms, although these may not always be used appropriately. Information will be presented for the most part in a structured format. Occasional errors in spelling, punctuation and grammar that do not impede communication. 	 Specialist terms consistently used appropriately and correctly. Information consistently presented in a structured format. Consistently accurate use of spelling, punctuation and grammar.
[1–2]	[3–5]	[6–8]

4.3.5 Authentication of work

Teachers must be confident that the work they mark is the candidate's own. This does not mean that a candidate must be supervised throughout the completion of all work but the teacher must exercise sufficient supervision, or introduce sufficient checks, to be in a position to judge the authenticity of the candidate's work.

Wherever possible, the teacher should discuss work-in-progress with candidates. This will not only ensure that work is underway in a planned and timely manner but will also provide opportunities for assessors to check authenticity of the work and provide general feedback.

Candidates must not plagiarise. Plagiarism is the submission of another's work as one's own and/or failure to acknowledge the source correctly. Plagiarism is considered to be malpractice and could lead to the candidate being disqualified. Plagiarism sometimes occurs innocently when candidates are unaware of the need to reference or acknowledge their sources. It is therefore important that centres ensure that candidates understand that the work they submit must be their own and that they understand the meaning of plagiarism and what penalties may be applied. Candidates may refer to research, quotations or evidence but they must list their sources. The rewards from acknowledging sources, and the credit they will gain from doing so, should be emphasised to candidates as well as the potential risks of failing to acknowledge such material. Candidates may be asked to sign a declaration to this effect. Centres should reinforce this message to ensure candidates understand what is expected of them.

Please note: Centres must confirm to OCR that the evidence produced by candidates is authentic. The Centre Authentication Form includes a declaration for assessors to sign and is available from the OCR website and OCR Interchange.

4.3.6 Internal standardisation

It is important that all internal assessors, working in the same subject area, work to common standards. Centres must ensure that the internal standardisation of marks across assessors and teaching groups takes place using an appropriate procedure.

This can be done in a number of ways. In the first year, reference material and OCR training meetings will provide a basis for centres' own standardisation. In subsequent years, this, or centres' own archive material, may be used. Centres are advised to hold preliminary meetings of staff involved to compare standards through cross-marking a small sample of work. After most marking has been completed, a further meeting at which work is exchanged and discussed will enable final adjustments to be made.

4.3.7 Moderation

All work for controlled assessment is marked by the teacher and internally standardised by the centre. Marks are then submitted to OCR, after which moderation takes place in accordance with OCR procedures: refer to the OCR website for submission dates of the marks to OCR. The purpose of moderation is to ensure that the standard of the award of marks for work is the same for each centre and that each teacher has applied the standards appropriately across the range of candidates within the centre.

Each candidate's work should have a cover sheet attached to it with a summary of the marks awarded for the task in relation to the marking criteria defined in Section 4.3.4. If the work is to be submitted in digital format, this cover sheet should also be submitted electronically within each candidate's files.

4.4 Submitting the moderation samples via the OCR Repository

The OCR Repository is a secure website for centres to upload candidate work and for assessors to access this work digitally. Centres can use the OCR Repository for uploading marked candidate work for moderation.

Centres can access the OCR Repository via OCR Interchange, find their candidate entries in their area of the Repository, and use the Repository to upload files (singly or in bulk) for access by their moderator.

The OCR Repository allows candidates to send evidence in electronic file types that would normally be difficult to submit through postal moderation; for example multimedia or other interactive unit submissions.

There are three ways to load files to the OCR Repository:

- 1. Centres can load multiple files against multiple candidates by clicking on 'Upload candidate files' in the Candidates tab of the Candidate Overview screen.
- 2. Centres can load multiple files against a specific candidate by clicking on 'Upload files' in the Candidate Details screen.
- 3. Centres can load multiple administration files by clicking on 'Upload admin files' in the Administration tab of the Candidate Overview screen.

The OCR Repository is seen as a faster, greener and more convenient means of providing work for assessment. It is part of a wider programme bringing digital technology to the assessment process, the aim of which is to provide simpler and easier administration for centres.

Instructions for how to upload files to OCR using the OCR Repository can be found on OCR Interchange.

The OCR GCSE Design and Technology: Food Technology units A521 and A523 can be submitted electronically to the OCR Repository via Interchange. Please check Section 7.4.1 for unit entry codes for the OCR Repository.

6 FAQs

Will candidates be able to re-enter units?

Yes. Control assessment units can be carried forward with the moderator mark from one session to the next i.e. June 2014 to June 2015. There is a separate 'carry over' code to re-enter the unit.

When can teachers and candidates access the material?

Tasks will be reviewed every two years and it is the responsibility of centres to make sure that candidates are submitting the correct task. Tasks will be taken off Interchange on 15 May every two years.

Can any preparation work be done out of the classroom?

Yes. Controls are set at the level of tasks setting, task taking and task marking. Preparation work comes into the task taking level, under Research and Data Collection, which have a limited level of control i.e. work can be carried out without direct supervision.

Is there a minimum or maximum time that can be spent on the assessments?

20 hours on each unit - A521 & A523.

Where can the Controlled materials be accessed and by whom?

Controlled Assessment tasks and other documents are accessed via Interchange.

Centre access to the Interchange Controlled Assessment area will be available to the registered Centre User (normally the Examinations Officer). However, the Centre User can set access permissions to others within their centre, eg HODs, subject leaders or subject teachers.

How long is each assessment valid for i.e can we use last year's assessment this year?

Tasks will be reviewed every two years and it is the responsibility of centres to make sure that candidates are submitting the correct task.

Where can the Mark Schemes be accessed?

Mark Schemes are included in the specifications and can also be accessed from the OCR website: Mark Schemes are attached at the end of each Sample Assessment Material.

Do we have to take the Controlled Assessment teacher supervision?

Yes, but only for task taking, i.e. the last part of Controlled Assessment when candidates are producing their final piece of work – note that this can be over more than one supervised session. More guidance on this can be found in Section 5: Controlled Assessment of all revised GCSE Specifications.

Are materials sent based on estimated entries or can we download them from Interchange?

Tasks will only be available as downloads from Interchange: they will not be sent in hard copy to centres.

Do we mark them or do OCR?

Controlled Assessment tasks for ALL subjects are internally marked by centres and externally moderated by OCR.

When do we start and finish the Controlled Assessment?

Controlled Assessment is a form of internal assessment and as such there isn't a specified date in which Controlled Assessment has to be taken. Tasks are available from Interchange from 1 June of the year prior to an assessment series.

Can I devise my own Tasks?

No. OCR has chosen a high level of control for task setting giving centres much more freedom to decide for themselves how candidates approach their work and centres manage facilities.

Unit A521: Introduction to designing and making

Is this a compulsory unit?

This unit is compulsory for a GCSE in Design and Technology: Food Technology (J302).

What is this unit worth?

This unit is worth 30% of the GCSE in Design and Technology: Food Technology (J302) qualification.

What is the entry code for this unit?

The entry code for this unit is A521.

How is this unit assessed?

The unit is assessed by a 20 hour Controlled Assessment test. This unit is internally marked and externally moderated. Teachers should use the published marking criteria for Unit A521. Moderation is carried out postally or via the OCR Repository.

Is there a text book for this unit?

Yes. The recommended text book is GCSE Design and Technology: Food Technology published by Hodder. This book covers all three units of the GCSE in Design and Technology: Food Technology (J302) qualification and the two units required for a GCSE (Short course) in Design and Technology: Food Technology (J042).

Unit A523: Making quality products

Is this a compulsory unit?

This unit is compulsory for a GCSE in Design and Technology: Food Technology (J302).

What is this unit worth?

This unit is worth 30% of the GCSE in Design and Technology: Food Technology (J302) qualification.

What is the entry code for this unit?

The entry code for this unit is A523.

How is this unit assessed?

This unit is assessed by a 20 hour Controlled Assessment task.

Is this unit assessed by a visiting moderator?

No. Candidates are required to take a minimum of two clear photographs of the product, which must be included in the design folder. The moderator will then request a sample of folders. Moderation is carried out postally or via the OCR Repository.

7 Guidance on downloading Controlled Assessment task from Interchange

Before you start

Controlled Assessment materials will be available to download from OCR Interchange from June 2012.

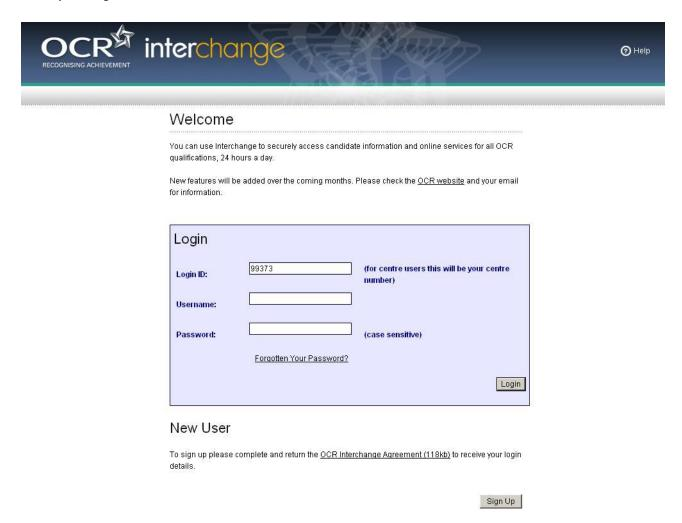
In order to use Interchange for the first time, you just need to register your centre by returning the Interchange Agreement. This can be downloaded from the OCR website at http://www.ocr.org.uk/interchange

If your centre already has an Interchange user account, you will need to be assigned the 'Tutor / teacher' Interchange role to access Controlled Assessment materials. Your Interchange Centre Administrator can assign this for you.

Step 1 – Log into Interchange

Click on the following link https://interchange.ocr.org.uk

Enter your log in details

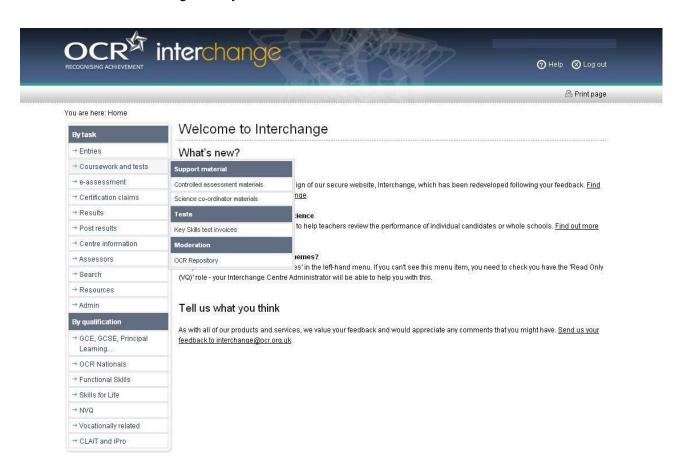


Step 2 - Navigate to Controlled Assessment materials area

Click on 'Coursework and tests'

Click on 'Controlled Assessment materials'

** If you are unable to see either of these menu items then it is likely that you do not have the 'Tutor / teacher' role assigned to you.

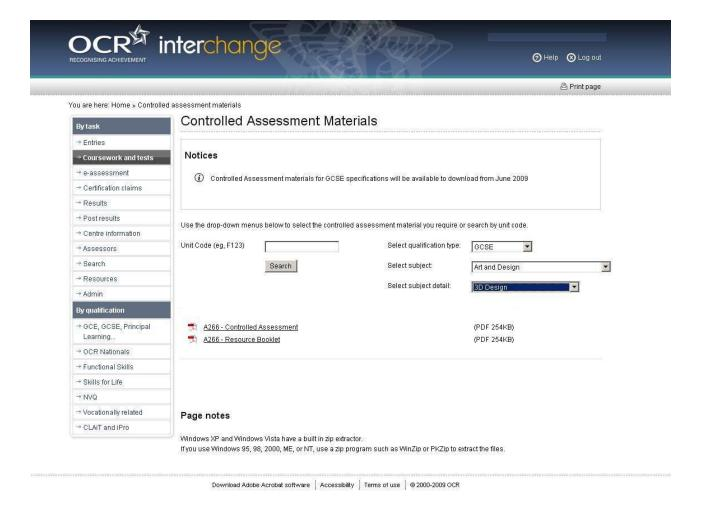


Step 3 – Search for materials

You can search for materials by unit code. Enter the unit code and click on the 'search' button.

Or, you can search for materials by subject information by selecting from the 'drop down' options.

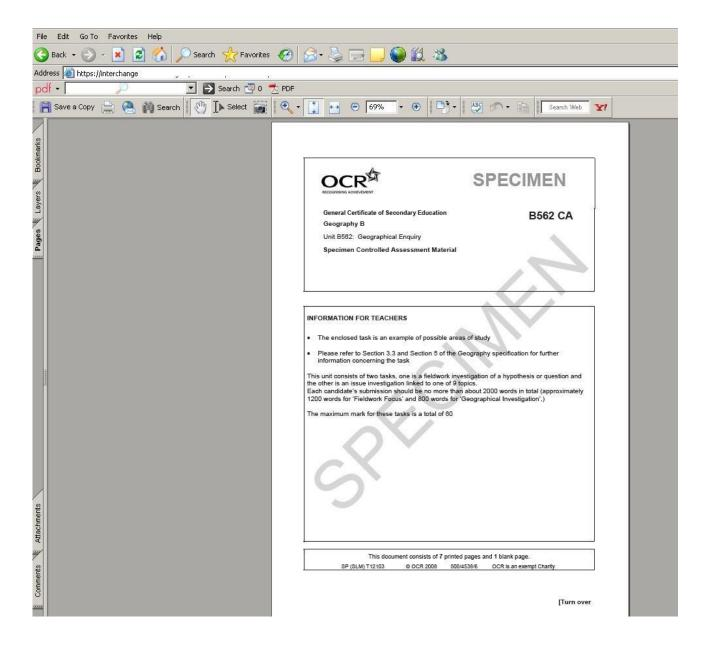
All available documents will be displayed below the search.



Step 4 – Open materials

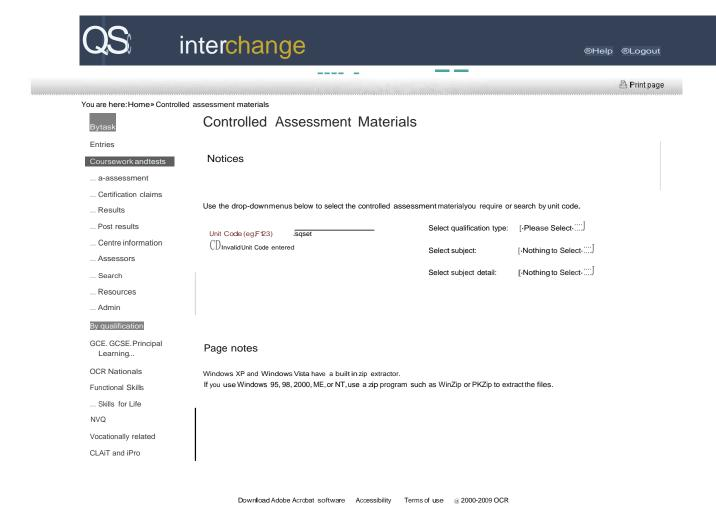
Click on the document link, the document will open in your browser

Click on 'Save As' to save to a location of your choice.

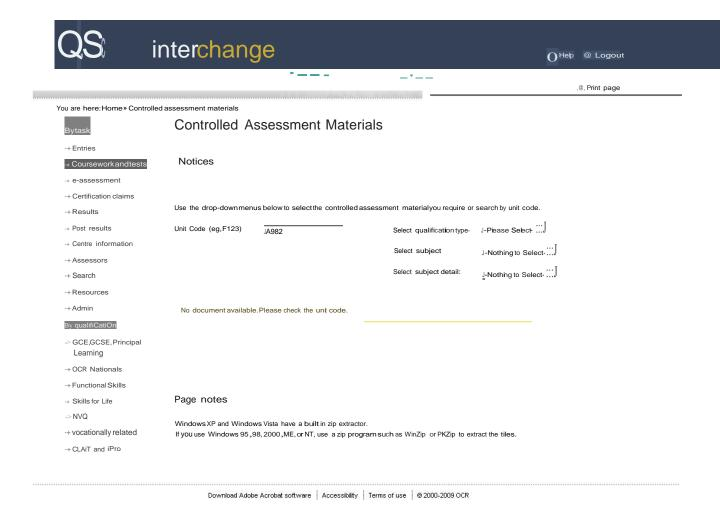


Step 5-Troubleshooting

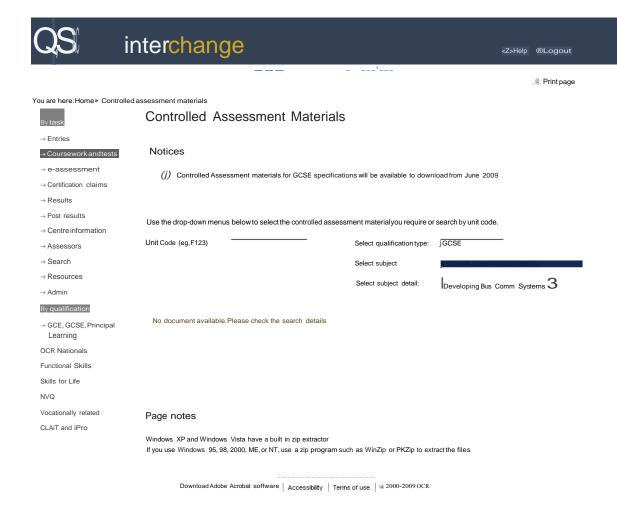
If you search for an invalid unit code, the following error message will be displayed.



If you search for a valid unit code but there is no document currently available, the following message will be displayed.



If you search via the 'drop down' menus but there is no document currently available, the following message will be displayed.



8 Guidance for the production of electronic Controlled Assessment

The materials produced for Controlled Assessment in Units A521 and A523 form a Controlled Assessment portfolio, stored electronically.

Structure for evidence

A Controlled Assessment portfolio is a collection of folders and files containing the candidate's evidence. Folders should be organised in a structured way so that the evidence can be accessed easily by a teacher or Moderator. This structure is commonly known as a folder tree. It would be helpful if the location of particular evidence is made clear by naming each file and folder appropriately and by use of an index, called 'Home Page'.

There should be a top level folder detailing the candidate's centre number, candidate number, surname and forename, together with the unit code, eg A521, so that the portfolio is clearly identified as the work of one candidate.

Each candidate produces evidence for the Controlled Assessment. The evidence for each element of the Controlled Assessment should be contained within a separate folder within the portfolio. Each of these folders is likely to contain separate files.

Each candidate's Controlled Assessment portfolio should be stored in a secure area on the centre network. Prior to submitting the Controlled Assessment portfolio to OCR, the centre should add a folder to the folder tree containing Controlled Assessment and summary forms.

Data formats for evidence

In order to minimise software and hardware compatibility issues, it will be necessary to save candidates' work using an appropriate file format.

Candidates must use formats appropriate to the evidence that they are providing and appropriate to viewing for assessment and moderation. Open file formats or proprietary formats for which a downloadable reader or player is available are acceptable. Where this is not available, the file format is not acceptable.

Electronic Controlled Assessment is designed to give candidates an opportunity to demonstrate what they know, understand and can do using current technology. Candidates do not gain marks for using more sophisticated formats or for using a range of formats.

Evidence submitted is likely to be in the form of word-processed documents, PowerPoint presentations, digital photos and digital video.

To ensure compatibility, all files submitted must be in the formats listed overleaf. Where new formats become available that might be acceptable, OCR will provide further guidance. OCR advises against changing the file format that the document was originally created in. It is the centre's responsibility to ensure that the electronic portfolios submitted for moderation are accessible to the moderator and fully represent the evidence available for each candidate.

Accepted File Formats Movie formats for digital video evidence MPEG (*.mpg) QuickTime movie (*.mov) Macromedia Shockwave (*.aam) Macromedia Shockwave (*.dcr) Flash (*.swf) Windows Media File (*.wmf) MPEG Video Layer 4 (*.mp4) Audio or sound formats MPEG Audio Layer 3 (*.mp3) Graphics formats including photographic evidence JPEG (*.jpg) Graphics file (*.pcx) MS bitmap (*.bmp) GIF images (*.gif) **Animation formats** Macromedia Flash (*.fla) Structured markup formats XML (*xml) Text formats PDF (.pdf) Comma Separated Values (.csv) Rich text format (.rtf) Text document (.txt) Microsoft Office suite PowerPoint (.ppt) Word (.doc) Excel (.xls) Visio (.vsd)

Project (.mpp)

9 Additional worksheets

This section contains extra support materials for delivering the Controlled Assessment units in Food Technology. There are a variety of forms designed to assist Centres when working through Units 1 and 3. A recording sheet for marking Unit 1 and one for marking Unit 3, marks sheets for each unit for recording the practical elements of the Controlled Assessment, flowcharts to show how to work through Unit 1 and 3.

www.ocr.org.uk/gcse2012

Contact us

Keep up to date with the latest news by registering to receive e-alerts at **www.ocr.org.uk/updates**

Telephone 01223 553998 Facsimile 01223 552627 Email general.qualifications@ocr.org.uk



