GENERAL CERTIFICATE OF SECON TWENTY FIRST CENTURY SCIEN			A321	- /01
CHEMISTRY A				
Unit 1 Modules C1 C2 C3 (Foundation	Tier)			
THURSDAY 5 JUNE 2008		-	Mc Fime: 40 mi	orning
Candidates answer on the question paper. Additional materials (enclosed): None				integ
Calculators may be used. Additional materials: Pencil Ruler (cm/mm)				
	Candidate			
Forename	Surname			
Centre	Candidate Number			
Write your name in capital letters, your Cen Use blue or black ink. Pencil may be used for Read each question carefully and make sur answer. Answer <b>all</b> the questions. Do <b>not</b> write in the bar codes. Write your answer to each question in the s	or graphs and diagrams e that you know what y	s only. vou have to d	o before sta	arting you
IFORMATION FOR CANDIDATES				1
The number of marks for each question is g the end of each question or part question.	jiven in brackets [ ] at	Qu.	Max.	Mark
	42.	1	6 11	
The total number of marks for this paper is		3	10	
		4	4	
			4	
		4	_	
		4	2	

SP (NH/CGW) T44415/6

\* CUP / T 4 4 4 1 5 \*

OCR is an exempt Charity

[Turn over

BLANK PAGE

# PLEASE DO NOT WRITE ON THIS PAGE

#### Answer all the questions.

London City Council are encouraging people to use buses instead of cars to get to work.
 The Council says this would improve air quality.



(a) A bus produces more air pollution than a car.

Which two statements **when put together** explain why travelling by bus improves air quality? Put ticks ( $\checkmark$ ) in the boxes next to the **two** correct answers.

	Each bus carries many people.	
	Many people need to arrive at work at the same time.	
	Many people travelling to work in cars make more total air pollutants.	
	Each bus makes many more journeys per day than each car.	[1]
_		

(b) Buses cause problems because their engines produce pollutants.

This is a list of pollutants and some of the problems that they cause.

Put ticks ( $\checkmark$ ) in the correct boxes to show the **problems caused** by each **pollutant**.

	problems caused		
pollutant			makes layer of dirt on buildings
sulfur dioxide	✓	1	
nitrogen oxides			
carbon particulates (tiny bits of solid in the air)			

[2]

(c) What other harmful pollutant do bus engines produce?

Put a tick ( $\checkmark$ ) in the box next to the correct answer.

carbon monoxide	
chlorine	
nitrogen	
pollen	

[1]

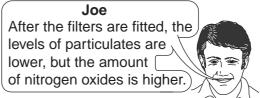
(d) Carbon particulates cause serious pollution problems. New buses are fitted with exhaust filters that remove particulates. Scientists test the pollutants that the buses produce before and after the filters are fitted.

The table shows how the pollutants change.

	sulfur dioxide	nitrogen oxides	particulates
change after filter is fitted	stays the same	increase	decrease

This is what the scientists say about the results.









(i)	Which scientist is describing <b>data</b> from the test?					
	Put a ring arou	nd the corre	ect answer.			
		Eve	Joe	Liz	Sab	[4]
						[1]
(ii)	Which scientists	are giving of	opinions?			
	Put a (ring) arou	nd each of	the <b>two</b> cor	rect answe	ers.	
		Eve	Joe	Liz	Sab	
						[1]
						[Total: 6]

5

**2** Bubbles of air stay trapped in the ice in Antarctica for thousands of years.

Scientists find out about the history of our atmosphere by drilling down into the ice and testing the air in the bubbles.



(a) This table shows the amounts of some of the gases in our atmosphere today.

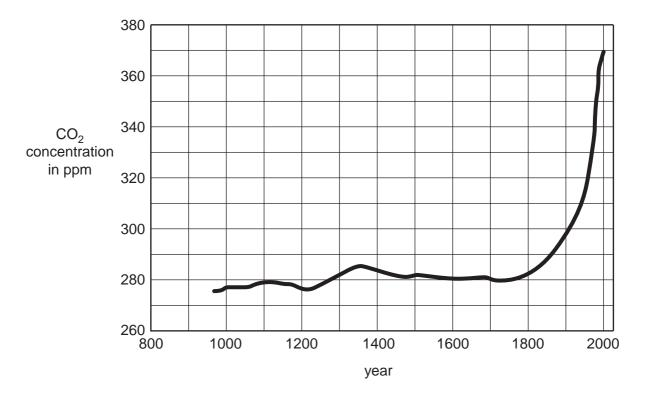
Complete the table by filling in the names of the gases.

Choose words from this list.

argon carbon	oxygen nitrogen
name of gas	percentage in atmosphere
	21%
	78%
	less than 1%
carbon dioxide	0.03%

[2]

(b) The graph shows how the concentration of carbon dioxide in our atmosphere has changed over the last thousand years.



(i) What does the graph show?

Put ticks ( $\checkmark$ ) in the boxes next to the **two** correct answers.

The concentration of carbon dioxide has risen steadily over the last thousand years.

There has been no decrease in carbon dioxide concentration over the last thousand years.

The concentration of carbon dioxide has increased very rapidly over the last 200 years.

Before 1800, there were only small changes in the concentration of carbon dioxide.

Carbon dioxide concentration increases as the population increases.

(ii) The change in the concentration of carbon dioxide over the last 100 years has happened for several reasons.

Put a tick ( $\checkmark$ ) in the correct box to show one of the **main** reasons for this change.

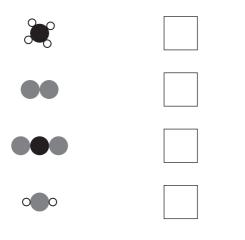
Farmers now use more artificial pesticides on their crops.	
Consumers use more plastic packaging.	
There are many more motor vehicles in the world.	
People use more aerosol sprays.	[1]
	- L -

(c) One way that carbon dioxide enters the atmosphere is by burning fossil fuels such as methane in power stations.

Methane reacts with oxygen when it burns to make carbon dioxide and water.

b	efore the reaction	after the reaction	
		0 <b>0</b> 0	+ missing molecule
(i)	Put a (ring) around a molecule of oxyg	gen in the diagram	above.
(ii)	Which molecule below is the missing r	molecule?	

Put a tick ( $\checkmark$ ) in the box next to the correct answer.



[1]

(d) Some of the carbon dioxide made in the power station is removed from our atmosphere by natural processes.

Which of these processes remove carbon dioxide?

Put ticks ( $\checkmark$ ) in the boxes next to the **three** correct answers.

	dissolving in rainwater		
	wind and cloud movement		
	dissolving in the sea		
	plant photosynthesis		
	animal respiration		[2]
(e)	Some power stations burn fuel oil.	Fuel oil and methane are hydrocarbons.	
	What molecules are formed when f	uel oil burns?	

Put a (ring) around each of the correct answers.

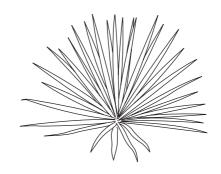
	water	oxygen	nitrogen	carbon dioxide
[2]			-	
[Total: 11]				

3 In Africa, ropes for use on boats are made from natural plant materials.

Some plants used to make rope include hemp, ramie, coir and sisal.









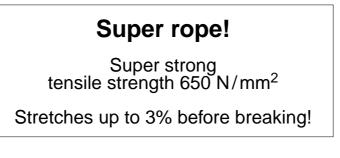
property of rope	hemp	ramie	coir	sisal
density in g/cm <sup>3</sup>	1.48	1.50	1.25	1.33
tensile strength in N/mm <sup>2</sup>	550–900	500	220	600–700
stiffness in kN/mm <sup>2</sup>	50	44	6	38
stretch before breaking in %	1.6	2	15–25	3
moisture absorption in %	7	12–17	10	11

- (a) A fisherman wants to buy a new rope. He compares ropes that are the same length and thickness.
  - (i) Which rope is the heaviest?

Put a (ring) around the correct answer.

[1]

(ii) This is the label from one of the ropes.

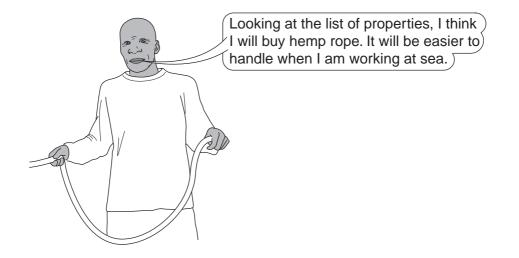


Which rope is the label from?

Put a (ring) around the correct answer.

coir	hemp	ramie	sisal	[1]
	-			

(iii) The fisherman chooses a rope.



Which two statements **when put together** explain why hemp ropes are easier to handle at sea?

Put ticks ( $\checkmark$ ) in the boxes next to the **two** correct answers.

Hemp ropes are stiffer than the other ropes.	
Hemp ropes do not absorb water as much as the other ropes.	
It is easier to handle light ropes.	
The rope needs to be wrapped around a holder on the boat.	
The ropes need to be very hardwearing.	[0]
	[4]

(b) Flax is another plant that can be used to make ropes.

A scientist tests samples of flax to find out its tensile strength.

These are the results.

sample	tensile strength in N/mm <sup>2</sup>
1	800
2	1500
3	900
4	1000
5	1100

(i) Why did the scientist repeat the test several times?

Put ticks ( $\checkmark$ ) in the boxes next to the **two** best reasons.

to use up all the sample	
to make it a fair test	
to practise the technique	
to check the reliability	
to calculate a best estimate	[2]
What is the range of tensile strength for this rope?	,
The range is from N/mm <sup>2</sup> to	N/mm <sup>2</sup> . [1]

(ii)

(iii) The scientist notices that there is a lot of variation between the measurements.

Why do the measurements vary?

Put ticks ( $\checkmark$ ) in the boxes next to the **two** best reasons.

Some of the rope was damp.	
Natural materials from plants vary widely in quality.	
The scientist has not calculated the mean.	
The scientist has not identified the outliers.	[2]

(c) In the UK, most ropes for use on boats are made from a synthetic polymer, poly(propene).
Why is poly(propene) a good material for making ropes?
Put a tick (✓) in the box next to the **best** reason.

Using poly(propene) saves crude oil.	
Waste poly(propene) rots away more easily than natural fibres.	
Poly(propene) is made from renewable resources.	
Poly(propene) is strong and waterproof.	[1]
	[']
	[Total: 10]

4 Eve investigates the properties of five types of polymer. She looks at nylon, poly(ethene), bakelite, PVC and melamine.

These are her results.


polymer	flexibility	effect of heat
nylon	flexible starts to melt at 213°C	
poly(ethene)	flexible	starts to melt at 110°C
bakelite	hard and brittle	starts to burn before it melts
PVC	flexible	starts to melt at 334 °C
melamine	hard and brittle	starts to burn before it melts

(a) (i) Which of the polymers has the weakest forces between its molecules?

Put a (ring) around the correct answer.

		nylon	poly(ethene)	bakelite	PVC	melamine	[1]
	(ii)	Which of th	ne polymers have	cross links bet	ween their m	olecules?	[1]
		Put a ring	) around each of t	he <b>two</b> correct a	answers.		
		nylon	poly(ethene)	bakelite	PVC	melamine	[4]
(b)	Co	mnlata tha s	entences. Choose	words from this	eliet		[1]
(6)	00						
			crude oil	natural fibres	metal	ores	
		hydro	gen carbo	n dioxide	carbon	hydroxide	
	Pol	y(ethene) is	a hydrocarbon po	olymer. It is made	e from molec	ules extracted	
	fror	n					
	Pol	y(ethene) cc	ontains atoms of .		and		
							[2]
							[Total: 4]

5 Joe is a farmer. He uses intensive farming methods to grow wheat crops on his farm.



Joe says, 'There are good reasons why I use intensive farming methods rather than organic.'

Which of the following statements are **benefits** of using intensive farming?

Put ticks ( $\checkmark$ ) in the boxes next to the **two** correct answers.

land produces more food per acre	
food is generally larger and free of pests	
chemical pesticides stay in the crops	
artificial fertilisers wash into local rivers	

[2]

[Total: 2]

#### 16

6 The diagram below shows a label from a milk shake.



(a) Each additive in the milk shake has a different purpose.

Draw a straight line from each type of **additive** to its **purpose**.

additive	purpose	
colouring	to make the ingredients mix together	
preservative	to make the milk shake look more attractive	
emulsifier	to prevent the growth of microbes	

(b) Some food additives have E numbers.

What does this tell the consumer?

Put ticks ( $\checkmark$ ) in the boxes next to the **two** correct answers.

The additives have passed a safety test.	
The additives are made artificially.	
The additives are completely safe.	
The additives are approved for use in the UK.	

[2]

[Total: 4]

[2]

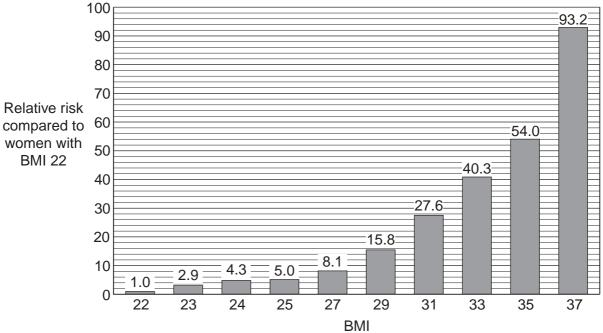
7 Body Mass Index (BMI) is a measure of whether or not a person is overweight. People with a BMI greater than 30 are obese (very overweight).

Scientists have carried out research to find out how a person's BMI affects the likelihood that they will have type 2 diabetes.

They studied women aged between 30 and 35.

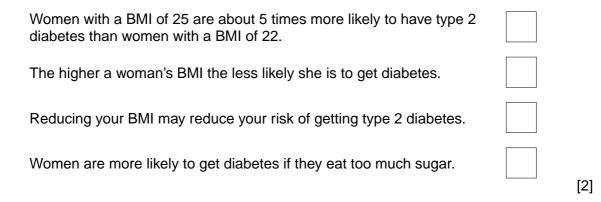
The recommended BMI for women in this age range is 22.

They produced a graph to show the **relative risk** of these women having diabetes **compared to** women with a BMI of 22.



(a) Which of the following statements can be made using **only** the information on the graph?

Put ticks ( $\checkmark$ ) in the boxes next to the **two** correct answers.



(b) Ann is 35 and has a BMI of 34. She does not have diabetes, but her mother and grandmother do.

She sees the graph and talks to her friend.



Her friend makes the following statements to try to make her feel better.

Which of the statements are true, and which are false?

Put a tick ( $\checkmark$ ) in the correct box for each statement.

	true	false
Your mother and grandmother having diabetes does not affect your risk of getting the disease.		
You are very active, so you are at less risk from diabetes.		
As you get older, you are less likely to get diabetes.		
The graph shows a correlation between groups of people.		
Individual women may not get diabetes even if they have a very high BMI.		
	1	1

[3]

[Total: 5]

## END OF QUESTION PAPER

BLANK PAGE

# PLEASE DO NOT WRITE ON THIS PAGE

### PLEASE DO NOT WRITE ON THIS PAGE

Permission to reproduce items where third-party owned material protected by copyright is included has been sought and cleared where possible. Every reasonable effort has been made by the publisher (OCR) to trace copyright holders, but if any items requiring clearance have unwittingly been included, the publisher will be pleased to make amends at the earliest possible opportunity.

OCR is part of the Cambridge Assessment Group. Cambridge Assessment is the brand name of University of Cambridge Local Examinations Syndicate (UCLES), which is itself a department of the University of Cambridge.