



A few good reasons to work with OCR

- You can enjoy the **freedom and excitement** of teaching qualifications which have been developed to help you inspire students of all abilities.
- We've built specifications **with you in mind**, using a clear and easy-to-understand format, making them straightforward for you to deliver.
- Our **clear and sensible assessment** approach means that exam papers and requirements are clearly presented and sensibly structured for you and your students.
- **Pathways for choice** we have the broadest range of qualifications and our GCSEs provide an ideal foundation for students to progress to more advanced studies and into the workplace.
- Working in partnership to support you together with teachers we've developed a range of practical help and support to save you time. We provide everything you need to teach our specifications with confidence and ensure your students get as much as possible from our qualifications.
- A personal service as well as providing you with lots of support resources, we're also here to help you with specialist advice, guidance and support for those times when you simply need a more individual service.

Here's how to contact us for specialist advice:

By phone: 0300 456 3142

By email: maths@ocr.org.uk

By online: http://answers.ocr.org.uk

By fax: 01223 552627

By post: Customer Contact Centre, OCR, Progress House, Westwood Business Park, Coventry CV4 8JQ

DON'T FORGET – you can download a copy of this specification and all our support materials at **www.ocr.org.uk/maths**

Contents

1. Intro	oduction to GCSE Applications of Mathematics	4
1.1	Overview of GCSE Applications of Mathematics	4
1.2	Key aspects of GCSE Applications of Mathematics	5
1.3	Guided learning hours	5
1.4	Aims and learning outcomes	5
1.5	Prior learning	5
2. Con	tent of GCSE Applications of Mathematics	6
2.1	Summary of GCSE Applications of Mathematics	6
2.2	Content – Foundation Tier – Unit A381/01	7
2.3	Content - Foundation Tier - Unit A382/01	18
2.4	Content – Higher Tier – Unit A381/02	28
2.5	Content - Higher Tier - Unit A382/02	40
3. Ass	essment of GCSE Applications of Mathematics	53
3.1	Overview of the assessment in GCSE Applications of Mathematics	53
3.2	Tiers	53
3.3	Assessment Objectives (AOs)	54
3.4	Grading and awarding grades	55
3.5	Grade descriptions	56
3.6	Quality of Written Communication	57
4. Sup	port for GCSE Applicatons of Mathematics	58
4.1	Free resources available from the OCR website	58
4.2	Training	58
4.3	OCR support services	58
5. Equ	ality and Inclusion in GCSE Applications of Mathematics	60
5.1	Equality Act Information relating to GCSE Applications of Mathematics	60
5.2	Arrangements for candidates with particular requirements	60
6. Adm	ninistration of GCSE Applications of Mathematics	61
6.1	Availability of assessment from 2014	61
6.2	Certification rules	61
6.3	Rules for re-taking a qualification	61
6.4	Making entries	62
6.5	Enquiries about results	62
6.6	Prohibited qualifications and classification code	63

7.	Othe	r information about GCSE Applications of Mathematics	64
	7.1	Overlap with other qualifications	64
	7.2	Progression from this qualification	64
	7.3	Avoidance of bias	64
	7.4	Regulatory requirements	64
	7.5	Language	64
	7.6	Spiritual, moral, ethical, social, legislative, economic and cultural issues	65
	7.7	Sustainable development, health and safety considerations and European developments, consistent with international agreements	65
	7.8	Key Skills	66
	7.9	ICT	66
	7.10	Citizenship	66

Introduction to GCSE Applications of Mathematics

1.1 Overview of GCSE Applications of Mathematics

Unit A381/01 Applications of Mathematics 1 (Foundation)

Written paper

1 hour

60 marks

40% of the qualification

Calculator permitted

Unit A381/02 Applications of Mathematics 1 (Higher)

Written paper

1 hour 15 mins

60 marks

40% of the qualification

Calculator permitted

AND

Or

Or

Unit A382/01 Applications of Mathematics 2 (Foundation)

Written paper

1 hour 30 mins

90 marks

60% of the qualification

Calculator permitted

Unit A382/02 Applications of Mathematics 2 (Higher)

Written paper

2 hours

90 marks

60% of the qualification

Calculator permitted

1.2 Key aspects of GCSE Applications of Mathematics

The broad objectives in designing the scheme have been to:

- Provide opportunities to access a Grade C in mathematics for all candidates.
- Encourage an awareness of the links between different areas within mathematics.
- Foster the development of the ability to reason logically and develop mathematical arguments.
- Provide, together with GCSE Methods in Mathematics, the best possible mathematics qualification offer currently available in the UK.

1.3 Guided learning hours

GCSE Applications of Mathematics requires 120-140 guided learning hours in total.

1.4 Aims and learning outcomes

The aims of this specification are to:

- Develop knowledge, skills and understanding of mathematical and statistical methods, techniques and concepts.
- Select and apply appropriate mathematics and statistics in everyday situations and contexts from the real-world.
- Use mathematics to represent, analyse and interpret financial information.
- Understand and use the statistical problem solving cycle.
- Acquire and use strategies for problem solving and modelling in context, understanding that models may need refining and that there may be more than one way to solve a problem.
- Interpret mathematical results and draw and justify conclusions that are relevant to the context.
- Communicate mathematical information in a variety of forms.

1.5 Prior learning

Candidates entering this course should have achieved a general educational level equivalent to National Curriculum Level 3, or an Entry 3 at Entry Level within the National Qualifications Framework.



Content of GCSE Applications of Mathematics

2.1 Summary of GCSE Applications of Mathematics

This specification comprises 2 mandatory units, Unit A381 and Unit A382, available at Foundation Tier and Higher Tier.

The content of Foundation Tier – Unit A381/01 and Unit A382/01 – is detailed in Sections 2.2 and 2.3. The content of Higher Tier – Unit A381/02 and Unit A382/02 – is detailed in Sections 2.4 and 2.5.

The content of GCSE Applications of Mathematics and Methods in Mathematics **together** cover the Key Stage 4 programme of study plus some additional content.

There is some overlap in content between GCSE Applications of Mathematics and GCSE Methods in Mathematics. There is some content that is additional to the programme of study that is unique to GCSE Applications of Mathematics.

This is indicated in the content (Sections 2.2 to 2.5) as follows:

- the content from the programme of study that is found in **both** GCSE Applications of Mathematics and Methods in Mathematics is shaded in grey
- the content from the programme of study that is found only in GCSE Applications of Mathematics is in plain text
- the content that is additional to the programme of study and is unique to GCSE Applications of Mathematics is in *italics*.

At both Foundation Tier and Higher Tier, the content listed for Unit A381 will **not** be the focus of a question for Unit A382. However, knowledge of it is assumed and may form part of the assessment for Unit A382.

The content for the Foundation Tier is subsumed in the content for the Higher Tier.

2.2 Content – Foundation Tier – Unit A381/01

F1A General problem solvi	ng skills	Notes and Examples
These skills should underpin	and influence the learning experiences of all candidates in mathematics. They are assessed	within this specification.
Solve problems using mathematical skills	Candidates should be able to:	
	a. select and use suitable problem solving strategies and efficient techniques to solve numerical problems;	
	b. identify what further information may be required in order to pursue a particular line of enquiry and give reasons for following or rejecting particular approaches;	
	 c. break down a complex calculation into simpler steps before attempting to solve it and justify their choice of methods; 	
	d. use notation and symbols correctly and consistently within a problem;	
	 e. use a range of strategies to create numerical representations of a problem and its solution; move from one form of representation to another in order to get different perspectives on the problem; 	
	f. interpret and discuss numerical information presented in a variety of forms;	
	g. present and interpret solutions in the context of the original problem;	
	h. review and justify their choice of mathematical presentation;	
	i. identify exceptional cases when solving problems;	
	j. show deduction in solving a problem;	
	k. recognise the importance of assumptions when deducing results; recognise the limitations of any assumptions that are made and the effect that varying those assumptions may have on the solution to a problem.	

F1B Number		Notes and Examples
Add, subtract, multiply and divide any number	Candidates should be able to:	
	 a. understand and use positive numbers and negative integers, both as positions and translations on a number line; 	
	b. add, subtract, multiply and divide integers and then any number;	
	c. multiply or divide any number by powers of 10;	
	d. multiply or divide any positive number by a number between 0 and 1;	
	e. multiply and divide by a negative number;	
	f. derive all positive integer complements to 100;	
	g. recall all multiplication facts to 10 × 10, and use them to derive quickly the corresponding division facts;	
	h. derive unknown facts from those they know;	
	i. add and subtract numbers with up to two decimal places;	
	 j. multiply and divide numbers with no more than one decimal place, using place value adjustments, factorisation and the commutative, associative, and distributive laws, where possible; 	
	k. add and subtract integers and decimals understanding where to position the decimal point;	
	I. perform a calculation involving division by a decimal (up to two decimal places).	

F1B Number		Notes and Examples
2. Approximate to a	Candidates should be able to:	
specified or appropriate degree of accuracy		(1) Write 13 066 using words and to the nearest 100.(2) Round 345·46 to the nearest
	b. estimate answers to problems involving decimals;	
	 use a variety of checking procedures, including working the problem backwards, and considering whether a result is of the right order of magnitude; 	integer, 1 decimal place and 2 significant figures.
	d. round to the nearest integer, to a given power of 10 ⁽¹⁾ , to any number of decimal places, specified or appropriate, and to any number of significant figures ⁽²⁾ ;	(3) Know that 3·5 on a calculator means 3·50 in money context and that 3·66666667 on a calculator is
	e. give solutions in the context of the problem to an appropriate degree of accuracy, interpreting the solution shown on a calculator display ⁽³⁾ , and recognising limitations on the accuracy of data and measurements;	a recurring decimal.
	f. understand the calculator display, knowing when to interpret the display ⁽³⁾ , when the display has been rounded by the calculator, and not to round during the intermediate steps of a calculation.	
3. Use calculators	Candidates should be able to:	
effectively and	a. use calculators effectively and efficiently(1);	(1) $\sqrt{7 \cdot 29}$, 1 · 6 ³
efficiently	b. know how to enter complex calculations and use function keys for reciprocals, squares and powers ⁽²⁾ ;	$(2) \frac{2 \cdot 6 - 0 \cdot 8}{0 \cdot 2} \sqrt[3]{6 \cdot 1^2 - 0 \cdot 81}$
	c. enter a range of calculations, including those involving measures.	

F1C Hierarchy of opera	tions	Notes and Examples
1. Hierarchy of	Candidates should be able to:	
operations	a. use brackets and the hierarchy of operations.	

F1D Factors, multiples	and primes	Notes and Examples
Factors, multiples and primes	Candidates should be able to: a. use the concepts and vocabulary of factor (divisor), multiple, common factor,	
	common multiple and prime number.	

F1E Fractions, decimals	and percentages	Notes and Examples
Calculate with fractions	Candidates should be able to:	
	a. calculate a given fraction of a given quantity, expressing the answer as a fraction;	
	b. express a given number as a fraction of another;	
	c. add and subtract fractions by writing them with a common denominator;	
	d. convert a simple fraction to a decimal;	
	e. multiply and divide a fraction by an integer and by a unit fraction;	
	f. understand unit fractions as multiplicative inverses.	
2. Order rational numbers	Candidates should be able to:	
	a. order integers;	
	b. order fractions;	
	c. order decimals.	
3. Understand equivalent	Candidates should be able to:	
fractions	a. understand equivalent fractions and simplify a fraction.	
4. Understand percentage	Candidates should be able to:	
	 a. understand that 'percentage' means 'number of parts per 100' and use this to compare proportions; 	
	b. know the fractions-to-percentage (or decimal) conversion of familiar simple fractions.	

F1E Fractions, decimals and percentages		Notes and Examples
5. Interpret fractions,	Candidates should be able to:	
decimals and	a. interpret percentage as the operator 'so many hundredths of';	(1) A 15% decrease in Y is calculated as 0⋅85 × Y.
percentages as operators	b. convert between fractions, decimals and percentages;	
operatore	c. understand the multiplicative nature of percentages as operators ⁽¹⁾ .	
6. Proportional change	Candidates should be able to:	
	a. find proportional change using fractions, decimals and percentages;	
	b. understand and use direct proportion.	

F1F Indices and surds		Notes and Examples
1. Indices in common use	Candidates should be able to:	
	 a. use the terms 'square', 'positive square root', 'negative square root', 'cube' and 'cube root'; 	
	 b. recall integer squares from 11 × 11 to 15 × 15 and the corresponding square roots; 	
	c. recall the cubes of 2, 3, 4, 5 and 10.	
2. Use index notation	Candidates should be able to:	
	a. use index notation for squares, cubes and powers of 10;	
	b. use index notation for simple positive integer powers;	
	c. use index laws for multiplication and division of integer powers.	

F1G Measures		Notes and Examples
Solve real-life problems involving measures	Candidates should be able to:	
	 a. interpret scales on a range of measuring instruments, and recognise the inaccuracy of measurements; 	(1) Given a picture of a building and an adult man, estimate the height
	b. convert measurements from one unit to another;	of the building in metres. (2) How far do you go travelling at 40mph for 3 hours? (3) Use bearings to specify direction.
	c. make sensible estimates of a range of measures in everyday settings ⁽¹⁾ .	
	 d. understand and use compound measures (including speed⁽²⁾ and density) in familiar contexts; 	
	e. understand and use bearings ⁽³⁾ ;	
	 f. measure and draw lines correct to the nearest millimetre and angles correct to the nearest degree. 	

F1H Coordinates		Notes and Examples
1. Use the conventions for	Candidates should be able to:	
coordinates in the plane	a. use the conventions for coordinates in the plane; plot points in all four quadrants;	
	 b. understand that one coordinate identifies a point on a number line and two coordinates identify a point in a plane, using the terms '1D' and '2D'; 	
	c. use axes and coordinates to specify points in all four quadrants;	
	d. locate points with given coordinates.	

F1I Formulae		Notes and Examples
1. Derive a formula,	Candidates should be able to:	
substitute numbers into a formula	 a. use formulae from mathematics and other subjects expressed initially in words and then using letters and symbols; 	Formulae for area of a parallelogram, area enclosed by
	b. substitute numbers into a formula;	a circle, volume of a prism.
	c. derive a formula.	Wage earned = hours worked × rate per hour.

F1J Linear equations		Notes and Examples
Manipulate algebraic	Candidates should be able to:	
expressions	a. understand that the transformation of algebraic expressions obeys and generalises the rules of arithmetic;	
	b. manipulate algebraic expressions by collecting like terms, by multiplying a single term over a bracket, and by taking out common factors.	
2. Set up and solve simple	Candidates should be able to:	
equations	a. set up simple equations ⁽¹⁾ ;	(1) Richard is x years, Julie is twice as old and
	b. solve simple equations by transforming both sides in the same way;	their combined age is 24 years. Write an equation to show this information.
	c. solve linear equations, with integer coefficients, in which the unknown appears on either side or on both sides of the equation.	
3. Plot graphs of simple equations	Candidates should be able to:	
	a. recognise and plot equations that correspond to straight line graphs in the coordinate plane.	

F1K Angles and properti	es of shapes	Notes and Examples
1. Lines and angles	Candidates should be able to:	
	 a. recall and use properties of angles at a point, angles at a point on a straight line (including right angles), perpendicular lines, and opposite angles at a vertex; 	
	 b. distinguish between acute, obtuse, reflex and right angles; estimate the size of an angle in degrees; 	
	c. distinguish between lines and line segments;	
	d. use parallel lines, alternate angles and corresponding angles;	
	e. understand the consequent properties of parallel and intersecting lines, triangles (including a proof that the angle sum of a triangle is 180°) and parallelograms.	
2. Properties of shapes	Candidates should be able to:	
	a. use angle properties of equilateral, isosceles and right-angled triangles;	
	b. recall the essential properties and definitions of special types of quadrilateral, including square, rectangle, parallelogram, trapezium, kite and rhombus;	
	c. classify quadrilaterals by their geometric properties;	
	d. distinguish between centre, radius, chord, diameter, circumference, tangent, arc, sector and segment;	
	e. understand that inscribed regular polygons can be constructed by equal division of a circle;	
	f. recognise reflection and rotation symmetry of 2D shapes.	
Congruence and similarity	Candidates should be able to:	
	a. understand congruence;	
	 b. understand similarity and the relationship between lengths and angles in similar figures. 	

F1L Area and volume		Notes and Examples
1. Perimeter, area and	Candidates should be able to:	
volume	a. find areas of rectangles, recalling the formula, understanding the connection to counting squares and how it extends this approach;	Could involve inverse calculations - find the length of a side given the
	b. find the area of a parallelogram and a triangle;	area and the other side.
	c. calculate perimeters and areas of shapes made from triangles and rectangles.	

2.3 Content - Foundation Tier - Unit A382/01

F2A General problem solvi	ng skills	Notes and Examples
These skills should underpin	and influence the learning experiences of all candidates in mathematics. They are assessed	within this specification.
1. Solve problems using	Candidates should be able to:	
mathematical skills	a. select and use suitable problem solving strategies and efficient techniques to solve numerical problems;	
	b. identify what further information may be required in order to pursue a particular line of enquiry and give reasons for following or rejecting particular approaches;	
	 c. break down a complex calculation into simpler steps before attempting to solve it and justify their choice of methods; 	
	d. use notation and symbols correctly and consistently within a problem;	
	 e. use a range of strategies to create numerical representations of a problem and its solution; move from one form of representation to another in order to get different perspectives on the problem; 	
	f. interpret and discuss numerical information presented in a variety of forms;	
	g. present and interpret solutions in the context of the original problem;	
	h. review and justify their choice of mathematical presentation;	
	i. identify exceptional cases when solving problems;	
	j. show deduction in solving a problem;	
	k. recognise the importance of assumptions when deducing results; recognise the limitations of any assumptions that are made and the effect that varying those assumptions may have on the solution to a problem.	

F2B Number		Notes and Examples
1. Add, subtract, multiply	Candidates should be able to:	
and divide any number	 a. understand and use positive numbers and negative integers, both as positions and translations on a number line; 	
	b. add, subtract, multiply and divide integers and then any number;	
	c. multiply or divide any number by powers of 10;	
	d. multiply or divide any positive number by a number between 0 and 1;	
	e. multiply and divide by a negative number;	
	f. recall all positive integer complements to 100;	
	 g. recall all mulitiplication facts to 10 × 10, and use them to derive quickly the corresponding divison facts; 	
	h. derive unknown facts from those they know;	
	i. add and subtract numbers with up to two decimal places;	
	j. multiply and divide numbers with no more that one decimal place, using place value adjustments, factorisation and the commutative, associative, and distributive laws, where possible;	
	 k. add and subtract integers and decimals understanding where to position the decimal point; 	
	 perform a calculation involving division by a decimal (up to two decimal places) by transforming it to a calculation involving division by an integer. 	
2. Use calculators	Candidates should be able to:	
effectively and efficiently	a. use calculators effectively and efficiently;	
emolently	 know how to enter complex caclulations and use function keys for reciprocals, squares and powers; 	
	c. enter a range of calculations including those involving statistics.	

	F2C Hierarchy of operatio	ns	Notes and Examples
ı	1. Hierarchy of operations	Candidates should be able to:	
		 a. understand and use number operations and the relationships between them, including inverse operations. 	

F2D Ratio		Notes and Examples
1. Divide a quantity in a	Candidates should be able to:	
given ratio	a. divide a quantity in a given ratio ⁽¹⁾ ;	(1) Divide £120 in the ratio 3:7.
	 b. determine the original quantity by knowing the size of one part of the divided quantity; 	(2) 8 calculators cost £59·52. How much do 3 calculators cost?
	c. solve word problems about ratio, including using informal strategies and the unitary method of solution ⁽²⁾ .	

F2E Financial and busine	ss applications	Notes and Examples
1. Financial and business	Candidates should be able to:	
applications	 a. carry out calculations relating to enterprise, saving and borrowing, appreciation and depreciation; 	
	 b. use mathematics in the context of personal and domestic finance including loan repayments, budgeting, exchange rates and commissions; 	
	c. use spreadsheets to model financial, statistical and other numerical situations;	
	d. construct and use flow charts.	J

F2F Coordinates		Notes and Examples
Use the conventions for coordinates in the plane	Candidates should be able to: a. given the coordinates of the points A and B, find coordinate of the midpoint of the line segment AB;	
	b. given the coordinates of the points A and B, find the length of AB.	J

F2G Linear inequalities		Notes and Examples
1. Set up and solve	Candidates should be able to:	
simple inequalities	a. set up linear inequalities in one variable;	
	b. solve simple inequalities by transforming both sides in the same way;	
	c. solve simple linear inequalities in one variable and represent the solution on a number line.	

F2H Functions and grap	hs	Notes and Examples
1. Functions from real life	Candidates should be able to:	
	a. find and interpret gradients and intercepts of straight line graphs in practical contexts;	(1) Linear functions only required.
	b. construct linear functions from real life problems and plot their corresponding graphs ⁽¹⁾ ;	(2) These may intersect.
	 c. discuss, plot and interpret graphs (which may be non-linear) modelling real situations, including journeys/travel graphs⁽²⁾; 	
	d. recognise and use graphs that illustrate direct proportion.	

F2I Algebraic manipulat	tion	Notes and Examples
1. Use trial and	Candidates should be able to:	
improvement to solve equations	 a. find approximate solutions of equations using graphical methods and systematic trial and improvement. 	

F2J Estimate areas		Notes and Examples
1. Estimate areas	Candidates should be able to:	
	a. estimate areas of irregular shapes ⁽¹⁾ ;	(1) Estimate the area of a leaf drawn
	b. estimate areas bounded by straight lines.	on a centimetre grid.

F2K Pythagoras in 2D		Notes and Examples
Use Pythagoras' theorem	Candidates should be able to:	
	a. understand, recall and use Pythagoras' theorem to solve simple cases in 2D.	

F2L Area and volume		Notes and Examples
Perimeter, area (including circles), and volume	Candidates should be able to:	
	 a. find circumferences of circles and areas enclosed by circles, recalling relevant formulae; 	
	 find volumes of cuboids, recalling the formula and understanding the connection to counting cubes and how it extends this approach; 	
	c. calculate volumes of right prisms and of shapes made from cubes and cuboids.	
2. Use 2D representations	Candidates should be able to:	(1) Cube, cuboid and simple pyramids.
of 3D shapes	a. explore the geometry of cuboids (including cubes) and objects made from cuboids;	
	 b. use 2D representations of 3D objects; analyse 3D objects through 2D projections (including plan and elevation) and cross-sections; 	
	c. draw nets of 3D objects ⁽¹⁾ ;	
	 d. construct nets of cubes, regular tetrahedra, square-based pyramids and other 3D shapes from given information. 	

F2M Constructions		Notes and Examples
Draw triangles and other	Candidates should be able to:	
2D shapes using a ruler and protractor	a. draw triangles and other 2D shapes using a ruler and protractor, given information about their side lengths and angles ⁽¹⁾ .	(1) Use ruler and protractor to construct triangle ABC with AB = 5cm, BC = 6cm and angle ABC = 30°.
2. Use straight edge and a	Candidates should be able to:	
pair of compasses to do constructions	 a. use straight edge and a pair of compasses to do standard constructions⁽¹⁾, including: i. an equilateral triangle with a given side; ii. the midpoint and perpendicular bisector of a line segment⁽²⁾; iii. the perpendicular from a point to a line, the perpendicular from a point on a line; iv. the bisector of an angle⁽³⁾. 	 (1) Use ruler and a pair of compasses to construct a triangle with sides 4cm, 8cm and 9cm. (2) Construct the locus of points equidistant from P and Q. (3) Construct the locus of points
3. Construct loci	Candidates should be able to:	equidistant from AB and BC.
	a. find loci, by reasoning to produce shapes and paths.	A region bound by a circle and an intersecting line.

F2N Maps		Notes and Examples
1. Maps and scale drawings	Candidates should be able to:	
	a. use and interpret maps and scale drawings.	J

F2O Statistics and probability		Notes and Examples
Understand and use	Candidates should be able to:	
statistical problem	a. carry out each of the four aspects of the handling data cycle to solve problems:	
solving process/handling data cycle	 i. specify the problem and plan: formulate questions in terms of the data needed, and consider what inferences can be drawn from the data; decide what data to collect (including sample size and data format) and what statistical analysis is needed; 	
	ii. collect data from a variety of suitable sources, including experiments and surveys, and primary and secondary sources;	
	iii. process and represent the data: turn the raw data into usable information that gives insight into the problem;	
	iv. interpret and discuss the data: answer the initial question by drawing conclusions from the data.	
2. Experimenting	Candidates should be able to:	
	 a. understand that when a statistical experiment or survey is repeated there will usually be different outcomes, and that increasing sample size generally leads to better estimates of probability and population characteristics. 	
3. Collecting	Candidates should be able to:	
	a. design an experiment or survey, identifying possible sources of bias;	
	b. design data-collection sheets distinguishing between different types of data;	
	c. extract data from publications, charts, tables and lists;	
	d. design, use and interpret two-way tables for discrete and grouped data.	

F2O Statistics and pro	bability	Notes and Examples
4. Processing	Candidates should be able to:	
	a. draw and interpret charts and diagrams for categorical data including bar charts, pie charts and pictograms;	
	 b. produce and interpret diagrams for ungrouped discrete numerical data, including vertical line charts and stem and leaf diagrams; 	
	c. calculate median, mean, range, mode and modal class;	
	d. find the median for large, ungrouped, data sets.	
5. Interpreting	Candidates should be able to:	
	a. look at data to find patterns and exceptions;	
	b. interpret a wide range of graphs and diagrams and draw conclusions;	
	c. interpret social statistics including index numbers and survey data;	
	d. compare distributions and make inferences;	
	e. use the shapes of distributions and measures of average and range.	
6. Using charts and	Candidates should be able to:	
correlation	a. draw and interpret scatter graphs;	
	 b. recognise correlation and draw and/or use lines of best fit by eye, understanding and interpreting what these represent, and appreciating that correlation does not imply causality; 	
	c. work with time series including their graphical representation.	

F2O Statistics and prol	pability	Notes and Examples	
7. Probability and risk	Candidates should be able to:		
	a. understand and use the vocabulary of probability ⁽¹⁾ and the probability scale ⁽²⁾ ;	(1) Use impossible, certain, evens,	
	b. understand and use theoretical models for probabilities including the model of equally likely outcomes;	likely, unlikely. (2) Associate 0, 0·5, 1 with impossible, evens and certain and position events on a	
	c. understand and use estimates of probability from relative frequency;		
	d. use probability to estimate risk and make a decision about a course of action(3).	probability scale.	
		(3) Consider insurance protection for washing machine breakdown.	

2.4 Content – Higher Tier – Unit A381/02

H1A General problem solving skills Notes and Examples

These skills should underpin and influence the learning experiences of all candidates in mathematics. They will be assessed within this specification.

1.	Solve	problem	ns using
	mathe	matical	skills

Candidates should be able to:

- a. select and use suitable problem solving strategies and efficient techniques to solve numerical problems;
- b. identify what further information may be required in order to pursue a particular line of enquiry and give reasons for following or rejecting particular approaches;
- c. break down a complex calculation into simpler steps before attempting to solve it and justify their choice of methods;
- d. use notation and symbols correctly and consistently within a problem;
- e. use a range of strategies to create numerical representations of a problem and its solution; move from one form of representation to another in order to get different perspectives on the problem;
- f. interpret and discuss numerical information presented in a variety of forms;
- g. present and interpret solutions in the context of the original problem;
- h. review and justify their choice of mathematical presentation;
- i. identify exceptional cases when solving problems;
- j. show deduction in solving a problem;
- k. recognise the importance of assumptions when deducing results; recognise the limitations of any assumptions that are made and the effect that varying those assumptions may have on the solution to a problem.

H1B Number		Notes and Examples
Add, subtract, multiply and divide any number	Candidates should be able to:	
	 a. understand and use positive numbers and negative integers, both as positions and translations on a number line; 	
	b. add, subtract, multiply and divide integers and then any number;	
	c. multiply or divide any number by powers of 10;	
	d. multiply or divide any positive number by a number between 0 and 1;	
	e. multiply and divide by a negative number;	
	f. recall all positive integer complements to 100;	
	 g. recall all multiplication facts to 10 × 10, and use them to derive quickly the corresponding division facts; 	
	h. derive unknown facts from those they know;	
	i. add and subtract numbers with up to two decimal places;	
	 j. multiply and divide numbers with no more than one decimal place, using place value adjustments, factorisation and the commutative, associative, and distributive laws, where possible; 	
	 k. add and subtract integers and decimals understanding where to position the decimal point; 	
	I. perform a calculation involving division by a decimal (up to two decimal places).	

H1B Number		Notes and Examples
2. Approximate to a	Candidates should be able to:	
specified or appropriate degree of accuracy	 a. use their previous understanding of integers and place value to deal with arbitrarily large positive numbers; 	
	b. estimate answers to problems involving decimals;	
	 use a variety of checking procedures, including working the problem backwards, and considering whether a result is of the right order of magnitude; 	
	 d. round to the nearest integer, to a given power of 10, to any number of decimal places, specified or appropriate, and to any number of significant figures; 	
	 e. give solutions in the context of the problem to an appropriate degree of accuracy, and interpreting the solution shown on a calculator display, and recognising limitations on the accuracy of data and measurements; 	
	f. understand the calculator display, knowing when to interpret the display, when the display has been rounded by the calculator, and not to round during the intermediate steps of a calculation.	
3. Use calculators	Candidates should be able to:	
effectively and efficiently.	a. use calculators effectively and efficiently;	
	 know how to enter complex calculations and use function keys for reciprocals, squares and powers; 	
	c. enter a range of calculations;	
	d. use an extended range of function keys, including trigonometrical functions.	

H1C Hierarchy of operations		Notes and Examples
Hierarchy of operations	Candidates should be able to:	
	a. use brackets and the hierarchy of operations.	
H1D Factors, multiples ar	nd primes	Notes and Examples
H1D Factors, multiples and primes	nd primes Candidates should be able to:	Notes and Examples

H1E Fractions, decimals and	d percentages	Notes and Examples
Calculate with fractions	Candidates should be able to:	
	a. calculate a given fraction of a given quantity, expressing the answer as a fraction;	
	b. express a given number as a fraction of another;	
	c. add and subtract fractions by writing them with a common denominator;	
	d. convert a simple fraction to a decimal;	
	e. multiply and divide a fraction by an integer and by a unit fraction;	
	f. understand and use unit fractions as multiplicative inverses.	
2. Order rational numbers	Candidates should be able to:	
	a. order integers;	
	b. order fractions;	
	c. order decimals.	
Understand equivalent fractions	Candidates should be able to:	
	a. understand equivalent fractions and simplify a fraction.	
4. Understand percentage	Candidates should be able to:	
	 a. understand that 'percentage' means 'number of parts per 100' and use this to compare proportions; 	
	b. know the fraction-to-percentage (or decimal) conversion of familiar simple fractions.	

H1E Fractions, decimals	and percentages	Notes and Examples
5. Interpret fractions, decimals and percentages as operators	Candidates should be able to:	
	a. interpret percentage as the operator 'so many hundredths of';	
	b. convert between fractions, decimals and percentages;	
	c. understand the multiplicative nature of percentages as operators;	
	d. understand and use repeated percentage change;	
	e. solve reverse percentage problems.	
6. Proportional change	Candidates should be able to:	(1) 5 books cost £23·50, find the cost of 3 books; foreign currency conversion; recipes; best value for money problems.
	a. find proportional change using fractions, decimals and percentages ⁽¹⁾ ;	
	b. understand and use direct and indirect proportion;	
	c. use repeated proportional change.	

H1F Indices and surds		Notes and Examples
1. Indices in common use	Candidates should be able to:	
	a. use the terms 'square', 'positive square root', 'negative square root', 'cube' and 'cube root';	
	b. recall integer squares from 11 × 11 to 15 × 15 and the corresponding square roots;	
	c. recall the cubes of 2, 3, 4, 5 and 10.	
2. Index notation	Candidates should be able to:	
	a. use index notation for squares, cubes and powers of 10;	
	b. use index notation for simple positive integer powers;	
	c. use index laws for multiplication and division of integer powers;	
	 d. use index laws to simplify, and calculate the value of, numerical expressions involving multiplication and division of integer, fractional and negative powers; 	
	e. know that that n^0 = 1; understand that the inverse operation of raising a positive number to power n is raising the result of this operation to power $1/n$;	
	f. know that $n^{-1} = 1/n$ (undefined for $n = 0$), and that $n^{1/2} = \sqrt{n}$ and $n^{1/3} = \sqrt[3]{n}$ for any positive number n .	

H1G Measures		Notes and Examples
1. Solve real-life	Candidates should be able to:	
problems involving measures	 a. interpret scales on a range of measuring instruments, and recognise the inaccuracy of measurements; 	(1) Given a picture of a building and an adult man, estimate the height of the building in metres.(2) How far do you go travelling at 40mph for 3 hours?
	b. convert measurements from one unit to another;	
	c. make sensible estimates of a range of measures in everyday settings ⁽¹⁾ ;	
	d. understand and use compound measures (including speed ⁽²⁾ and density) in familiar and unfamiliar contexts;	(3) Use bearings to specify direction.
	e. understand and use bearings ⁽³⁾ .	

H1H Coordinates		Notes and Examples
1. Use the conventions for	Candidates should be able to:	
coordinates in the plane	a. use the conventions for coordinates in the plane; plot points in all four quadrants;	
	 understand that one coordinate identifies a point on a number line, two coordinates identify a point in a plane and three coordinates identify a point in space, using the terms '1D', '2D' and '3D'; 	
	c. use axes and coordinates to specify points in all four quadrants;	
	d. locate points with given coordinates.	

H1I Formulae		Notes and Examples
1. Derive a formula,	Candidates should be able to:	
substitute numbers into a formula	 a. use formulae from mathematics and other subjects expressed initially in words and then using letters and symbols; 	
	b. substitute numbers into a formula;	
	c. derive a formula.	

H1J Linear equations		Notes and Examples
Manipulate algebraic	Candidates should be able to:	
expressions	a. understand that the transformation of algebraic expressions obeys and generalises the rules of arithmetic;	
	 b. manipulate algebraic expressions by collecting like terms, by multiplying a single term over a bracket, and by taking out common factors. 	
2. Set up and solve simple	Candidates should be able to:	
equations	a. set up simple equations ⁽¹⁾ ;	(1) Richard is x years, Julie is twice as old and their combined age is 24 years. Write an equation to show this information.
	 b. solve simple equations by using inverse operations or by transforming both sides in the same way; 	
	c. solve linear equations in which the unknown appears on either side or on both sides of the equation.	
3. Plot graphs of simple	Candidates should be able to:	
equations	a. recognise and plot equations that correspond to straight line graphs in the coordinate plane.	
4. Simultaneous equations	Candidates should be able to:	
in two unknowns	a. set up and solve linear simultaneous equations in two unknowns.	

H1K Angles and properties of shapes		Notes and Examples
1. Lines and angles	Candidates should be able to:	
	 a. recall and use properties of angles at a point, angles at a point on a straight line (including right angles), perpendicular lines, and opposite angles at a vertex; 	
	 b. distinguish between acute, obtuse, reflex and right angles; estimate the size of an angle in degrees; 	
	c. distinguish between lines and line segments;	
	d. use parallel lines, alternate angles and corresponding angles;	
	e. understand the consequent properties of parallel and intersecting lines, triangles (including a proof that the angle sum of a triangle is 180°) and parallelograms.	
2. Properties of shapes	Candidates should be able to:	
	a. use angle properties of equilateral, isosceles and right-angled triangles;	
	 b. recall the essential properties and definitions of special types of quadrilateral, including square, rectangle, parallelogram, trapezium, kite and rhombus; 	
	c. classify quadrilaterals by their geometric properties;	
	d. distinguish between centre, radius, chord, diameter, circumference, tangent, arc, sector and segment;	
	e. understand that inscribed regular polygons can be constructed by equal division of a circle;	
	f. recognise reflection and rotation symmetry of 2D shapes.	
3. Congruence and	Candidates should be able to:	
similarity	a. understand congruence;	
	b. understand similarity and the relationship between lengths, areas and volumes in similar figures.	

H1L Area and volume		Notes and Examples
1. Perimeter, area and	Candidates should be able to:	
volume	 a. find areas of rectangles, recalling the formula, understanding the connection to counting squares and how it extends this approach; 	Could involve inverse calculations - find the length of a side given the area and
	b. find the area of a parallelogram and a triangle;	the other side.
	c. calculate perimeters and areas of shapes made from triangles and rectangles.	

2.5 Content - Higher Tier - Unit A382/02

H2A General problem solv	ring skills	Notes and Examples
These skills should underpir	n and influence the learning experiences of all candidates in mathematics. They are asses	ssed within this specification.
1. Solve problems using	Candidates should be able to:	
mathematical skills	 a. select and use suitable problem solving strategies and efficient techniques to solve numerical problems; 	
	 b. identify what further information may be required in order to pursue a particular line of enquiry and give reasons for following or rejecting particular approaches; 	
	 c. break down a complex calculation into simpler steps before attempting to solve it and justify their choice of methods; 	
	d. use notation and symbols correctly and consistently within a problem;	
	 e. use a range of strategies to create numerical representations of a problem and its solution; move from one form of representation to another in order to get different perspectives on the problem; 	
	f. interpret and discuss numerical information presented in a variety of forms;	
	g. present and interpret solutions in the context of the original problem;	
	h. review and justify their choice of mathematical presentation;	
	i. identify exceptional cases when solving problems;	
	j. show deduction in solving a problem;	
	k. recognise the importance of assumptions when deducing results; recognise the limitations of any assumptions that are made and the effect that varying those assumptions may have on the solution to a problem.	

H2B Number		Notes and Examples
1. Add, subtract, multiply	Candidates should be able to:	
and divide any number	 a. understand and use positive numbers and negative integers, both as positions and translations on a number line; 	
	b. add, subtract, multiply and divide integers and then any number;	
	c. multiply or divide any number by powers of 10;	
	d. multiply or divide any positive number by a number between 0 and 1;	
	e. multiply and divide by a negative number;	
	f. recall all positive integer complements to 100;	
	 g. recall all multiplication facts to 10 × 10, and use them to derive quickly the corresponding division facts; 	
	h. derive unknown facts from those they know;	
	i. add and subtract numbers with up to two decimal places;	
	 j. multiply and divide numbers with no more than one decimal place, using place value adjustments, factorisation and the commutative, associative, and distributive laws, where possible; 	
	 k. add and subtract integers and decimals understanding where to position the decimal point; 	
	 perform a calculation involving division by a decimal (up to two decimal places) by transforming it to a calculation involving division by an integer. 	

H2B Number		Notes and Examples
effectively and	Candidates should be able to:	
	a. use calculators effectively and efficiently;	
efficiently	 know how to enter complex calculations and use function keys for reciprocals, squares and powers; 	
	c. enter a range of calculations, including those involving measures and statistics;	
	d. use an extended range of function keys, including trigonometrical and statistical functions.	

H2C Use upper and lower bounds		Notes and examples
Understand and use upper and lower bounds	Candidates should be able to: a. use calculators, or written methods, to calculate the upper and lower bounds of calculations.	(1) A book weighs 1·7kg, correct to the nearest 0·1kg. What is the maximum weight of 12 of these books?

Н	H2D Hierarchy of operations		Notes and Examples
1	. Hierarchy of operations	Candidates should be able to:	
		 a. understand and use number operations and the relationships between them, including inverse operations. 	

H2E Ratio		Notes and Examples
1. Divide a quantity in a	Candidates should be able to:	
given ratio	a. divide a quantity in a given ratio ⁽¹⁾ ;	(1) Divide £120 in the ratio 3:7.
	b. determine the original quantity by knowing the size of one part of the divided quantity;	(2) 8 calculators cost £59·52. How much do 3 calculators cost?
	c. solve word problems about ratio, including using informal strategies and the unitary method of solution ⁽²⁾ .	

H2F Indices and surds		Notes and Examples
Exponential growth and	Candidates should be able to:	
decay	a. understand exponential growth and decay, its relationship with repeated proportional change and financial and scientific applications.	

H2G Standard index form		Notes and Examples
1. Standard index form	Candidates should be able to:	
	a. use and express standard index form expressed in conventional notation and on a calculator display;	
	b. calculate with standard index form;	
	c. convert between ordinary and standard index form representations, converting to standard index form to make sensible estimates for calculations involving multiplication and/or division.	

H2H Financial and busin	ess applications	Notes and Examples
1. Financial and business	Candidates should be able to:	
applications	 a. carry out calculations relating to enterprise, saving and borrowing, appreciation and depreciation; 	
	b. use mathematics in the context of personal and domestic finance including loan repayments, budgeting, exchange rates and commissions;	
	c. use speadsheets to model financial, statistical and other numerical situations;	
	d. construct and use flowcharts;	
	e. understand AER (annual equivalent rate), RPI (retail prices index) and CPI (consumer price index).	

H2I Coordinates		Notes and Examples
1. Use the conventions	Candidates should be able to:	
for coordinates in the plane	 a. given the coordinates of the points A and B, find coordinates of the midpoint of the line segment AB; 	
	b. given the coordinates of the points A and B, find the length of AB.	

H2J Linear inequalities		Notes and Examples
1. Set up and solve	Candidates should be able to:	
simple inequalities	a. set up linear inequalities in one or two variables;	
	b. solve simple inequalities by transforming both sides in the same way;	
	c. represent the solution set on a number line or suitable diagram.	

H2K Linear programmi	ng	Notes and Examples
1. Set up and solve	Candidates should be able to:	
problems in linear programming	a. set up and solve problems in linear programming, finding optimal solutions.	

H2L Functions and graph	is	Notes and Examples
1. Functions from real life	Candidates should be able to:	
	 a. find and interpret gradients and intercepts of straight line graphs in practical contexts; 	
	 b. construct linear, quadratic and other functions from real life problems and plot their corresponding graphs; 	(1) May include distance time graphs, mobile phone charges, electricity bills.
	c. discuss, plot and interpret graphs (which may be non-linear or periodic) modelling real situations, including journeys/travel graphs ⁽¹⁾ ;	
	d. recognise and use graphs that illustrate direct and inverse proportion;	electricity bills.
	e. interpret the gradient at a point on a curve as a rate of change.	

H2M Algebraic manipulati	ion	Notes and Examples
1. Use trial and	Candidates should be able to:	
improvement to solve equations	a. find approximate solutions of equations using graphical methods and systematic trial and improvement ⁽¹⁾ .	(1) $x^3 = x - 900$; $1/x = x^2 - 5$

H2N Estimate areas		Notes and Examples
1. Estimate areas	Candidates should be able to:	
	a. estimate areas of irregular shapes ⁽¹⁾ ;	(1) Estimate the area of a leaf drawn
	b. estimate areas under curves.	on a centimetre grid.

H2O Pythagoras in 2D and 3	BD	Notes and Examples
1. Use Pythagoras' theorem	Candidates should be able to:	
	a. understand, recall and use Pythagoras' theorem to solve simple cases in 2D;	
	b. use Pythagoras' theorem to calculate lengths in three dimensions;	
	c. use Pythagoras' theorem in 3D contexts.	

H2P Angles and properties	H2P Angles and properties of shapes	
Congruence and similarity	Candidates should be able to: a. understand similarity and the relationship between lengths, areas and volumes in similar figures.	A carton of yoghurt holds 100ml. A similar carton is 1.5 times as tall. How much yoghurt does it hold?

H2Q Area and volume		Notes and Examples
1. Perimeter, area	Candidates should be able to:	
(including circles), and volume	a. find circumferences of circles and areas enclosed by circles ⁽¹⁾ , recalling relevant formulae;	(1) Could involve semicircles, and inverse problems e.g. find the
	b. calculate volumes of right prisms and of shapes made from cubes and cuboids;	diameter if the circumference is 60cm.
	c. calculate the lengths of arcs and the areas of sectors of circles ⁽²⁾ ;	(2) Calculate the arc length of the
	 d. solve problems involving perimeter, surface areas and volumes of prisms, pyramids, cylinders, cones and spheres⁽³⁾; 	sector of a circle radius 5cm subtended by an angle of 65°.
	e. solve mensuration problems involving more complex shapes and solids, including segments of circles and frustums of cones ⁽⁴⁾ .	(3) Calculate the volume of a sphere of radius 1.5cm.
		(4) A cone is 20cm high and has a base radius of 12cm. The top 15cm of the cone is removed. Find the volume of the remaining frustum.
2. Use 2D representations	Candidates should be able to:	
of 3D shapes	a. explore the geometry of cuboids (including cubes) and objects made from cuboids;	(1) Cube, cuboid and simple
	 b. use 2D representations of 3D objects; analyse 3D objects through 2D projections (including plan and elevation) and cross-sections; 	pyramids.
	c. construct nets of cubes, regular tetrahedra, square-based pyramids ⁽¹⁾ and other 3D shapes from given information.	

H2R Constructions		Notes and Examples
Draw triangles and other 2D shapes using a ruler and protractor	Candidates should be able to: a. draw triangles and other 2D shapes using a ruler and protractor, given information about their side lengths and angles ⁽¹⁾ .	(1) Use ruler and a protractor to construct triangle ABC with AB = 5cm, BC = 6cm and angle ABC = 30°
Use straight edge and a pair of compasses to do constructions	Candidates should be able to: a. use straight edge and a pair of compasses to do standard constructions ⁽¹⁾ , including: i. an equilateral triangle with a given side; ii. the midpoint and perpendicular bisector of a line segment ⁽²⁾ ; iii. the perpendicular from a point to a line, the perpendicular from a point on a line; iv. the bisector of an angle ⁽³⁾ .	 (1) Use ruler and a pair of compasses to construct a triangle with sides 4cm, 8cm and 9cm. (2) Construct the locus of points equidistant from P and Q. (3) Construct the locus of points equidistant from AB and BC.
3. Construct loci	Candidates should be able to: a. find loci, by reasoning, to produce shapes and paths.	A region bounded by a circle and an intersecting line.
H2S Maps		Notes and Examples
Maps and scale drawings	Candidates should be able to: a. use and interpret maps and scale drawings.	
H2T Trigonometry		Notes and Examples
1. Trigonometry in 2D and 3D	Candidates should be able to: a. use trigonometrical ratios to solve 2D and 3D problems.	

H2U Statistics and proba	ability	Notes and Examples
1. Understand and use	Candidates should be able to:	
statistical problem	a. carry out each of the four aspects of the handling data cycle to solve problems:	
solving process/ handling data cycle	 i. specifiy the problem and plan: formulate questions in terms of the data needed, and consider what inferences can be drawn from the data; decide what data to collect (including the sample size and data format) and what statistical analysis is needed; 	
	ii. collect data from a variety of suitable sources, including experiments and surveys, and primary and secondary sources;	
	iii. process and represent the data: turn the raw data into usable information that gives insight into the problem;	
	iv. interpret and discuss the data: answer the intitial question by drawing conclusions from the data.	
2. Experimenting	Candidates should be able to:	
	 a. understand that when a statistical experiment or survey is repeated there will usually be different outcomes and that increasing sample size generally leads to better estimates of probability and population characteristics. 	
3. Collecting	Candidates should be able to:	
	a. design an experiment or survey, identifying possible sources of bias;	
	b. design data-collection sheets distinguishing between different types of data;	
	c. extract data from publications, charts, tables and lists;	
	d. design, use and interpret two-way tables for discrete and grouped data.	

H2U Statistics and proba	Notes and Examples					
4. Processing	Candidates should be able to:					
	 a. draw and interpret charts and diagrams for categorical data including bar charts, pie charts and pictograms; 					
	 b. produce and interpret diagrams for ungrouped discrete numerical data, including vertical line charts and stem and leaf diagrams; 					
	c. calculate median, mean, range, quartiles and interquartile range, mode and modal class;					
	d. find the median for large, ungrouped, data sets.					
5. Interpreting	Candidates should be able to:					
	a. look at data to find patterns and exceptions;					
	b. interpret a wide range of graphs and diagrams and draw conclusions;					
	c. interpret social statistics including index numbers and survey data;					
	d. compare distributions and make inferences;					
6. Data handling	Data handling Candidates should be able to:					
	a. for grouped data, find the modal class, estimate mean, median, range, and mode;					
	b. calculate, and for grouped data estimate, the quartiles and interquartile range for large data sets.					

H2U Statistics and proba	H2U Statistics and probability						
7. Use charts and	Candidates should be able to:						
correlation	a. draw and interpret scatter graphs;						
	 recognise correlation and draw and/or use lines of best fit by eye, understanding and interpreting what these represent, and appreciating that correlation does not imply causality; 						
	c. work with time series and moving averages, including their graphical representation;						
	d. produce and use cumulative frequency graphs and box-and-whisker plots;						
	 e. produce and interpret diagrams for grouped discrete data and continuous data, including histograms with unequal class intervals. 						
8. Probability and risk	Candidates should be able to:						
	a. understand and use the vocabulary of probability and the probability scale ⁽¹⁾ ;						
	 b. understand and use theoretical models for probabilities including the model of equally likely outcomes; 	likely, unlikely; associate 0, 0·5, 1 with impossible, evens and certain and position events on a					
	c. understand and use estimates of probability from relative frequency;	probability scale.					
	d. use probability to estimate risk and make a decision about a course of action ⁽²⁾ .	(2) Consider insurance protection for washing machine breakdown.					

3.1 Overview of the assessment in GCSE Applications of Mathematics

For GCSE Applications of Mathematics candidates must take both units.

GCSE Applications of Mathematics (J925)

Unit A381/01 Applications of Mathematics 1 (Foundation)

40% of the total GCSE marks 1 hour written paper 60 marks

Unit A381/02

Applications of Mathematics 1 (Higher)

40% of the total GCSE marks 1 hour 15 mins written paper 60 marks

Unit A382/01

Applications of Mathematics 2 (Foundation)

60% of the total GCSE marks 1 hour 30 mins written paper 90 marks

Unit A382/02

Applications of Mathematics 2 (Higher)

60% of the total GCSE marks 2 hour written paper 90 marks

- · All units are externally assessed.
- · Candidates answer all questions on each paper.
- In some questions candidates have to decide for themselves what mathematics they need to use.
- In each question paper, candidates are expected to support their answers with appropriate working.
- Quality of written communication (QWC) is assessed in both Units A381 and A382. Questions assessing QWC are indicated by an asterisk (*).
- Functional elements of mathematics are assessed in this specification. The weightings are 30% – 40% on Foundation Tier and 20% – 30% on Higher Tier.
- Candidates are permitted to use a scientific or graphical calculator for both Unit A381 and A382. All calculators must conform to the rules specified in the document *Instructions for Conducting Examinations*, published annually by the Joint Council for Qualifications (http://www.jcq.org.uk).
- All candidates should have the usual geometric instruments available. Tracing paper can be used to aid with transformations etc, whether or not it is specified on the front of the question paper.

3.2 Tiers

All written papers are set in one of two tiers: Foundation Tier and Higher Tier. Foundation Tier papers assess grades G to C and Higher Tier papers assess Grades D to A*. An allowed grade E may be awarded on the Higher Tier components.

Candidates are entered for an option in either the Foundation Tier or the Higher Tier.

Candidates may enter for either the Foundation Tier or Higher Tier in each of the externally assessed units. So, a candidate may take, for example A381/F and A382/H.

3.3 Assessment Objectives (AOs)

Candidates are expected to demonstrate their ability to:

		Assessment Objectives	Weighting (%)
AO1	•	recall and use their knowledge of the prescribed content	40-50
AO2	•	select and apply mathematical methods in a range of contexts	30-40
AO3	•	interpret and analyse problems and generate strategies to solve them	15-25

AO weightings – GCSE Applications of Mathematics

The relationship between the units and the assessment objectives in terms of raw marks is shown in the following grid:

Unit	G	Total		
Oilit	AO1	AO2	AO3	IUlai
Unit A381/01: Applications of Mathematics 1 (Foundation)	24-30	18-24	9-15	60
Unit A381/02: Applications of Mathematics 1 (Higher)	24-30	18-24	9-15	60
Unit A382/01: Applications of Mathematics 2 (Foundation)	36-45	27-36	13-23	90
Unit A382/02: Applications of Mathematics 2 (Higher)	36-45	27-36	13-23	90

3.4 Grading and awarding grades

GCSE results are awarded on the scale A* to G. Units are awarded a* to g. Grades are indicated on certificates. However, results for candidates who fail to achieve the minimum grade (G or g) will be recorded as *unclassified* (U or u) and this is **not** certificated.

Most GCSEs are unitised schemes. When working out candidates' overall grades OCR needs to be able to compare performance on the same unit in different series when different grade boundaries may have been set, and between different units. OCR uses a Uniform Mark Scale to enable this to be done.

A candidate's uniform mark for each unit is calculated from the candidate's raw mark on that unit. The raw mark boundary marks are converted to the equivalent uniform mark boundary. Marks between grade boundaries are converted on a pro rata basis.

When unit results are issued, the candidate's unit grade and uniform mark are given. The uniform mark is shown out of the maximum uniform mark for the unit, e.g. 84/120.

The specification is graded on a Uniform Mark Scale. The uniform mark thresholds for each of the assessments are shown below:

(GCSE) Unit Weighting	Maximum Unit	Unit Grade								
Weighting	Uniform Mark	a*	а	b	С	d	е	f	g	u
40% F	83				72	60	48	36	24	0
40% H	120	108	96	84	72	60	54			0
60% F	125				108	90	72	54	36	0
60% H	180	162	144	126	108	90	81			0

Higher tier candidates who fail to gain a 'd' grade may achieve an "allowed e". Higher tier candidates who miss the allowed grade 'e' will be graded as 'u'.

A candidate's uniform marks for each unit are aggregated and grades for the specification are generated on the following scale:

Qualification	Maximum				Qualific	cation (Grade			
Qualification	Uniform Mark	A *	A	В	С	D	E	F	G	U
GCSE	300	270	240	210	180	150	120	90	60	0

The written papers will have a total weighting of 100%.

The candidate's grade will be determined by the total uniform mark.

3.5 Grade descriptions

Grade descriptions are provided to give a general indication of the standards of achievement likely to have been shown by candidates awarded particular grades. The descriptions must be interpreted in relation to the content in the specification; they are not designed to define that content. The grade awarded will depend in practice upon the extent to which the candidate has met the assessment objectives overall. Shortcomings in some aspects of the assessment may be balanced by better performance in others.

The grade descriptors have been produced by the regulatory authorities in collaboration with the awarding bodies.

Grade F

Candidates use some mathematical techniques, terminology, diagrams and symbols from the foundation tier consistently, appropriately and accurately. Candidates use some different representations effectively and can select information from them. They complete straightforward calculations competently with and without a calculator. They use simple fractions and percentages, simple formulae and some geometric properties, including symmetry.

Candidates work mathematically in everyday and meaningful contexts. They make use of diagrams and symbols to communicate mathematical ideas. Sometimes, they check the accuracy and reasonableness of their results.

Candidates test simple hypotheses and conjectures based on evidence. Candidates are able to use data to look for patterns and relationships. They state a generalisation arising from a set of results and identify counter-examples. They solve simple problems, some of which are non routine.

Grade C

Candidates use a range of mathematical techniques, terminology, diagrams and symbols consistently, appropriately and accurately. Candidates are able to use different representations effectively and they recognise some equivalent representations e.g. numerical, graphical and algebraic representations of linear functions; percentages, fractions and decimals. Their numerical skills are sound and they use a calculator accurately. They apply ideas of proportionality to numerical problems and use geometric properties of angles, lines and shapes.

Candidates identify relevant information, select appropriate representations and apply appropriate methods and knowledge. They are able to move from one representation to another, in order to make sense of a situation. Candidates use different methods of mathematical communication.

Candidates tackle problems that bring aspects of mathematics together. They identify evidence that supports or refutes conjectures and hypotheses. They understand the limitations of evidence and sampling, and the difference between a mathematical argument and conclusions based on experimental evidence.

They identify strategies to solve problems involving a limited number of variables. They communicate their chosen strategy, making changes as necessary. They construct a mathematical argument and identify inconsistencies in a given argument or exceptions to a generalisation.

Grade A

Candidates use a wide range of mathematical techniques, terminology, diagrams and symbols consistently, appropriately and accurately. Candidates are able to use different representations effectively and they recognise equivalent representations for example numerical, graphical and algebraic representations. Their numerical skills are sound, they use a calculator effectively and they demonstrate algebraic fluency. They use trigonometry and geometrical properties to solve problems.

Candidates identify and use mathematics accurately in a range of contexts. They evaluate the appropriateness, effectiveness and efficiency of different approaches. Candidates choose methods of mathematical communication appropriate to the context. They are able to state the limitations of an approach or the accuracy of results. They use this information to inform conclusions within a mathematical or statistical problem.

Candidates make and test hypotheses and conjectures. They adopt appropriate strategies to tackle problems (including those that are novel or unfamiliar), adjusting their approach when necessary. They tackle problems that bring together different aspects of mathematics and may involve multiple variables. They can identify some variables and investigate them systematically; the outcomes of which are used in solving the problem.

Candidates communicate their chosen strategy. They can construct a rigorous argument, making inferences and drawing conclusions. They produce simple proofs and can identify errors in reasoning.

3.6 Quality of Written Communication

Quality of written communication (QWC) is assessed in all units and is integrated in the marking criteria.

Candidates are expected to:

- ensure that text is legible and that spelling, punctuation and grammar are accurate so that meaning is clear
- present information in a form that suits its purpose
- use an appropriate style of writing and, where applicable, specialist terminology.

Questions assessing QWC are indicated by an asterisk (*).



Support for GCSE Applications of Mathematics

In order to help you implement this GCSE Applications of Mathematics specification effectively, OCR offers a comprehensive package of support. This includes:

4.1 Free resources available from the OCR website

The following materials are available on the OCR website:

- GCSE Applications of Mathematics specification
- specimen assessment materials for each unit
- sample schemes of work and lesson plans

Additional sample assessment materials can be found on OCR Interchange.

4.2 Training

OCR will offer a range of support activities for practitioners throughout the lifetime of the qualification to ensure they have the relevant knowledge and skills to deliver the qualification.

Please see **Event Booker** for further information.

4.3 OCR support services

4.3.1 Active Results

Active Results is available to all centres offering OCR's GCSE Mathematics specifications.



Active Results is a free results analysis service to help teachers review the performance of individual candidates or whole schools.

Data can be analysed using filters on several categories such as gender and other demographic information, as well as providing breakdowns of results by question and topic.

Active Results allows you to look in greater detail at your results:

- Richer and more granular data will be made available to centres including question level data available from e-marking
- You can identify the strengths and weaknesses of individual candidates and your centre's cohort as a whole
- Our systems have been developed in close consultation with teachers so that the technology delivers what you need.

Further information on Active Results can be found on the OCR website.

4.3.2 OCR Mathematics support team

A direct number gives access to a dedicated and trained support team handling all queries relating to GCSE Applications of Mathematics and other mathematics qualifications - 0300 456 3142.

4.3.3 OCR Interchange

OCR Interchange has been developed to help you to carry out day-to-day administration functions online, quickly and easily. The site allows you to register and enter candidates online. In addition, you can gain immediate and free access to candidate information at your convenience. Sign up on the OCR website.



Equality and Inclusion in GCSE Applications of Mathematics

5.1 Equality Act Information relating to GCSE Applications of Mathematics

GCSEs often require assessment of a broad range of competences. This is because they are general qualifications and, as such, prepare candidates for a wide range of occupations and higher level courses.

The revised GCSE qualification and subject criteria were reviewed by the regulators in order to identify whether any of the competences required by the subject presented a potential barrier to any disabled candidates. If this was the case, the situation was reviewed again to ensure that such competences were included only where essential to the subject. The findings of this process were discussed with disability groups and with disabled people.

Reasonable adjustments are made for disabled candidates in order to enable them to access the assessments and to demonstrate what they know and can do. For this reason, very few candidates will have a complete barrier to the assessment. Information on reasonable adjustments is found in *Access Arrangements, Reasonable Adjustments and Special Consideration* produced by the Joint Council www.jcq.org.uk.

Candidates who are unable to access part of the assessment, even after exploring all possibilities through reasonable adjustments, may still be able to receive an award based on the parts of the assessment they have taken.

The access arrangements permissible for use in this specification are in line with Ofqual's GCSE subject criteria equalities review and are as follows:

	Yes/No	Type of Assessment
Readers	Yes	All assessments
Scribes	Yes	All assessments
Practical assistants	Yes	All assessments
Word processors	Yes	All assessments
Transcripts	Yes	All assessments
Oral language modifiers	Yes	All assessments
BSL signers	Yes	All assessments
Modified question papers	Yes	All assessments
Extra time	Yes	All assessments

5.2 Arrangements for candidates with particular requirements (including Special Considerations)

All candidates with a demonstrable need may be eligible for access arrangements to enable them to show what they know and can do. The criteria for eligibility for access arrangements can be found in the JCQ document *Access Arrangements*, *Reasonable Adjustments and Special Consideration*.

Candidates who have been fully prepared for the assessment but who have been affected by adverse circumstances beyond their control at the time of the examination may be eligible for special consideration. As above, centres should consult the JCQ document *Access Arrangements, Reasonable Adjustments and Special Consideration*.

Administration of GCSE Applications of Mathematics

In December 2011 the GCSE qualification criteria were changed by Ofqual. As a result, all GCSE qualifications have been updated to comply with the new regulations.

The most significant change for all GCSE qualifications is that, from 2014, unitised specifications must require that 100% of the assessment is terminal.

Please note that there are no changes to the terminal rule and re-sit rules for the January 2013 and June 2013 examination series:

- at least 40% of the assessment must be taken in the examination series in which the qualification is certificated
- candidates may re-sit each unit once before certification, i.e. each candidate can have two attempts at a unit before certification.

For full information on the assessment availability and rules that apply in the January 2013 and June 2013 examination series, please refer to the previous version of this specification GCSE Applications of Mathematics (July 2010) available on the website.

The sections below explain in more detail the rules that apply from the June 2014 examination series onwards.

6.1 Availability of assessment from 2014

There are two examination series available each year in June and November.

GCSE Applications of Mathematics certification is available in June 2014 and November 2014 and each June and November thereafter.

Unit	Unit A381	Unit A382	Certification availability
June 2014	\checkmark	\checkmark	√
November 2014	\checkmark	\checkmark	✓
June 2015	✓	✓	✓
November 2015	✓	✓	√

6.2 Certification rules

For GCSE Applications of Mathematics from June 2014 onwards, a 100% terminal rule applies. Candidates must enter for all their units in the series in which the qualification is certificated.

6.3 Rules for re-taking a qualification

Candidates may enter for the qualification an unlimited number of times.

Where a candidate re-takes a qualification, all units must be re-entered and **all** units must be re-taken in the same series as the qualification is re-certificated. The new results for these units will be used to calculate the new qualification grade. Any results previously achieved cannot be re-used.

6.4 Making entries

6.4.1 Unit entries

Centres must be approved to offer OCR qualifications before they can make any entries, including estimated entries. It is recommended that centres apply to OCR to become an approved centre well in advance of making their first entries. Centres must have made an entry for a unit in order for OCR to supply the appropriate forms and administrative materials.

It is essential that correct unit entry codes are used when making unit entries.

For units A381 and A382 candidates must be entered for either component 01 (Foundation Tier) or 02 (Higher Tier) using the appropriate unit entry code from the table below. It is not possible for a candidate to take both components for a particular unit within the same series; however, different units may be taken at different tiers.

Unit entry code	Component code	Assessment method	Unit titles
A381F	01	Written Paper	Applications of Mathematics 1 (Foundation Tier)
A381H	02	Written Paper	Applications of Mathematics 1 (Higher Tier)
A382F	01	Written Paper	Applications of Mathematics 2 (Foundation Tier)
A382H	02	Written Paper	Applications of Mathematics 2 (Higher Tier)

6.4.2 Certification entries

Candidates must be entered for qualification certification separately from unit assessment(s). If a certification entry is **not** made, no overall grade can be awarded.

Candidates must enter for:

GCSE Applications of Mathematics certification code J925.

6.5 Enquiries about results

Under certain circumstances, a centre may wish to query the result issued to one or more candidates. Enquiries about results for GCSE units must be made immediately following the series in which the relevant unit was taken and by the relevant enquiries about results deadline for that series.

Please refer to the JCQ *Post-Results Services* booklet and the OCR *Admin Guide: 14–19 Qualifications* for further guidance on enquiries about results and deadlines. Copies of the latest versions of these documents can be obtained from the OCR website.

6.6 Prohibited qualifications and classification code

Every specification is assigned a national classification code indicating the subject area to which it belongs. The classification code for this specification is 2212.

Centres should be aware that candidates who enter for more than one GCSE qualification with the same classification code will have only one grade (the highest) counted for the purpose of the School and College Performance Tables.

Centres may wish to advise candidates that, if they take two specifications with the same classification code, colleges are very likely to take the view that they have achieved only one of the two GCSEs. The same view may be taken if candidates take two GCSE specifications that have different classification codes but have significant overlap of content. Candidates who have any doubts about their subject combinations should seek advice, either from their centre or from the institution to which they wish to progress.



Other information about GCSE Applications of Mathematics

7.1 Overlap with other qualifications

There is a small degree of overlap between the content of this specification and those for GCSE Statistics and Free Standing Mathematics Qualifications.

There is a significant overlap with the single GCSE in Mathematics.

7.2 Progression from this qualification

GCSE qualifications are general qualifications which enable candidates to progress either directly to employment, or to proceed to further qualifications.

Progression to further study from GCSE will depend upon the number and nature of the grades achieved. Broadly, candidates who are awarded mainly Grades D to G at GCSE could either strengthen their base through further study of qualifications at Level 1 within the National Qualifications Framework or could proceed to Level 2. Candidates who are awarded mainly Grades A* to C at GCSE would be well prepared for study at Level 3 within the National Qualifications Framework.

This specification provides progression from the Entry Level Certificate in Mathematics specification R448.

7.3 Avoidance of bias

OCR has taken great care in preparation of this specification and assessment materials to avoid bias of any kind. Special focus is given to the 9 strands of the Equality Act with the aim of ensuring both direct and indirect discrimination is avoided.

7.4 Regulatory requirements

This specification complies in all respects with the current: *General Conditions of Recognition; GCSE, GCE, Principal Learning and Project Code of Practice and the GCSE subject criteria for Applications of Mathematics*. All documents are available on the <u>Ofqual website</u>.

7.5 Language

This specification and associated assessment materials are in English only. Only answers written in English will be assessed.

7.6 Spiritual, moral, ethical, social, legislative, economic and cultural issues

This specification offers opportunities which can contribute to an understanding of these issues in the following topics.

Issue	Opportunities for developing an understanding of the issue during the course
Spiritual issues	Spiritual development: helping candidates obtain an insight into the infinite, and explaining the underlying mathematical principles behind natural forms and patterns.
Moral issues	Moral development: helping candidates recognise how logical reasoning can be used to consider the consequences of particular decisions and choices and helping them learn the value of mathematical truth.
Social issues	Social development: helping candidates work together productively on complex mathematical tasks and helping them see that the result is often better than any of them could achieve separately.
Economic issues	Economic development: helping candidates make informed decisions about the management of money.
Cultural issues	Cultural development: helping candidates appreciate that mathematical thought contributes to the development of our culture and is becoming increasingly central to our highly technological future, and recognising that mathematicians from many cultures have contributed to the development of modern day mathematics.

7.7 Sustainable development, health and safety considerations and European developments, consistent with international agreements

This specification supports these issues, consistent with current EU agreements, through questions set in relevant contexts.

Sustainable development issues could be supported through questions set on carbon emissions or life expectancy, for example.

Health and safety considerations could be supported through questions on maximum safe loads or a nutrition analysis, for example.

European developments could be supported through questions on currency and foreign exchange, for example.

OCR encourages teachers to use appropriate contexts in the delivery of the subject content.



7.8 Key Skills

This specification provides opportunities for the development of the Key Skills of *Communication*, *Application of Number, Information and Communication Technology, Working with Others, Improving Own Learning and Performance* and *Problem Solving* at Levels 1 and/or 2. However, the extent to which this evidence fulfils the Key Skills criteria at these levels will be totally dependent on the style of teaching and learning adopted.

The following table indicates where opportunities may exist for at least some coverage of the various Key Skills criteria at Levels 1 and/or 2.

		С		AoN		ICT		WwO		loLP		PS	
١		1	2	1	2	1	2	1	2	1	2	1	2
	J925	✓	✓	✓	✓	✓	✓	✓	✓	✓	✓	✓	√

7.9 ICT

In order to play a full part in modern society, candidates need to be confident and effective users of ICT. Where appropriate, candidates should be given opportunities to use ICT in order to further their study of mathematics.

The assessment of this course requires candidates to:

- Use calculators effectively and efficiently, knowing how to
 - enter complex calculations
 - use an extended range of function keys, including trigonometrical and statistical functions relevant to the programme of study.

In addition, the programme of study requires candidates to:

• Become familiar with a range of resources, including ICT such as spreadsheets, dynamic geometry, graphing software and calculators, to develop mathematical ideas.

7.10 Citizenship

From September 2002, the National Curriculum for England at Key Stage 4 includes a mandatory programme of study for Citizenship.

This Mathematics specification aids candidates in analysing how information is used in public debate and policy formation, including information from the media and from pressure and interest groups, through its statistical content.

The key process of **critical thinking and enquiry** can be developed, for example, where candidates have to decide for themselves how to solve a mathematical problem, or decide which information is relevant and redundant.

Your checklist

Our aim is to provide you with all the information and support you need to deliver our specifications.



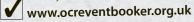
Bookmark www.ocr.org.uk/gcse2012



Be among the first to hear about support materials and resources as they become available. Register for email updates at www.ocr.org.uk/updates




Book your inset training place online at





Learn more about active results at





Join our social network community for teachers at www.social.ocr.org.uk

Need more help?

Here's how to contact us for specialist advice:

Phone: 0300 456 3142

Email: maths@ocr.org.uk

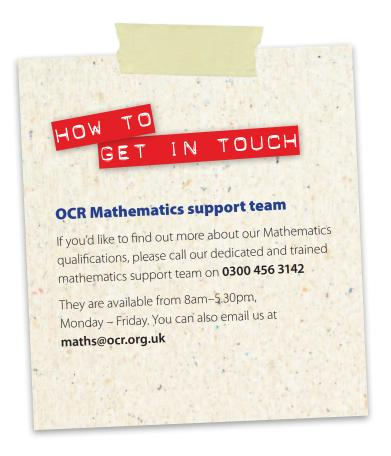
Online: http://answers.ocr.org.uk

Fax: 01223 552627

Post: Customer Contact Centre, OCR, Progress House, Westwood Business Park, Coventry CV4 8JQ

What to do next

Become an approved OCR centre – if your centre is completely new to OCR and has not previously used us for any examinations, visit www.ocr.org.uk/centreapproval to become an approved OCR centre.





Telephone 01223 553998 Facsimile 01223 552627

maths@ocr.org.uk 1 Hills Road, Cambridge CB1 2EU

For staff training purposes and as part of our quality assurance programme your call may be recorded or monitored.

© OCR 2012 Oxford Cambridge and RSA Examinations is a Company Limited by Guarantee. Registered in England.

Registered office 1 Hills Road, Cambridge CB1 2EU.

Registered company number 3484466. OCR is an exempt charity.