Surname	Centre Number	Candidate Number
Other Names		0



New GCSE

4472/02

ADDITIONAL SCIENCE HIGHER TIER CHEMISTRY 2

A.M. MONDAY, 21 May 2012

l hour

For Examiner's use only				
Question	Maximum Mark	Mark Awarded		
1	7			
2	6			
3	6			
4	7			
5	8			
6	7			
7	5			
8	6			
9	8			
Total	60			

ADDITIONAL MATERIALS

In addition to this paper you will need a calculator and a ruler.

INSTRUCTIONS TO CANDIDATES

Use black ink or black ball-point pen.

Write your name, centre number and candidate number in the spaces at the top of this page.

Answer all questions.

Write your answers in the spaces provided in this booklet.

INFORMATION FOR CANDIDATES

The number of marks is given in brackets at the end of each question or part-question.

You are reminded of the necessity for good English and orderly presentation in your answers.

Assessment will take into account the quality of written communication (QWC) used in your answers to questions 2 and 8.

The Periodic Table is printed on the back cover of the examination paper and the formulae for some common ions on the inside of the back cover.

Answer all questions.

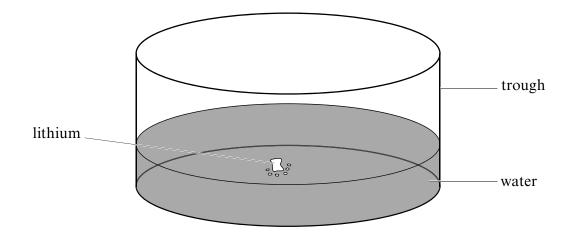
- 1. This question is about the reactions of Group 1 metals.
 - (a) Group 1 metals are usually stored in liquid paraffin (oil).

Give one reason for storing these metals in this way.

[1]

[2]

(b) The following diagram shows how lithium reacts with water.



- (i) Apart from wearing goggles, give **one** safety precaution taken when carrying out this experiment. [1]
- (ii) Complete the following **word** equation for the reaction that takes place.

lithium + water — +

(iii) Name the **least** reactive metal in Group 1. [1]

.....

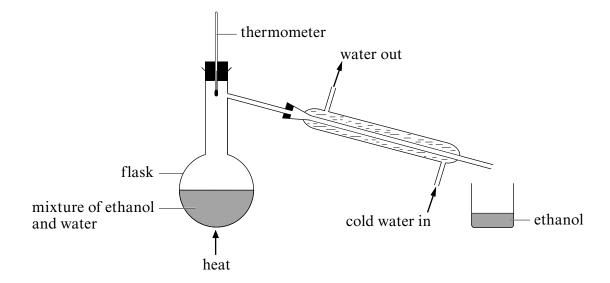
(iv) Describe what differences you would have observed if potassium had been added to the water in the trough instead of lithium. [2]

7

4472 020003

2. A mixture of ethanol and water can be separated by distillation.

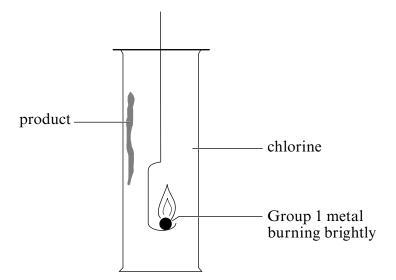
A diagram of the apparatus which can be used is shown below.



Describe what happens during the process a	nd explain how this method of separation works. [6 QWC]

.....

3. Group 1 metals react vigorously when heated and lowered into a gas jar of chlorine, Cl₂, as shown in the diagram below.



(a)	When a flame test was carried out on the product of such a reaction a yellow flame seen. Identify the Group 1 metal that was used.	was [1]
(b)	Give the balanced symbol equation for the reaction.	[3]
	+	
(c)	Describe how you would test for chloride ions in a solution of the product, giving expected observation.	the [2]

4472 020005

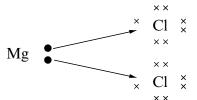
4. The following table contains information about the numbers of particles contained within atoms and ions **A-F**.

A, B, C, D, E and F are not chemical symbols.

	A	В	C	D	E	F
Number of electrons	8	10	9	10	10	11
Number of neutrons	10	10	10	10	12	12
Number of protons	8	8	9	10	10	11

(a)	State the atomic number of C .	[1]
(b)	State the group and period of the Periodic Table to which A belongs.	[1]
	Group Period	
(c)	(i) Choose the letter A-F which represents an ion.	[1]
	(ii) Give the charge of this ion.	[1]
(d)	Give the letter A-F which represents an atom/ion with a mass number of 20.	[1]
(e)	Choose the letters A-F which represent isotopes and give the reason for your choice.	[2]

5. (a) The following diagram shows the transfer of electrons that takes place during the formation of magnesium chloride, MgCl₂.



• and × represent electrons

(i) Name the type of bonding preser	nt in ma	agnesium	chioride.
-------------------------------------	----------	----------	-----------

[1]

ii) State giving a reason what must be done to magnesium of

(ii) State, giving a reason, what must be done to magnesium chloride so that it can conduct electricity. [2]

Using the electronic structures given below, show by means of a **diagram** the bonding in a molecule of carbon dioxide, CO₂. [2]

carbon (C) 2,4 oxygen (O) 2,6

(b)

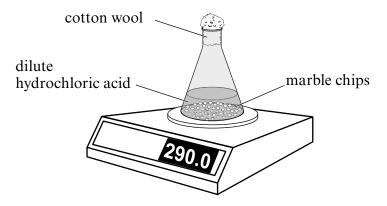
(c) Carbon dioxide and diamond both contain covalent bonds.

Give the names of the different structure types and explain why diamond has a higher melting point than carbon dioxide. [3]

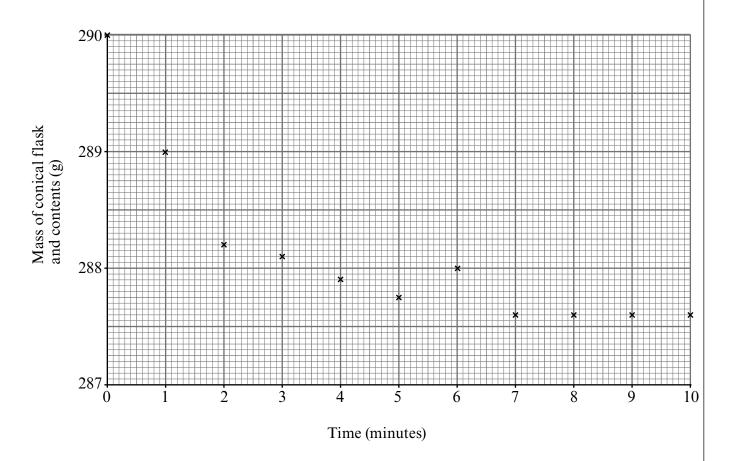
BLANK PAGE

© WJEC CBAC Ltd. (4472-02) **Turn over.**

In order to study the effect of particle size on the rate of a reaction, marble chips (calcium carbonate) were reacted with excess dilute hydrochloric acid using the apparatus shown below.



The results were plotted on the graph below.



Draw a line of best fit for the points plotted. *(a)*

(b) State why the mass decreases during the experiment. [1]

[1]

State the reason for placing cotton wool in the neck of the conical flask. (c)

[1]

(4472-02)

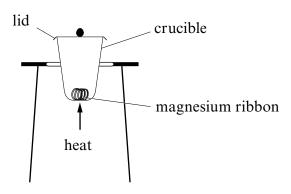
(d)	The experiment was then repeated using the same mass of calcium carbonate powder instead of marble chips.
	On the grid on the previous page, draw the curve you would expect to get. [2]
(e)	The experiment was repeated once more, again using the same mass of calcium carbonate powder and the same volume of acid at half the concentration. The acid was still in excess. Give the total decrease in mass in this experiment and give a reason for your answer. [2]
	<i>Decrease in mass</i> = g
	Reason

7.	(a)	State what would be obtained name the type of re		e, C ₂ H ₄ , is bu	bbled into orange bromine	e water [2]
	(b)	Complete the following product of the reaction		ving the struc	tural formulae of ethene a	nd the [2]
			+ Br — Br			
		ethene	bromine		product	
	(c)	Ethene undergoes a sim				[1]

8.	Some areas of the United Kingdom have hard water while others have soft water.			
	Give a detailed account of your understanding of hardness in water. In your answer you should refer to the identification of hardness, its causes and its removal. [6 QWC]			

9. Magnesium burns in air with a bright white flame to give a white powder called magnesium oxide.

In order to work out the formula of magnesium oxide, Owain and Seren carried out an experiment using the apparatus shown in the diagram below.



The results of their experiment are shown below.

Mass of crucible and lid (g)	19.80
Mass of crucible, lid and magnesium (g)	20.28
Mass of crucible, lid and product after burning (g)	20.44

(a)	Using Owain and Seren's results calculate the simplest formula for magnesium	oxide.
	Show your workings.	[3]

$$A_{\rm r}({\rm Mg}) = 24$$
 $A_{\rm r}({\rm O}) = 16$

(b)	The formula calculated in part (a) raises a question about the data collected since the correct formula for magnesium oxide is MgO. Assuming no product was spilt and that all weighings were carried out correctly, suggest two reasons that could explain the unexpected results in this experiment.
(c)	The balanced symbol equation for the burning of magnesium in air is given below. $2Mg + O_2 \longrightarrow 2MgO$ Calculate the mass of magnesium oxide that should be produced when 0.48 g of magnesium is burned in air. [3]
	$A_{\rm r}({ m Mg}) = 24$ $A_{\rm r}({ m O}) = 16$

BLANK PAGE

FORMULAE FOR SOME COMMON IONS

POSITIV	VE IONS	NEGATI	NEGATIVE IONS	
Name	Formula	Name	Formula	
Aluminium	Al ³⁺	Bromide	Br ⁻	
Ammonium	$\mathrm{NH_4}^+$	Carbonate	CO_3^{2-}	
Barium	Ba^{2+}	Chloride	Cl ⁻	
Calcium	Ca ²⁺	Fluoride	${f F}^{-}$	
Copper(II)	Cu ²⁺	Hydroxide	OH^-	
Hydrogen	H^{+}	Iodide	I -	
Iron(II)	Fe ²⁺	Nitrate	NO_3^-	
Iron(III)	Fe ³⁺	Oxide	O^{2-}	
Lithium	Li^{+}	Sulfate	$\mathbf{O^{2-}}$ $\mathbf{SO_4}^{2-}$	
Magnesium	Mg^{2+} Ni^{2+}		·	
Nickel	Ni ²⁺			
Potassium	K ⁺			
Silver	$\mathbf{Ag}^{\boldsymbol{+}}$			
Sodium	Na ⁺			
Zinc	Zn^{2+}			

PERIODIC TABLE OF ELEMENTS

_	7					Group	dn					B	4	w	9	r	•
								H_{1}^{1}									⁴ He
								Hydrogen									Helium
$^{7}_{3}$ Li	⁹ ₄ Be											11 B	12 C	N_{r}^{4l}	O 8 16 O	19 F	$^{20}_{10}\mathrm{Ne}$
Lithium	Beryllium											Boron	Carbon	Nitrogen	Oxygen	Fluorine	Neon
$^{23}_{11}$ Na	24 Mg	Į.										27 A1	28 Si	31 P	$^{32}_{16}$ S	35 CI	$^{40}_{18}\mathrm{Ar}$
Sodium	Magnesium											Aluminium	Silicon	Phosphorus	Sulfur	Chlorine	Argon
39 K	40 Ca	45 Sc	48 Ti	51 V	⁵² Cr	55 Mn	⁵⁶ Fe	⁵⁹ Co	59 Ni 28 Ni	64 Cu	$^{65}_{30}\mathrm{Zn}$	70 Ga	73 Ge	75 As	⁷⁹ ₃₄ Se	$^{80}_{35}\mathrm{Br}$	84 Kr
Potassium	Calcium	Scandium	Titanium	Vanadium	Chromium	Manganese	Iron	Cobalt	Nickel	Copper	Zinc	Gallium	Germanium	Arsenic	Selenium	Bromine	Krypton
86 Rb	88 38 Sr	$ m A_{68}^{68}$	$^{91}_{40}\mathrm{Zr}$	93 Nb	⁹⁶ ₄₂ Mo	99 Tc	101 44 Ru	¹⁰³ Rh	106 Pd	$^{108}_{47}\mathrm{Ag}$	112 Cd	115 In	119 Sn	122 Sb	$_{52}^{128}{ m Te}$	1 ²⁷ ₅₃	¹³¹ Xe
Rubidium	Strontium	Yttrium	Zirconium	Niobium	Molybdenum	Technetium	Ruthenium	Rhodium	Palladium	Silver	Cadmium	Indium	Tin	Antimony	Tellurium	Iodine	Xenon
¹³³ Cs	137 Ba	¹³⁹ La	179 Hf	$^{181}_{73}$ Ta	184 W	¹⁸⁶ Re	190 OS	$^{192}_{77}\mathrm{Ir}$	195 Pt	¹⁹⁷ ₇₉ Au	$^{201}_{80}\mathrm{Hg}$	$^{204}_{81} { m Tl}$	²⁰⁷ ₈₂ Pb	209 83 Bi	²¹⁰ ₈₄ Po	$^{210}_{85}{ m At}$	²²² ₈₆ Rn
Caesium	Barium	Lanthanum	Hafnium	Tantalum	Tungsten	Rhenium	Osmium	Iridium	Platinum	Gold	Mercury	Thallium	Lead	Bismuth	Polonium	Astatine	Radon
$^{223}_{87}{ m Fr}$	$\begin{vmatrix} 226 \mathbf{Ra} \\ 88 \end{vmatrix}$	$^{227}_{89}\mathrm{Ac}$															
Francium	Radium	Actinium			Key:												
					Mass	Mass number		_ <u> </u>									
					TATE 07		_	<u> </u>		- Elemei	Element Symbol	100					
					Aton	Atomic number	er	Z									