

Dance Section I — Core Appreciation

General Instructions

- Reading time 5 minutes
- Working time 1 hour
- Write using black or blue pen

Total marks - 20

• Attempt Questions 1–2

Total marks – 20 Attempt Questions 1–2

Allow about 30 minutes for Question 1 Allow about 30 minutes for Question 2

Answer each question in a SEPARATE writing booklet. Extra writing booklets are available.

In your answers you will be assessed on how well you:

- present ideas clearly in a well-structured text
- use appropriate terminology
- support the argument with relevant examples

Question 1 (10 marks)

Interpret the context, subject matter and meaning of Christopher Bruce's Rooster.

Question 2 (10 marks)

In Mats Ek's *Carmen*, how are movement, space and dynamics used to portray the character of Carmen?

End of paper



Dance Section II — Major Study Appreciation

General Instructions

- Section II should be attempted only by students who have nominated Appreciation as their Major Study
- Reading time 5 minutes
- Working time 1 hour and 15 minutes
- Write using black or blue pen

Total marks - 40

• Attempt Questions 1–3

Total marks – 40 Attempt Questions 1–3

Allow about 20 minutes for Question 1 Allow about 20 minutes for Question 2 Allow about 35 minutes for Question 3

Answer each question in a SEPARATE writing booklet. Extra writing booklets are available.

In your answers, you will be assessed on how well you:

- present ideas clearly in a well-structured text
- use appropriate terminology
- support the argument with relevant examples

Question 1 (10 marks)

How does dance reflect social change?

In your answer refer to either:

• the era from 1920 to 1960;

Or

• the era from 1960 to 1990.

Question 2 (10 marks)

Why are your prescribed artists considered to be seminal artists?

In your answer refer to either:

• the work of George Balanchine and Agnes de Mille in the era from 1920 to 1960;

Or

• the work of Merce Cunningham and William Forsythe in the era from 1960 to 1990.

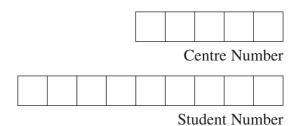
Question 3 (20 marks)

'Martha Graham attempted to create dances for her nation and time.'

Discuss this statement with reference to the work Appalachian Spring.

End of paper





Dance Section III — Core Performance Part B: Viva Voce

General Instructions

- Preparation time 2 minutes
- The viva voce will take 5 minutes
- There will be a warning bell after $4\frac{1}{2}$ minutes
- You may make brief notes in the spaces provided
- You may refer to these notes during the examination
- Write your Centre Number and Student Number at the top of this page

Total marks - 4

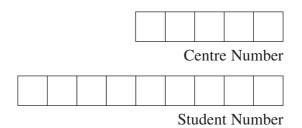
In this question you will be assessed on how well you:

- demonstrate a clear understanding of safe dance practice relevant to the question
- use terminology correctly
- demonstrate and explain clearly
- use relevant examples

Question 1 (4 marks)

What is the importance of body maintenance to the performance of your dance?





Dance Section IV — Major Study Performance Part B: Viva Voce

General Instructions

- Preparation time 2 minutes
- The viva voce will take 8 minutes
- There will be a warning bell after $7\frac{1}{2}$ minutes
- You may make brief notes in the spaces provided
- You may refer to these notes during the examination
- Write your Centre Number and Student Number at the top of this page

Total marks - 8


In this question you will be assessed on how well you:

- demonstrate a clear understanding and application of technique and performance applied to the 'Work'
- use terminology correctly
- demonstrate and explain clearly
- use relevant examples

Question 2 (8 marks)

Explain and demonstrate how the application of technique and performance quality supports the interpretation of your work.





Dance Section V — Core Composition Part A: Viva Voce

General Instructions

- Preparation time 2 minutes
- The viva voce will take 5 minutes
- There will be a warning bell after $4\frac{1}{2}$ minutes
- You may make brief notes in the spaces provided
- You may refer to these notes during the examination
- Write your Centre Number and Student Number at the top of this page

Total marks - 4

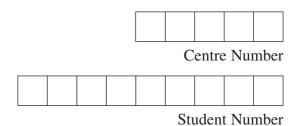
In this question you will be assessed on how well you:

- demonstrate a clear understanding and link between the areas of study and the dance composition
- use terminology correctly
- demonstrate and explain clearly
- use relevant examples

Question 3 (4 marks)

How have you explored and improvised movement to express your concept/intent?





Dance Section VI — Major Study Composition Part A: Viva Voce

General Instructions

- Preparation time 2 minutes
- The viva voce will take 8 minutes
- There will be a warning bell after $7\frac{1}{2}$ minutes
- You may make brief notes in the spaces provided
- You may refer to these notes during the examination
- Write your Centre Number and Student Number at the top of this page

Total marks - 8


In this question you will be assessed on how well you:

- demonstrate a clear understanding and link between the areas of study and the choreographed 'Work'
- use terminology correctly
- demonstrate and explain clearly
- use relevant examples

Question 4 (8 marks)

Explain and demonstrate how you have organised your work to give it form/structure.





Dance

Section VII — Major Study Dance and Technology Option 1 Choreographing the Virtual Body Part A: Viva Voce

General Instructions

- Preparation time 2 minutes
- The viva voce will take 8 minutes
- There will be a warning bell after $7\frac{1}{2}$ minutes
- You may make brief notes in the spaces provided
- You may refer to these notes during the examination
- Write your Centre Number and Student Number at the top of this page

Total marks - 8


In this question you will be assessed on how well you:

- demonstrate a clear understanding and link between the areas of study and the choreographed 'Work' using 3D animation software
- use terminology correctly
- demonstrate and explain clearly
- use relevant examples

Question 5 (8 marks)

Explain how you have used the element of time as it relates to your choreography for two or three virtual dancers.





Dance

Section VII — Major Study Dance and Technology

Option 2 Film and video

Part C: Viva Voce

General Instructions

- Preparation time 2 minutes
- The viva voce will take 8 minutes
- There will be a warning bell after $7\frac{1}{2}$ minutes
- You may make brief notes in the spaces provided
- You may refer to these notes during the examination
- Write your Centre Number and Student Number at the top of this page

Total marks - 8

In this question you will be assessed on how well you:

- demonstrate a clear knowledge and understanding of camera shots, and links between the areas of study and the choreographed 'Work' which has been filmed and edited
- use terminology correctly
- demonstrate and explain clearly
- use relevant examples

Question 6 (8 marks)

Explain how you have used the camera to frame spatial patterns in developing your choreographed work for film/video.