

1322/01
PHYSICS - PH2
Waves and Particles
A.M. MONDAY, 9 June 2014
1 hour 30 minutes plus your additional time allowance
Surname
Other News a
Other Names
Centre Number
Candidate Number 2

© WJEC CBAC Ltd. SM*(S14-1322-01)18PTMLP

For Examiner's use only				
Question	Maximum Mark	Mark Awarded		
1.	9			
2.	8			
3.	9			
4.	14			
5.	8			
6.	11			
7.	12			
8	9			
Total	80			

ADDITIONAL MATERIALS

In addition to this paper, you will require a calculator and a DATA BOOKLET.

INSTRUCTIONS TO CANDIDATES

Use black ink, black ball-point pen or your usual method.

Write your name, centre number and candidate number in the spaces provided on the front cover.

Answer ALL questions.

Write your answers in the spaces provided in this booklet.


INFORMATION FOR CANDIDATES

The total number of marks available for this paper is 80.

The number of marks is given in brackets at the end of each question or part-question.

You are reminded of the necessity for good English and orderly presentation in your answers.

You are reminded to show all working. Credit is given for correct working even when the final answer is incorrect.



Aliowel all udeoliolis	Answer all question	ns.
------------------------	---------------------	-----

1(a) A string shown opposite is stretched between fixed points A and B.

A stationary wave is set up on the string. The nodes are at the points marked by dots.

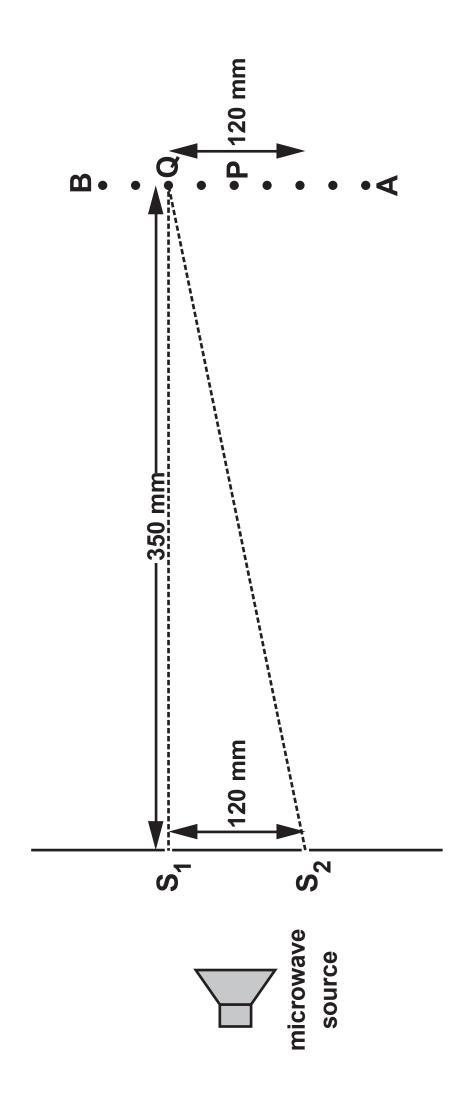
(i) At one instant the string is straight, as shown. Point P is moving upwards. ADD TO THE DIAGRAM opposite a sketch of the string a quarter of a cycle later. [1]

1(a)	(ii)	Compare the phases and amplitudes of the wave at points P and Q. [2]
	(iii)	Compare the phases and amplitudes of the wave at points Q and R (which are equal distances either side of a node). [2]



1(a)	(iv)	The string is 0.60 m long and vibrates at a frequency of 240 Hz. Calculate the wave speed, giving your reasoning. [2]

1(b)	A new stationary wave with a different frequency is set up on the same string. The nodes are as shown opposite.						
	Calculate the new wave frequency, showing your working. [2]						



2(a) A microwave source shown opposite is placed to the left of two narrow slits, S_1 and S_2 , so that these slits act as in-phase sources.

A microwave sensor which is moved along the line AB detects maxima at the points shown as dots. One of these points, \mathbf{Q} , is directly in front of \mathbf{S}_1 .

(i) By considering the right angled triangle S_1S_2Q , show that the path difference, $S_2Q - S_1Q = 20 \text{ mm}$. [2]

2(a)	(ii)	HENCE determine the wavelength of the microwaves, giving your reasoning. Note that point P is equidistant from S_1 and S_2 .
		[2]

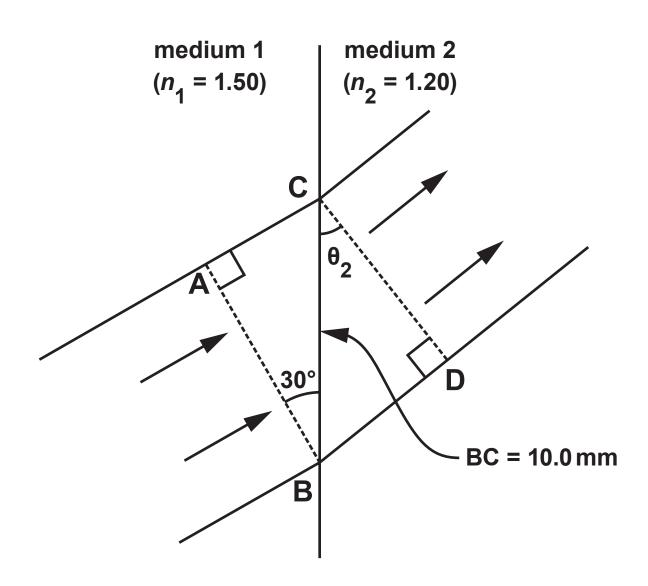
2(a)	(iii)	Check your answer to (a)(ii) using the equation for double-slit interference, showing your working clearly. [2]

2(b)	Describe briefly how you would show that microwaves from this source are polarised.				
	iniciowaves nom uns source are polariseu.	[2]			

3(a)	Desc	ribe a diffraction grating. [2]			
(b)	A diffraction grating has 400 000 slits per metre of its width.				
	(i)	Show that the distance between the centres of neighbouring slits is 2.5 µm. [1]			

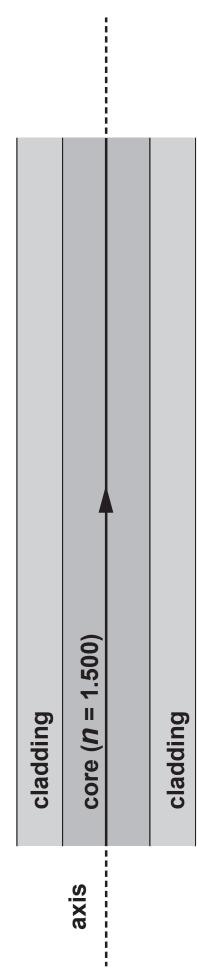
3(b)	(ii)	A laser beam is shone normally at the grating. The SECOND order beams leave the grating at angles of 25.2° either side of the grating normal. Calculate the wavelength of the laser light. [3]				

3(b)	(iii)	Calculate the angle (to the grating normal) of the THIRD order beams. [2]				
	(iv)	The beams of different orders are spaced much further apart than the fringes in a typical Young's slits set-up using the same laser. Why is this so? [1]				

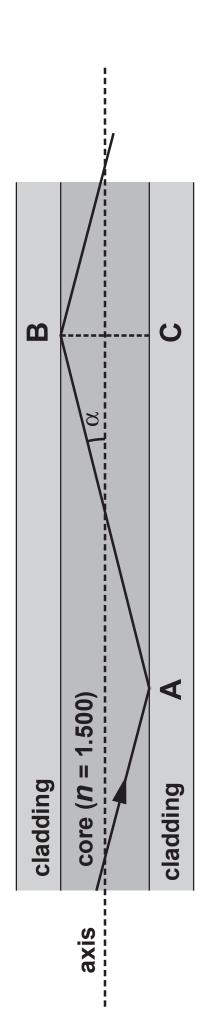


4(a)	A beam of light as shown opposite passes from medium 1, of refractive index $n_1 = 1.50$, into medium 2, of refractive index $n_2 = 1.20$.				
	(i)	Calculate the speeds of light in the two media. [1]			
		medium 1			
		medium 2			
	(ii)	Show clearly that the end, A , of wavefront AB will take 2.5 × 10^{-11} s to reach the boundary at C. [Note that distance BC = 10.0 mm.] [2]			

4(a)	(iii)	While A is travelling to C, the end, B, of wavefront AB travels to D, through medium 2. Calculate the distance BD and hence the angle θ_2 . [2]
	(iv)	Check your value of θ_2 using a refraction equation involving n_1 and n_2 . [2]



4(b)	A diagram of an optical fibre is given opposite.				
	(i)	Show clearly that a light pulse travelling along the axis of the fibre takes 8.0 µs to travel through 1.6 km of fibre. [2]			



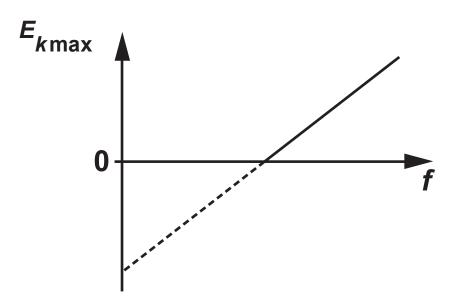
4(b)	(ii)	The greatest angle, α , to the axis at which light can travel through the core without escaping is 14°. Calculate the refractive index of the cladding. See diagram opposite. [3]

4(b)	(iii)	Calculate the DIFFERENCE in times taken for a pulse to travel through 1.6 km of fibre by the routes in (b)(i) and (b)(ii). [2]

5(a)	Magnesium has a WORK FUNCTION of 5.9 × 10 ⁻¹⁹ J. What does this statement mean? [1]					
(b)	Calculate the maximum kinetic energy of electrons ejected from a magnesium surface by ultraviolet radiation of frequency 1.16 × 10 ¹⁵ Hz. [2]					

5(c)	Explain in physical terms why electrons are not emitted when radiation of frequency 8.21 × 10 ¹⁴ Hz (instead of the original frequency) falls on a magnesium surface. Support your answer with a calculation. [2]

5(d) The graph shows how the maximum kinetic energy, $E_{k\max}$ of electrons ejected from a magnesium surface varies with the frequency, f, of ultraviolet radiation falling on the surface.



State the physical quantities represented by:

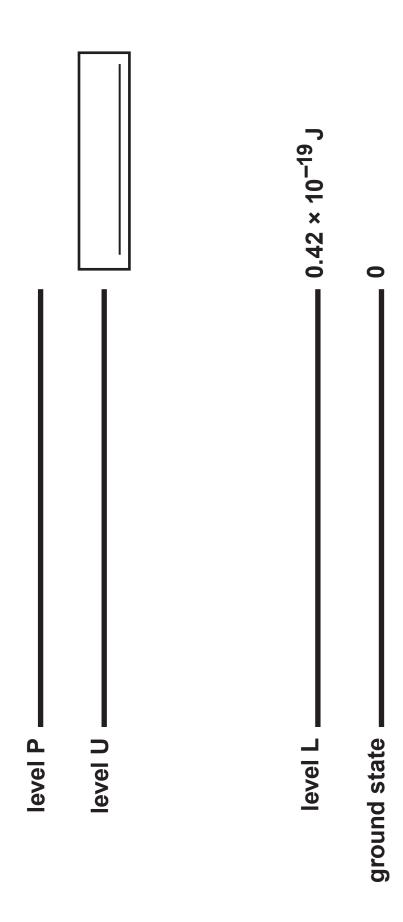
(i) the gradient; [1]

(ii) the intercept on the $E_{k\text{max}}$ axis; [1]

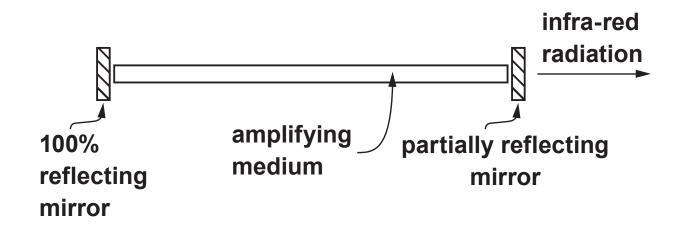
(iii) the intercept on the f axis. [1]

6(a)	of wavelength 1064 nm.				
	(i)	Explain what 'coherent' means in this sentence. [2]			
	(ii)	Calculate the photon energy. [2]			

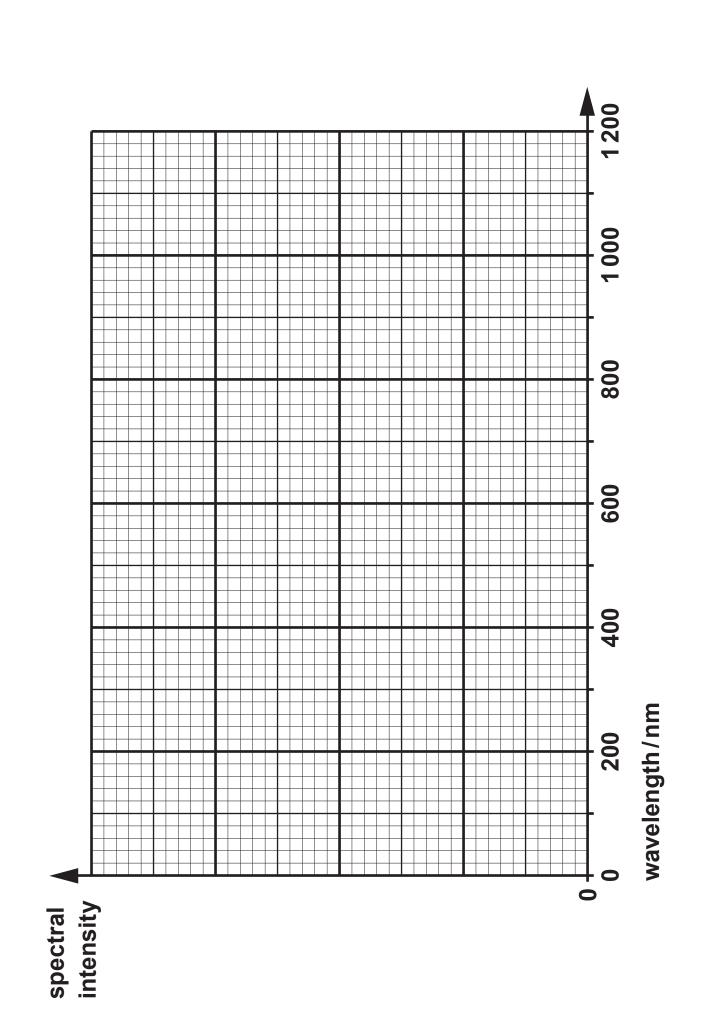
6(a)	(iii)	Calculate the number of these photons leaving the laser per second. [1]
	(iv)	A simplified energy level diagram shown opposite for this (four level) laser is given.
	(I)	SHOW, WITH AN ARROW, on the diagram opposite the transition associated with emission of the infra-red radiation. [1]
	(II)	In the box provided in the diagram



6(b) 'Light' amplification occurs as the radiation passes through the amplifying medium in the laser cavity.



Explain how light amplification occurs. Start by explaining what is meant by STIMULATED EMISSION, referring to the diagram in (a)(iv). [4]



The star Sirius A has a surface temperature of

.

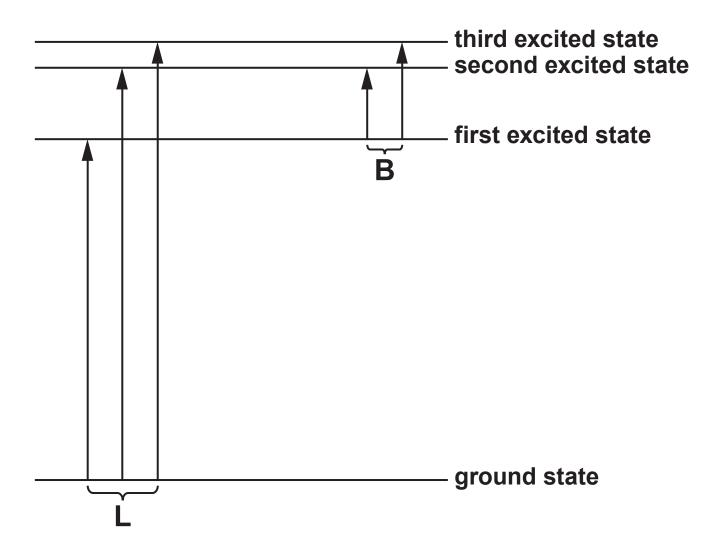
	9900 K and a luminosity (total power output of electromagnetic radiation) of 1.00 × 10 ²⁸ W.						
(a)	(i)	Calculate the star's wavelength of peak spectral intensity. [2]					

7(a) (ii) Sketch on the axes opposite a graph of spectral intensity against wavelength for the continuous spectrum of Sirius A.

(Note: make the peak spectral intensity three or four large squares above the wavelength axis.) [2]

7(a)	(iii)	What colour would you expect Sirius A to be? [1]	
	lles (
(b)		tefan's Law to calculate the diameter of A. [3]	

7(c) The diagram shows the lowest energy levels of a hydrogen atom, and five possible transitions between these levels.



(i) Name the process (involving photons) which is responsible for the transitions. [1]

7(c)	(ii)	Briefly describe the observed feature of the spectrum of a star which this process explains. [1]
	(iii)	All the transitions shown in the diagram take place in the atmosphere of Sirius A. State which group of transitions, L or B, is almost completely absent in a much cooler star, giving a reason for your answer. [2]

o(a)	the interaction below sometimes occurs.									
	p	+	р –	-	р	+	n 	+	π +	
	(i)		WRITE the quark make-up of each particle in the spaces provided above. [2]							
	(ii)	BA tha	RYON It bary	NUME on nu	BER (CONSI	on con ERVAT assign non-b	TON. ed thu	Note	
	(iii)	or	electro	omagn	etic)	this is	tion (s likely hoice.	to be	, weak	

8(a) (iv) State ONE quantity, other than BARYON NUMBER or LEPTON NUMBER, which is conserved in this interaction. [1]

(b) Another interaction which can occur when two protons collide at high energies is:

$$p + p \longrightarrow {1 \over 1}H^+ + e^+ + v_e$$

2 1H⁺ represents a deuterium (heavy hydrogen) nucleus.

(i) WRITE the LEPTON NUMBER of each particle in the spaces provided above. [1]

8(b)	(ii)	State what type of interaction this is, and why the interaction is important to life on Earth. [3]

END OF PAPER