UNIT *G*482

Module 5

2.5.4

Energy Levels in Atoms

- Candidates should be able to :
  - Explain how spectral lines are evidence for the existence
    of discrete energy levels in isolated atoms (i.e. in a gas
    discharge lamp).
  - Describe the origin of emission and absorption line spectra.
  - Use the relationships:


$$hf = E_1 - E_2$$

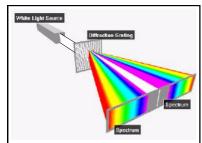
$$\frac{hc}{\lambda} = E_1 - E_2$$

#### • SPECTRA

We have already seen how a visible light spectrum can be formed by directing a narrow beam of white light at a triangular glass prism or at a diffraction grating.

The spectrum obtained is <u>CONTINUOUS</u> (i.e. there are no gaps in it) and contains light wavelengths in the range ~400 nm to ~700 nm.



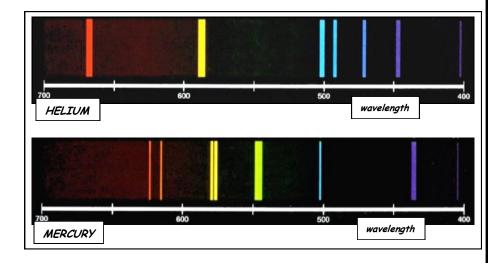


## EMISSION LINE SPECTRA

When a gas discharge lamp is viewed through a narrow slit and a diffraction grating, an **emission line spectrum** is seen.

This consists of separate coloured lines (images of the slit) on a black background. Each coloured line has its own unique wavelength.

The line spectra shown below are those obtained using helium and mercury vapour lamps.



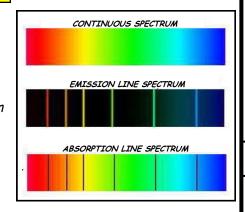
The line spectrum for any given element is unique and can therefore be used to identify the element.

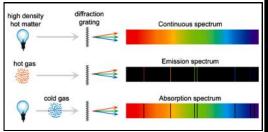
The British astronomer William Huggins successfully identified the most common elements found in stars by studying the emission line spectra obtained from starlight.

### ABSORPTION LINE SPECTRA

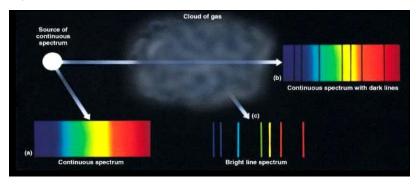
Absorption line spectra are obtained when white light has passed through cool gases and they consist of black lines on a continuous white light spectrum background.

The black lines are formed because the elements present in the cool gas have absorbed certain discrete wavelengths of the white light passing through the gas.





A star emits white light containing all the wavelengths in the visible spectrum and when this light passes through the cooler outer layers of the star certain wavelengths will be absorbed to give an absorption line spectrum.



The Sun's spectrum (shown above) has many dark lines (absorption spectra) which are caused when light of specific wavelengths is absorbed by the cooler atmosphere around the Sun.

It should be noted that the dark lines correspond to the emission lines of the various elements contained in the atmosphere through which the Sun's light passes. This is because atoms can emit or absorb at the same wavelengths.

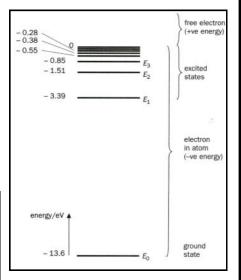
#### • THE ORIGIN OF LINE SPECTRA

The appearance of line spectra (i.e. that the lines represent light of certain discrete wavelengths only) tells us that the electrons in atoms can only absorb or emit photons of certain fixed energies. This means that the electrons in an atom can only have certain fixed values of energy.

The diagram opposite shows the permitted or allowed energy levels for the simplest atom (hydrogen) consisting of a single proton and a single electron. The electron cannot have an energy which lies in between these levels.

#### NOTE

The energy levels have negative values. This is because the electron is held within the atom by the electrostatic attraction of the nucleus and energy has to be supplied to remove it from the atom.



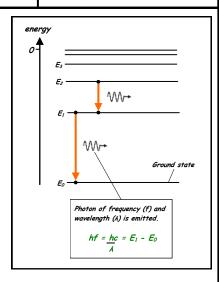
UNIT *G*482

Module 5

2.5.4

**Energy Levels in Atoms** 

 An atom emits light when one of its electrons falls from a higher to a lower energy level. The movement of an electron from one energy level to another is called a transition.



The energy of the emitted photon = The energy lost by the electron in the transition = The energy difference between the two levels involved.

$$hf = \underline{hc} = E_1 - E_0$$

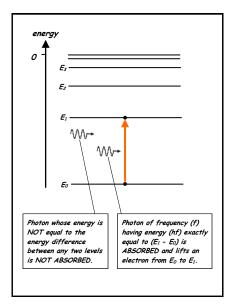
The greater the energy difference between the energy levels involved in a given transition, the greater is the energy of the emitted photon.

Also, since  $hf = hc/\Lambda = E_1 - E_0$ : The greater the energy difference of a transition, the higher is the frequency (f) and the shorter is the wavelength ( $\Lambda$ ) of the emitted photon.

The fact that the atoms of **different** elements have their own **unique** energy levels means that the wavelength of photons emitted are unique to the atom. For this reason, **different elements** produce distinct line spectra from which they can be identified.

We can use similar reasoning to explain how absorption line spectra are produced when white light passes through a cool gas.

White light consists of photons having a continuous range of energies and wavelengths. So when white light passes through a particular gaseous element, the only photons absorbed are those whose energy is exactly equal to one of the energy jumps between the various energy levels of the element concerned.



The resultant observed spectrum is then continuous, except for those particular wavelengths which have been absorbed (i.e. black lines on a continuous spectrum background).

#### ISOLATED ATOMS

The atoms in a gas are considered to be **ISOLATED** atoms because they are relatively far apart and so have minimal interaction with each other. As a result, discrete **LINE SPECTRA** obtained from hot gases.

In solids and liquids, the atoms are much closer together and so there is considerable interaction between the electrons from neighbouring atoms. This gives rise to a large number of closely spaced energy levels. As a result, the electromagnetic radiation emitted from solids and liquids forms spectra in which there are large numbers of lines which are so close together that they appear to be bands (BAND SPECTRA).

FXA @ 2008

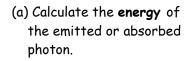
## • PRACTICE QUESTIONS

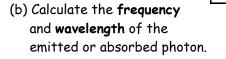
# 1 Complete the following:

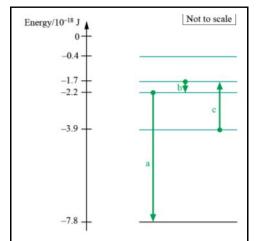
- An emission ...... spectrum has only a few wavelengths, while the ...... spectrum for the same element is a continuous spectrum with those same wavelengths missing.
- Emission ...... spectra are obtained from hot gases because their atoms are relatively far apart and so do not ...... with each other.
- The LINE spectrum from any given element is ...... and can therefore be used to ...... the element.
- LINE spectra are obtained when ...... light has passed through cool gas and they consist of ...... lines on a continuous white light spectrum background.
- At atom emits light when one of its ...... falls from a ...... to a ...... energy level and this movement is called a ......

The diagram opposite shows a simplified energy level diagram for an atom.

The arrows represent three electron transitions between the energy levels. For each transition:





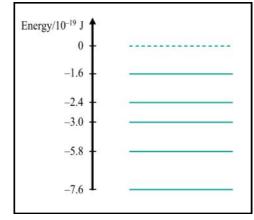


- (c) State whether the transition contributes to an  ${\bf EMISSION}$  or an  ${\bf ABSORPTION}$  spectrum.
- 3 The emission spectrum from a particular element shows three lines of wavelength 445 nm, 586 nm and 667 nm respectively.
  - (a) Calculate the **energies** of the emitted photons which have produced the three lines in the spectrum (i) in  $\mathbf{J}$  and (ii) in  $\mathbf{eV}$ .
  - (b) Draw the **energy level** diagram for an atom of the element which has produced these photons and show the **electron transitions** which have given rise to the three spectral lines.

## HOMEWORK QUESTIONS

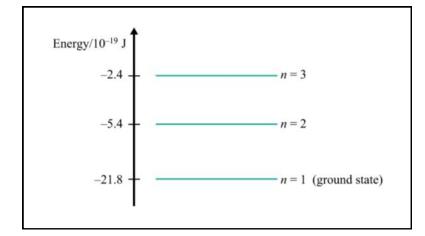
- 1 The spectrum of sunlight has dark lines. These dark lines are due to the absorption of certain wavelengths by the cooler gases in the atmosphere of the Sun.
  - (a) One particular dark spectral line has a wavelength of 590 nm. Calculate the energy of a photon with this wavelength.

(b) The diagram opposite shows some of the energy levels of an isolated atom of helium.



- (i) Explain the significance of the energy levels having negative values.
- (ii) Explain, with reference to the energy level diagram shown above, how a dark line in the spectrum may be due to the presence of helium in the atmosphere of the Sun.
- (iii) All the light absorbed by the atoms in the Sun's atmosphere is re-emitted.
   Suggest why a dark spectral line of wavelength 590 nm is still observed from the Earth.

The diagram below shows some of the energy levels of an isolated hydrogen atom.



The lowest energy level of the atom is known as its *ground state*. Each energy level is assigned an integer number n, known as the principal quantum number. The ground state has n = 1.

- (a) Explain what happens to an electron in the ground state when it absorbs the energy from a photon of energy 21.8  $\times$  10<sup>-19</sup> J.
- (b) (i) Explain why a photon is emitted when an electron makes a transition between energy levels of n = 3 and n = 2.
  - (ii) Calculate the wavelength of electromagnetic radiation emitted when an electron makes a jump between energy levels of n=3 and n=2.
  - (iii) Use the energy level diagram above to show that the energy  ${\bf E}$  of an energy level is inversely proportional to  ${\bf n}^2$ .