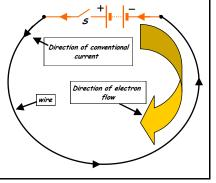
Describe the difference between CONDUCTORS, SEMICONDUCTORS and

INSULATORS in terms of the number density n.

to the negative terminal.

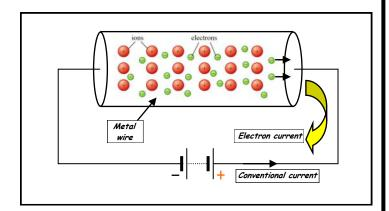
This is the CONVENTIONAL CURRENT **FLOW direction**, but in reality the charge carriers (ELECTRONS) flow in the opposite direction (i.e. from the negative terminal to the positive terminal).



Module 2

2.1.1

Charge and Current



• Inside the metal wire there are some negatively charged **electrons** which are free to move about.

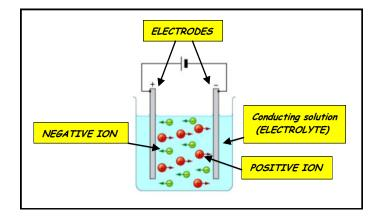
These electrons which are not tightly bound to the metal atoms are called **FREE** or **CONDUCTION** electrons.

When a battery is connected to the wire as shown above, the <u>FREE</u> electrons experience an electric force which causes them to drift between the metal ions towards the positive terminal. It is this electron drift which constitutes the <u>ELECTRIC CURRENT</u>.

• <u>NOTE</u>

- The <u>ELECTRON FLOW</u> direction is opposite to that of the <u>CONVENTIONAL CURRENT</u>.
- There is current at all points in a circuit as soon as the circuit is complete. This is because the charge carriers (i.e. the electrons) are present all around the circuit before a battery is connected and causes them to move.

Sometimes a current can be due to a flow of <u>positively</u> <u>charged particles</u> (proton beam in a particle accelerator). The particle flow direction and the current direction are then the same.



 A current can also be due to <u>positive</u> and <u>negative</u> charges moving in opposite directions.

An <u>ELECTROLYTE</u> contains both positive and negative <u>IONS</u> and when electrodes connected to a cell are placed in such a solution, the negative ions move towards the positive electrode and the positive ions towards the negative electrode.

- CURRENT AND CHARGE
 - <u>ELECTRIC CURRENT (I)</u> is the rate of flow of electric charge (Q) measured in <u>AMPERES (A)</u>.
 - ELECTRIC CHARGE (Q) is measured in COULOMBS (C).

1 COULOMB (C) is the quantity of charge which flows past a point in a circuit in a time of 1 SECOND (s) when the current is 1 AMPERE (A).

So a current of 1 AMPERE means that charge is flowing at the rate of 1 COULOMB/SECOND. (1 $A = 1 C s^{-1}$).

The charge on an electron, $-e = -1.6 \times 10^{-19} C$.

The charge on a proton, $+e = +1.6 \times 10^{-19} C$.

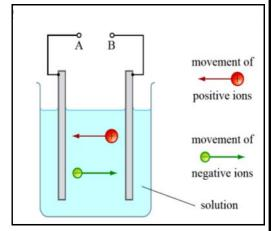
• The amount of charge (ΔQ) flowing past a given point in a time (Δt), when the current is (I) is given by :

$$\Delta Q = I \Delta t$$

The diagram opposite shows a circuit in which an electric current is passed through a solution which contains both positive and negative ions.

A cell is connected between A and B.

Copy the diagram and complete it as follows:



- (a) Use an arrow to show the direction of the current in the solution.
- (b) Use an arrow to show the direction of the current in the wires.
- (c) Add *a cell between A and B*, indicating the positive and negative terminals of the cell.
- (a) A lamp has a current of 3.5 A for a time of 45 minutes. How much charge has flowed through the lamp in this time?
 - (b) Calculate the *current* through a component if *2400 C* of charge passes through it in *32 minutes*.
- 3 A wire forms part of a circuit. Calculate:
 - (a) The **steady current** through the wire if a charge of **400** μ C passes a point in the wire in **8** ms.
 - (b) The *number of electrons* which pass through the wire in 8 ms. (charge on an electron, $e = 1.6 \times 10^{-19} C$).

Module 2

2.1.1

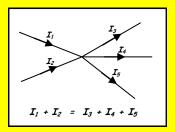
Charge and Current

EQUATION FOR CURRENT IN A CONDUCTOR - I = nAve

4

• KIRCHHOFF'S FIRST LAW

At a junction in a circuit, the sum of the currents entering the junction is equal to the sum of the currents leaving the junction.

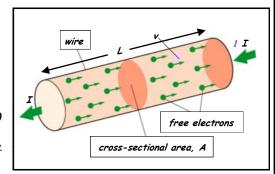


- <u>KIRCHHOFF'S FIRST LAW</u> is a consequence of the principle of the <u>CONSERVATION OF CHARGE</u> (i.e. that the total amount of charge which exits a point in a circuit must equal the total amount of charge which enters the point).
- Kirchhoff's First Law may be verified by connecting <u>AMMETERS</u> at different points in a circuit where the current divides.

The ammeter is connected <u>IN SERIES</u> so that the current being measured flows through it.

The diagram opposite shows a section of a conductor, of length (L), cross-sectional area (A), carrying a current (I).

The current is carried by free electrons, each having a charge (e) and moving with an average drift velocity (v) through the conductor.



The number density (i.e. the number of electrons per m^3) = n.

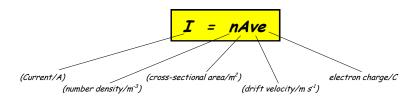
Then, number of free electrons in the section = nAL

And, total charge flowing in the section = nALe

Time taken for the electrons to flow through = L/v

So,
$$current, I = \underline{charge} = \underline{nALe}$$

$$\overline{Time} \qquad \underline{L/v}$$



NOTE

- <u>n is different for different metals</u> (e.g. for copper, $n = 8 \times 10^{28} \, \text{m}^{-3}$).
- \underline{v} is very small (typically, <1 mm s⁻¹). The reason for this is that as the free electrons move along the wire, they have numerous, random collisions with the vibrating metal ions, which makes their motion very haphazard. Thus, even though the actual velocity of an electron between collisions is $\approx 10^6$ m s⁻¹, the average drift velocity $\approx 10^{-3}$ m s⁻¹.

Module 2

2.1.1

Charge and Current

PRACTICE QUESTIONS (2)

_

v = <u>I</u> nAe

So :

• vaI

If the current increases, the drift velocity increases.

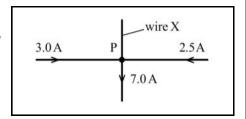
• v a 1/A

The thinner the conductor, the greater the drift velocity. There are fewer electrons in a thinner conductor, so individual electrons must travel faster.

v a 1/n

The greater the number of electrons per m3, the smaller the average drift velocity will be.

Use Kirchhoff's first law to determine the size and direction of the current in wire X shown in the diagram opposite.



- A copper wire has a diameter of 0.50 mm. Copper has 8.5×10^{28} free electrons per m^3 . Calculate the mean drift velocity of the free electrons when the wire is carrying a current of 2.5 A. (Charge on an electron, $e = 1.6 \times 10^{-19}$ C).
- Calculate the *current* in a gold wire of diameter 0.84 mm, given that the mean drift velocity of the conduction electrons in the wire is 0.08 mm s^{-1} and that the electron number density for gold is $6.0 \times 10^{-28} \text{ m}^{-3}$. (electronic charge, $e = 1.6 \times 10^{-19} \text{ C}$).

• CONDUCTORS, SEMICONDUCTORS AND INSULATORS

• <u>CONDUCTORS</u> (metals)

Have a very high electron density (n) (\approx 10 29 m⁻³ = 10 20 mm⁻³). That is what makes them good conductors.

• <u>INSULATORS</u> (rubber, plastic)

Have a much lower electron density (n) ($\approx 10^9 \text{ m}^{-3} = 1 \text{ mm}^{-3}$). This means that there is only 1 electron which is free to move per mm³ and that is why insulators cannot conduct.

• <u>SEMICONDUCTORS</u> (silicon, germanium)

Have an electron density (n) (\approx 10 ¹⁹ m⁻³ = 10 ¹⁰ mm⁻³) which lies between that of a conductor and an insulator. The value of n increases with increasing temperature, which means that it behaves as an insulator when it is cold and as a conductor when it is warm.

HOMEWORK QUESTIONS

A rechargeable battery can supply a current of 0.25 A for 5000 s, before its voltage drops and it needs to be recharged.

Calculate: (a) The *total charge* which the battery can deliver before it needs to be recharged.

- (b) The maximum amount of time it could be used for without being recharged, if the current through it were:
 - (i) 0.40 A,
- (ii) 0.10 A.

FXA @ 2008

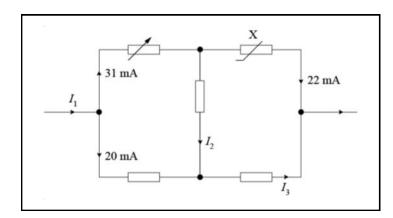
UNIT *G*482

Module 2

2.1.1

Charge and Current

- 2 (a) A charge of 4900 μ C flows past each point in a wire in a time interval of 70 s. Calculate:
 - (i) The *current* in the wire,
 - (ii) The *number of electrons per second* passing each point in the wire *(electron charge, e = 1.6 x 10^{-19} C)*.
 - (b) A cathode-ray tube produces a beam of fast-moving electrons which strike a fluorescent screen. When the beam current is 250 μ A, calculate the number of electrons which strike the screen in 2.5 s. (electron charge, $e = 1.6 \times 10^{-19}$ C).
- 3 (a) State KIRCHHOFF'S FIRST LAW.
 - (b) The diagram below shows part of an electrical circuit.

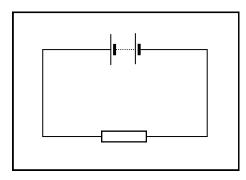


Use *Kirchhoff's first law* to determine the magnitude of the currents I_1 , I_2 and I_3 .

(OCR AS Physics - Module 2822 - January 2004)

- 4 (a) (i) State what is meant by an *electric current*.
 - (ii) A mobile phone is connected to a charger for 600 s. The charger delivers a constant current of 350 mA during this interval. Calculate the total charge supplied to the mobile phone.
 - (b) The diagram opposite shows a resistor connected to a d.c. supply.

State the *direction of electron flow* in this circuit.



(OCR AS Physics - Module 2822 - May 2002)

- The length of a copper track on a printed circuit board has a cross-sectional area of $5.0 \times 10^{-8} \, m^2$. The current in the track is $3.5 \, mA$. You are provided with the following useful information about copper.
 - 1 m 3 of copper has a mass of 8.9 x 10 3 kg.
 - 54 kg of copper contains 6.0×10^{26} atoms.

In copper there is roughly one electron liberated from each atom.

- (a) Show that the *electron number density (n)* for copper is about $10^{29} m^{-3}$.
- (b) Calculate the *mean drift velocity* of the free electrons.