

UNIVERSITY OF CAMBRIDGE INTERNATIONAL EXAMINATIONS General Certificate of Education Advanced Subsidiary Level and Advanced Level

GEOGRAPHY 9696/32

Paper 3 Advanced Human Options

May/June 2010

INSERT

1 hour 30 minutes

READ THESE INSTRUCTIONS FIRST

This Insert contains all the Figures referred to in the questions.



[Turn over

Fig. 1 for Question 1

Model linking agricultural change to inequalities between farmers

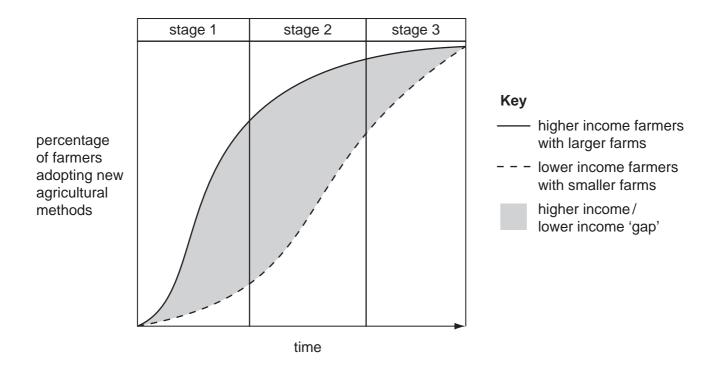
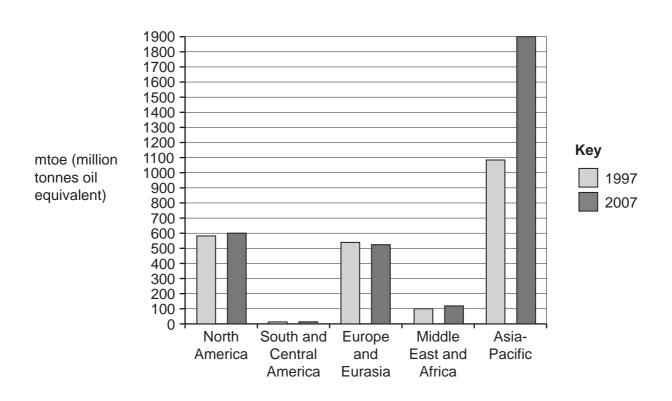


Fig. 2 for Question 3

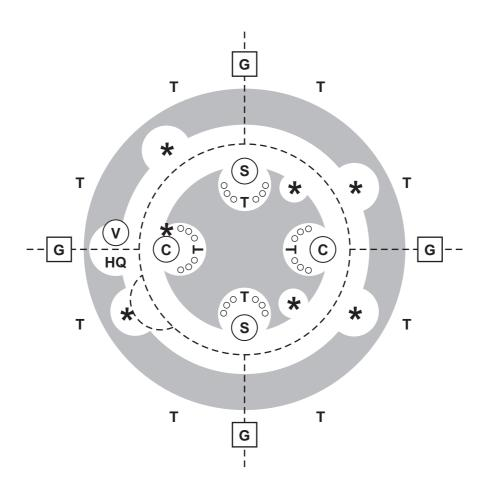
Global consumption of coal, 1997 and 2007



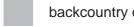
9696/32/INSERT/M/J/10

Fig. 3 for Question 6

A model for the management of national parks in the USA



Key



backcountry or wilderness

front country or developed corridor

surfaced road

* car park with information point

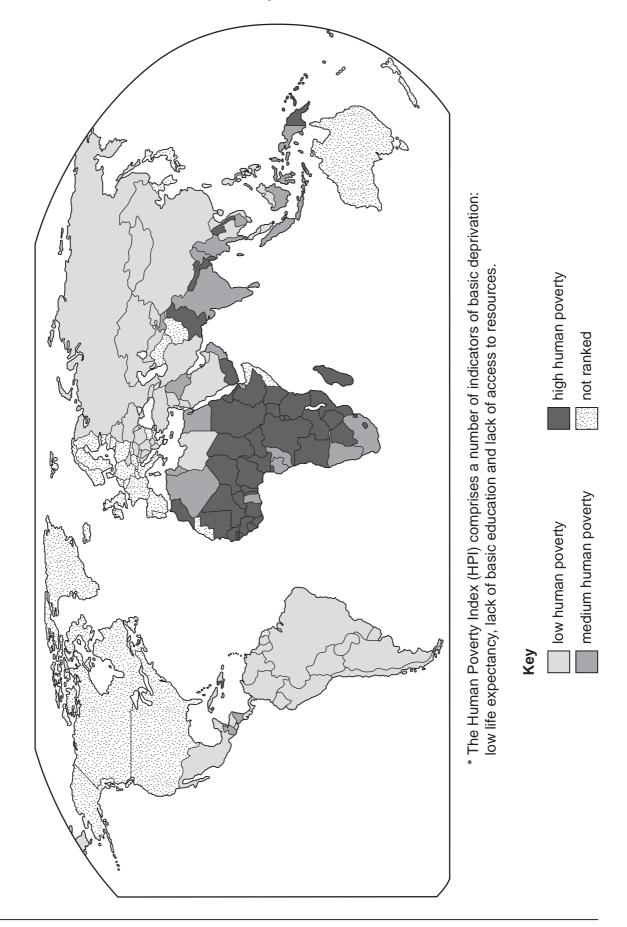
gateway settlement

 $^{\circ}_{\circ}$ $^{\circ}_{\circ}$ marked trail

- Т wilderness trail starting point
- HQ park headquarters
- campsite
- services
- visitor centre

Fig. 4 for Question 7

Human Poverty Index*, by country, 2008



Permission to reproduce items where third-party owned material protected by copyright is included has been sought and cleared where possible. Every reasonable effort has been made by the publisher (UCLES) to trace copyright holders, but if any items requiring clearance have unwittingly been included, the publisher will be pleased to make amends at the earliest possible opportunity.

University of Cambridge International Examinations is part of the Cambridge Assessment Group. Cambridge Assessment is the brand name of University of Cambridge Local Examinations Syndicate (UCLES), which is itself a department of the University of Cambridge.