

General Certificate of Education June 2010

Design and Technology: Product Design (3D-Design) 1551

PROD1 Materials, Components and Application

# Final

Mark Scheme

Mark schemes are prepared by the Principal Examiner and considered, together with the relevant questions, by a panel of subject teachers. This mark scheme includes any amendments made at the standardisation meeting attended by all examiners and is the scheme which was used by them in this examination. The standardisation meeting ensures that the mark scheme covers the candidates' responses to questions and that every examiner understands and applies it in the same correct way. As preparation for the standardisation meeting each examiner analyses a number of candidates' scripts: alternative answers not already covered by the mark scheme are discussed at the meeting and legislated for. If, after this meeting, examiners encounter unusual answers which have not been discussed at the meeting they are required to refer these to the Principal Examiner.

It must be stressed that a mark scheme is a working document, in many cases further developed and expanded on the basis of candidates' reactions to a particular paper. Assumptions about future mark schemes on the basis of one year's document should be avoided; whilst the guiding principles of assessment remain constant, details will change, depending on the content of a particular examination paper.

Further copies of this Mark Scheme are available to download from the AQA Website: www.aqa.org.uk

Copyright © 2010 AQA and its licensors. All rights reserved.

#### COPYRIGHT

AQA retains the copyright on all its publications. However, registered centres for AQA are permitted to copy material from this booklet for their own internal use, with the following important exception: AQA cannot give permission to centres to photocopy any material that is acknowledged to a third party even for internal use within the centre.

Set and published by the Assessment and Qualifications Alliance.

# **JUNE 2010 SERIES**

## **COMPONENT NUMBER: PROD1**

## **COMPONENT NAME: Materials, Components and Application**

## **Question 1**

## **(a)**

Ferrous	Mild steel	Stainless steel	High carbon steel	
Other Ferrous	Cast Iron	Medium Carbon Steel		
Non Ferrous	Aluminium	Copper	Silver	
Other Non	Gold	Lead	Tin	
Ferrous	Platinum	Titanium	Zinc	

No to steel Low carbon steel – same as mild steel

(b)	(i)	Metal: e.g. silver Use: e.g. Jewellery	1 mark
	(ii)	E.g. Silver can be soldered which is needed to make rings. When polished, silver has an attractive aesthetic appearance.	2 marks 0 = No metal named

## **TOTAL FOR QUESTION 1: 9 Marks**

6 marks

(a) Veneered MDF Used in table tops.

#### **Breakdown:**

1 mark for material. 2 marks 1 mark for application. If material is missing but application is suitable for a man made board, give the mark.

(b) Man- made boards are available in long wide boards which removes the need to join lots of smaller pieces together when making things like table tops, work surfaces, etc.

Man-made boards are stable. They do not warp or twist like natural timber can.

Environmentally friendly made from scrap woods.

Accept cheaper than solid timber.

#### Breakdown:

1 mark per advantage.

3 marks

(c) This is the Forest Stewardship Council (F.S.C) logo. It indicates that the timber is sourced from sustainable forests.

NB. Do not need to say what F.S.C means

#### **Breakdown:**

1 mark for correctly stating Forest Stewardship Council. 1 mark for explanation or 2 marks simply two marks for a reasonable explanation alone.

#### **TOTAL FOR QUESTION 2: 7 Marks**

Modelling – Extruded polystyrene foam (Styrofoam)	1 mark
Design sketching –	
Layout paper	
Bleed proof paper	1 mark
Marker rendering - Bleed proof paper Layout paper	1 mark
<b>Retail packaging with a clear window for display</b> – Acetate	1 mark
Each answer can only be used once. If the same answer is given in more than one box – only reward one of the answers.	

# **TOTAL FOR QUESTION 3: 4 Marks**

#### (a) Carbon Fibre Reinforced Polymer (Tennis racquet)

CFRP is very lightweight which makes it easier to hold and swing than traditional alternatives.

CFRP can be moulded into a variety of shapes to make ergonomic grips, etc. CRFP can be strong.

#### Alternative answers:

CFRP looks stylish and can be painted or have applied graphics printed on. CFRP can be reinforced with alloy mesh to increase tensile strength.

#### Breakdown:

1-2 marks per relevant point. 2 marks where point is explained or further detail given. 4 marks

If a list of generic points – max 2 marks. e.g. it is lightweight, scratch resistant, etc.

#### (b) Concrete (Garden ornament)

Concrete can be cast into a re-usable mould which is much easier than carving stone. Concrete can be coloured with pigments to increase aesthetic qualities.

#### Alternative answers:

Concrete or its constituent parts are more readily available than stone. Concrete can have different aggregates added to give it the appearance of stone at a fraction of the cost. Weather resistant

#### Breakdown:

1-2 marks per relevant point. 2 marks where point is explained or further detail given. 4 marks

If a list of generic points – max 2 marks. e.g. it is lightweight, scratch resistant, etc

#### (c) Liquid Silicon Rubber (Mobile phone cover/skin)

LSR provides impact resistance so the phone might be protected if accidentally dropped. LSR is flexible and so will stretch over the phone to allow the cover to be put on or removed.

Pigments can be added/ phosphoresent pigments (glow-in-the-dark)

#### Alternative answers:

LSR can be injection moulded over the top of other polymers to provide a textured grip.

LSR has a rubber like texture which is comfortable to hold.

#### Breakdown:

1-2 marks per relevant point. 2 marks where point is explained or further detail given. 4 marks

If a list of generic points  $-\max 2$  marks.

e.g. it is lightweight, scratch resistant, etc

#### (d) Beech (Chopping board)

Beech is a close grained hardwood which is needed to help prevent food being absorbed into the chopping board. Beech has good hardness which helps it to resist cutting from knives. Aesthetic – suits modern kitchens

#### Alternative answers:

Beech is non toxic and therefore will not contaminate food.

Beech does not leave a taste.

#### **Breakdown:**

1-2 marks per relevant point. 2 marks where point is explained or further detail given. 4 marks

If a list of generic points – max 2 marks. e.g. it is lightweight, scratch resistant, etc

**(e)** 

#### Titanium (Wrist watch strap and casing)

Titanium is a very hard metal which withstands scratching which will maintain the aesthetic appearance of the watch.

Titanium is a very lightweight metal which makes it very comfortable to wear.

#### Alternative answers:

Titanium has an attractive patina or colour which makes it appealing.

Titanium still has a 'prestige' which makes it desirable as a piece of jewellery.

- Recyclable

- Strength - weight ratio good.

#### **Breakdown:**

1-2 marks per relevant point. 2 marks where point is explained or further detail given. 4 marks

If a list of generic points – max 2 marks.

e.g. it is lightweight, scratch resistant, etc

#### **TOTAL FOR QUESTION 4: 20 Marks**

(a) LDPE is a thermoplastic which is needed for the blow moulding process which does not work with thermosets.

LDPE is recyclable which is desirable in a short lifecycle packaging product like this. LDPE is flexible which allows the bottle to be squeezed to push the liquid out.

#### Alternative answers:

LDPE can have a pigment added which gives the product good aesthetic qualities. LDPE is not affected by the contents of the bottle, it is completely waterproof and so will hold the liquid.

LDPE is durable and will last for as long as needed by the consumer. It will withstand usual wear and tear of being used in a kitchen.

-Lightweight

-Looks good

-Good strength – weight ratio

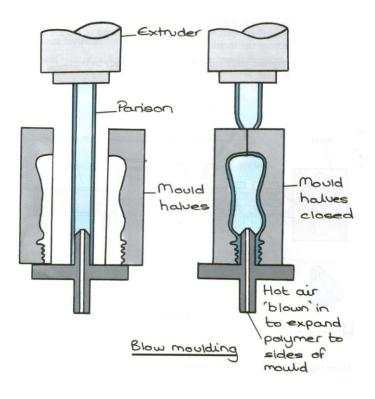
-Does not affect contents

#### **Breakdown:**

1-2 marks per relevant point. 2 marks where point is explained or further detail given. 6 marks

If a list of generic points – max 3 marks. e.g. chemical resistant, lightweight, can be blowmoulded.

(b) Answer: (Note diagram for illustration only) mould design may differ to reflect product shape. Do not expect same level of line accuracy.



LDPE granules are heated and made into a molten state. The polymer is extruded in a tube form known as a 'Parison'. The mould halves close on the 'Parison' and trap the base together. Air is blown into the Parison which is forced out to the sides of the mould where it cools.The moulds open, releasing the product. Flash is removed.

#### Breakdown

(c)

0 – 3 marks
4 – 6 marks
7 – 10 marks
4 marks

• Better use of appropriate terminology

2 marks per statement

### **TOTAL FOR QUESTION 5: 20 Marks**

(a)	(i)	Stainless steel/ Aluminum/ Aluminum alloy only.	1 mark
	( <b>ii</b> )	Stainless steel is a tough metal, therefore it withstands impact from being dropped accidentally.	6 marks
		Stainless steel does not corrode. This makes it aesthetically pleasing and pleasant to	
		drink from. Consumers would be put off if the cup was rusty.	
		Stainless steel can be formed by compressive forces because it is malleable. The	
		processes of spinning or press forming need this property.	
		- Strength	
		- Lightweight	
		- Hard/ not scratch easily	

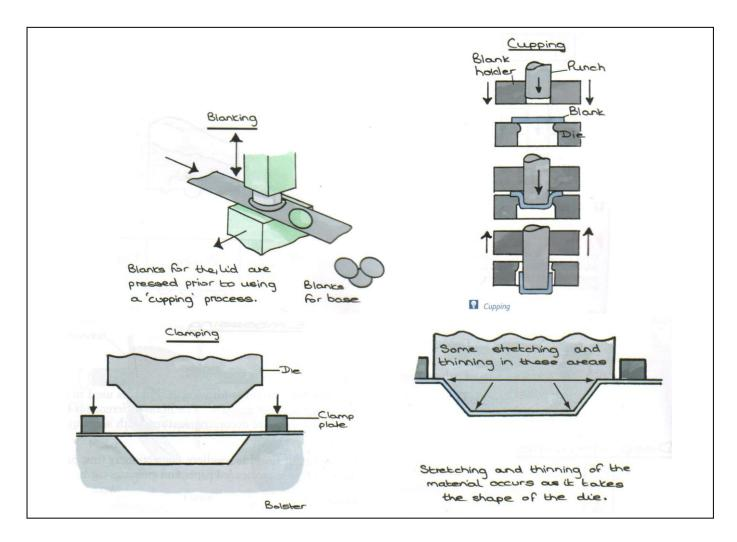
#### **Breakdown:**

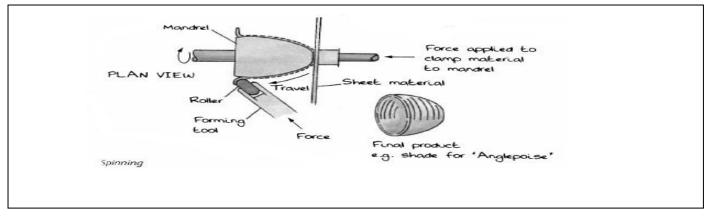
1-2 marks per relevant point. 2 marks where point is explained or further detail given.

A list of points - max 3 marks.

(iii) Accept either spinning or press forming/cupping/deep drawing. Accept details of Blanking.

**Note:** Diagrams for illustration only. Dies may differ according to product shape. Do not expect same level of line accuracy.





### **Stages:**

Sheet steel is unrolled from stock material

Material may be annealed to increase ductility Material is punched to make a blank.

Material clamped onto press former

Die moves down using hydraulic pressure and pushes into the material. Material takes the shape of the dies.

Product removed for de-burring and cleaning.

## Breakdown

	DICARUOWII	
	<ul> <li>Basic diagram of a suitable manufacturing process with a few points labelled         <ul> <li>(1 mark for stating 'spinning')</li> <li>E.g. simple diagram of press forming dies. Generic die (doesn't resemble product) with little detail. Labels missing. Major points missing.</li> </ul> </li> </ul>	0 – 3 marks
	<ul> <li>Better diagram of a suitable manufacturing process with all points labelled and some explanatory notes.</li> <li>E.g. die resembles product, some specific parts correctly labelled such as die, clamp, etc. Step by step process in note form but may have some steps missing or lacks clarity.</li> </ul>	4 – 6 marks
	<ul> <li>Detailed diagram with all points labelled and a good explanation of the process</li> <li>E.g. Die clearly resembles the product. Details of die/punch, bolster, clamping ring,</li> </ul>	
	etc. Step by step process is correct with few if any details missing for the top mark. 7 marks max if no diagram	7 – 10 marks
(iv)	Polypropylene or LDPE/ HDPE/ ABS /HIPS.	1 mark
	Do not accept acrylic or polycarbonate	
( <b>v</b> )	PP is a food grade polymer which will not contaminate the drink/ non toxic. PP is an insulator which helps to keep the drink warm and keeps the outer of the cup cool to touch. PP is a thermoplastic and therefore can be injection moulded.	
	- Durable	
	- Good chemical resistance	
	Breakdown:	
	1 - 2 marks per relevant point. 2 marks where point is explained or where additional detail is given.	

If polymer given in part (iv) is incorrect still award credit for appropriate points in part (v).

If no polymer written in part (iv) award zero marks in part (v) If generic list of points – max 3 marks.

- (b) Finger grips shaped into handle.
  - Use has the option of holding the handle or grasping the cup.
  - Tapered shape of the cup is good for grip as it accommodates different hand sizes.
  - Slide opening on the top to reveal small aperture for drinking on the move.
  - Wide and deep rim to allow for ease of raising cup to lips and prevent spillage.
  - Groove on twist off top to improve grip.
  - Multi-start thread on top for ease of putting top on
  - Air gap between polymer insert and stainless steel outer keeps the outer cool.
  - Polymer insulates user from hot contents.
  - Handle could be longer to accommodate wider palm line.
  - Gap between cup and handle could be bigger to accommodate larger fingers.
  - Slide opening is a possible place for dirt and germs to collect
  - Sensible improvements
  - Use of SMART materials
     e.g. pigments to show
     hot/cold,
     phosphorescent pigments for night use.
     16 marks
  - Polymorph for handle

Basic evaluation of ergonomic and safety features with limited 1/2 improvements	0-5 marks
Better evaluation of ergonomic and safety features with $2-3$ improvements and supporting diagram	6 – 10 marks
Detailed evaluation of ergonomic and safety features with well explained improvements	11 – 16 marks
Do not award more than 1 mark for basic descriptions (e.g. has handle so it is easier to hold = 1 mark	Max 12 marks for no diagrams

#### **TOTAL FOR QUESTION 6: 40 Marks**

6 marks