

2 hours



UNIVERSITY OF CAMBRIDGE INTERNATIONAL EXAMINATIONS General Certificate of Education Advanced Subsidiary Level and Advanced Level

CANDIDATE NAME		
CENTRE NUMBER	CANDIDATE NUMBER	
COMPUTING Paper 2	Oct	9691/23 ober/November 2013

Candidates answer on the Question Paper.

No additional materials are required.

READ THESE INSTRUCTIONS FIRST

Write your Centre number, candidate number and name on all the work you hand in.

Write in dark blue or black pen.

You may use a soft pencil for any diagrams, graphs or rough working.

Do not use staples, paper clips, highlighters, glue or correction fluid.

DO NOT WRITE IN ANY BARCODES.

Answer all questions.

At the end of the examination, fasten all your work securely together.

The number of marks is given in brackets [] at the end of each question or part question.

This document consists of 16 printed pages and 4 blank pages. UNIVERSITY of CAMBRIDGE

1 The Science Department has a problem keeping track of its equipment. Ashvin has been asked to design and program a solution as his Computing Project.

For Examiner's Use

(a) Ashvin has little programming experience, but has to write code for this program. He starts by writing some pseudocode.

For each statement, describe what is wrong and write a correct version.

(i)	NoOfBalances + 1 ← NoOfBalances	
	Description	
	Correct statement	
		2]
(ii)	IF NoOfPipettes > NoOfBeakers OR < NoOfBottles THEN OUTPUT "Check the numbers"	
	Description	
	Correct statement	
		2]
(iii)	Explain why it is considered bad practice to start a project by writing program code) .
	r	1]
	l	. 1

(b) This project was the largest computing problem Ashvin had worked on.

His friends wrongly advised him to program a solution as a whole. He decided to break the problem into smaller parts.

State and justify three of the reasons Ashvin gave his friends for breaking the problem into smaller parts.

Reason 1

Reason 2

Reason 3

For Examiner's Use

[6]

Ashvin decides the design will include the following modules:

For Examiner's Use

- Update the equipment file when new equipment is bought.
 - Generate an equipment ID for an item of science equipment.
 - o Input all the data about the piece of equipment.
- Update the equipment file when old equipment is discarded.

(c)	(i)	Describe how a structure diagram will help Ashvin.		
			••••	
			[2]	
	/ii\	Draw a structure diagram for the above modules		

(ii) Draw a structure diagram for the above modules.

[2]

	5				
(d)	Ashvin splits the first alternative module (Generate an equipment ID for an item of science equipment) into two smaller modules:	For Examiner's Use			
	 Generate an equipment ID for an item of science equipment. Store the item record in the resource file. 				
	Re-draw your diagram adding the two new modules.				
	[2]				
(e)	The module that stores all the equipment data needs to receive a data value produced in another module.				
	(i) What data value is this?				
	[1]				

[2]

(ii) Explain how this is done.

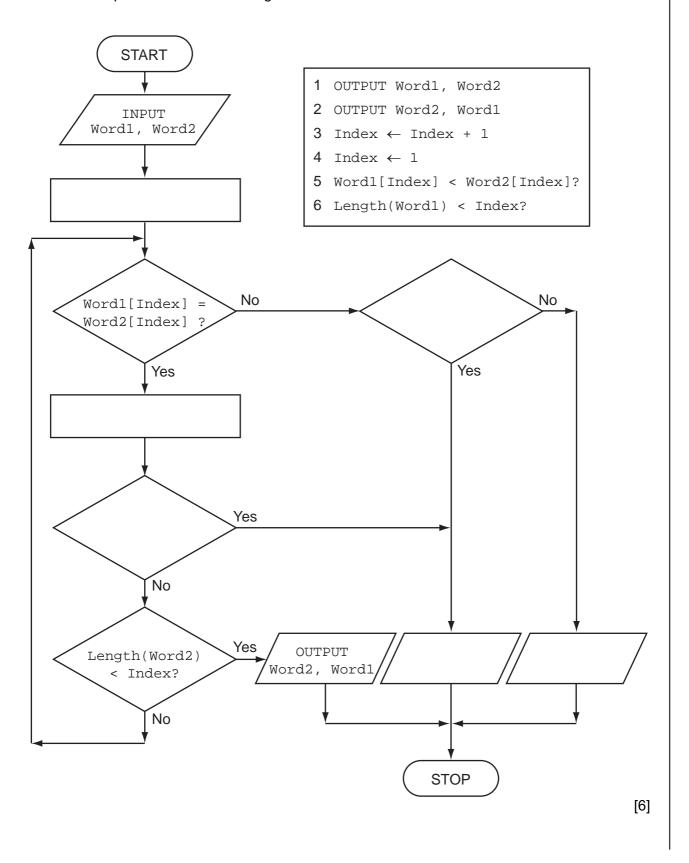
2	(a)	(i)	Explain how individual letters are represented inside a computer system.
			[2]
	((ii)	How does the computer system use this representation to put lower case letters into alphabetical order?
			[11

(b) Part of Ashvin's program will involve comparing equipment names, such as "cable" and "capacitor".

For Examiner's Use

The flowchart outputs the two words in alphabetical order.

Complete the flowchart using the statements in the box below.



(c) Ashvin will use an array Equipment to hold equipment names.

In a high-level programming language:

• declare the array of size 500
• initialise the array

Programming language

Code

For Examiner's Use

(d) Ashvin needs to design the code for a part of the program that decides where equipment is kept.

- If the item has an ID less than 2000 it will be kept in the Physics Laboratory.
- If the item has an ID between 2001 and 4000 it will be kept in the Biology Laboratory.
- If the item has an ID between 4001 and 8000 it will be kept in the Chemistry Laboratory.
 - o If the item has an ID ending in a zero it will have to be kept in a locked cabinet.

Write pseudocode that processes the variable ${\tt EquipID}$ and outputs where the equipment is kept, using nested IF statements.

(e)	In a high-level programming language write code that carries out the selections using a CASE/SELECT statement.
	Programming language
	Code
	[5]

Question 3 begins on page 12.

3 (a) An interface is to be designed to add a new piece of equipment. The user will:

For Examiner's Use

- enter the name of the equipment
- choose the science subject it will be used in
- if Chemistry, indicate if secure storage is necessary
- select the purchase date

The program generates and displays:

- a new equipment ID
- where the equipment is to be kept

The user must be able to save the data, clear/cancel the input, and move on to entering another piece of equipment.

Design a graphical user interface (GUI). Pay particular attention to layout and effective use of the controls you would expect to find in a GUI.

Add new equipment			

[6]

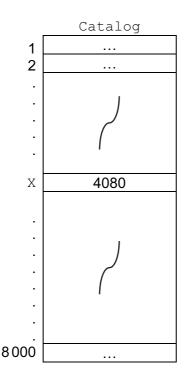
b)	A report will show all the items that have been entered on a particular day.			
It will show each equipment ID and where the equipment is kept. Equipment same science subject will be grouped together.				
	Design the report layout.			
Щ.				

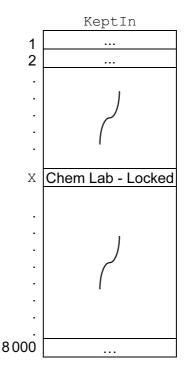
[5]

An array, Catalog, size 8000, data type INTEGER, is used to store the equipment IDs. An array, KeptIn, size 8000, data type STRING, is used to store where a piece of equipment is kept.

For Examiner's Use

A piece of equipment with equipment ID Catalog[X] is kept at KeptIn[X] where X is an integer variable.





Ashvin writes the pseudocode that searches Catalog for a given equipment ID. The output is to be where the piece of equipment is kept.

```
flag ← 0
INPUT P
FOR X ← 1 TO 8000
IF catalog[X] = P
THEN
OUTPUT keptin[X]
flag ← 1
ENDIF
NEXT
IF flag = 0
THEN
OUTPUT "Not Found"
ENDIF
```

(c)	Give four techniques that should have been applied to the pseudocode to make it easier to understand.	For Examiner's Use
	1	
	0	
	2	
	3	
	4	
	[4]	
(d)	Re-write the pseudocode using a REPEAT – UNTIL loop. Make use of the techniques you used in your answer to part (c) .	
	Tel.	

(e)	Ashvin will perform dry runs on the pseudocode using a trace table and a variety of test data. He hopes to find any logic errors and avoid run-time errors occurring later.		
	(i)	State what is meant by a logic error and give an example.	
		Logic error	
		Example	[2]
	(ii)	State what is meant by a run-time error and give an example.	
		Run-time error	
		Example	[2]

© UCLES 2013 9691/23/O/N/13

4

Ash	Ashvin is also learning about recursion. He writes the pseudocode for a recursive function.		
1 2 3 4 5 6 7 8 9	<pre>FUNCTION Calc(X) DECLARE Temp IF X > 0 THEN Temp ← X + Calc(X - 2) ELSE Temp ← 0 ENDIF RETURN Temp ENDFUNCTION</pre>		
(a)	What is the scope of the variable Temp?		
(b)	State the line number which shows that this function is recursive.	[1] [1]	
(c)	List the function calls that are generated by an initial call Calc (5).		
		[3]	
(d)	What will be returned by the call Calc(6)?	[1]	

Permission to reproduce items where third-party owned material protected by copyright is included has been sought and cleared where possible. Every reasonable effort has been made by the publisher (UCLES) to trace copyright holders, but if any items requiring clearance have unwittingly been included, the publisher will be pleased to make amends at the earliest possible opportunity.

University of Cambridge International Examinations is part of the Cambridge Assessment Group. Cambridge Assessment is the brand name of University of Cambridge Local Examinations Syndicate (UCLES), which is itself a department of the University of Cambridge.