

# Principal Examiner's Feedback

October 2016

Pearson Edexcel International Advanced Level in Chemistry (WCH02) Paper 01



# **Edexcel and BTEC Qualifications**

Edexcel and BTEC qualifications are awarded by Pearson, the UK's largest awarding body. We provide a wide range of qualifications including academic, vocational, occupational and specific programmes for employers. For further information visit our qualifications websites at <u>www.edexcel.com</u> or <u>www.btec.co.uk</u>. Alternatively, you can get in touch with us using the details on our contact us page at <u>www.edexcel.com/contactus</u>.

# Pearson: helping people progress, everywhere

Pearson aspires to be the world's leading learning company. Our aim is to help everyone progress in their lives through education. We believe in every kind of learning, for all kinds of people, wherever they are in the world. We've been involved in education for over 150 years, and by working across 70 countries, in 100 languages, we have built an international reputation for our commitment to high standards and raising achievement through innovation in education. Find out more about how we can help you and your students at: www.pearson.com/uk

Summer 2016 Publications Code WCH02\_01\_1610\_ER\* All the material in this publication is copyright © Pearson Education Ltd 2016

# **Grade Boundaries**

Grade boundaries for this, and all other papers, can be found on the website on this link:

http://www.edexcel.com/iwantto/Pages/grade-boundaries.aspx

# WCH02\_01

# **Paper Introduction**

This is the first examination for WCH02/01 in the Pearson Edexcel International Advanced Level October examination period. It uses the same specification and examination style as the January and June Series of examinations so candidates have the opportunity to use any past papers from those examinations to practise their technique. There were some excellent answers but some candidates did not seem to have prepared sufficiently well for this paper.

The mean score for the multiple choice questions in Section A was 13.8. Questions 7 and 13 were found to be the most straightforward, whilst questions 11 and 15 were found to be the most challenging. Successful candidates:

- read the questions carefully and answered the questions as they were set
- used correct scientific terminology in their answers
- had used a range of basic practical techniques when carrying out experiments and understood the reasons for using them
- could carry out unstructured calculations

Some answers were of a lower standard. Less successful candidates:

- did not read the questions carefully and gave answers that were related to the topic being tested but did not answer the question
- did not use correct scientific terminology, for example, they interchanged the words atoms, ions and molecules without understanding what the correct word should be
- could not carry out calculations
- could not write balanced equations
- could not draw accurate organic reaction mechanisms
- were unfamiliar with some pieces of apparatus used in a chemistry laboratory, such as a weighing bottle or a volumetric flask.

In future, candidates need to prepare more thoroughly for the examination.

# WCH02\_01\_Q21ai

## **Question Introduction**

The majority of candidates knew the flame colour for barium ions.

# WCH02\_01\_Q21aii

## **Question Introduction**

Many candidates were able to explain the origin of the flame colour in a flame test. Common errors included: not mentioning electrons, just stating that electrons are excited but not stating where they are moving to and just stating that a colour is seen instead of light or photons are emitted. A few candidates described how to carry out a flame test but that was not required here.

#### Item: QC041900005763

#### **Examiner Comment**

This candidate knows that the colour is caused by the movement of electrons between energy levels but no specific details of the movement are given so this answer scored zero.

#### **Examiner Tip**

Revise the details of how flame colours arise.

Learn the full explanation of the origin of the flame colour in a flame test.

(ii) Explain the origin of the flame colour. (3)Baring Lange 1 and green SHALMLE DOM: NON-DIG An ener ъY le vel thus

# **Examiner Comment**

This candidate has explained the movement of the electrons between energy levels but has not clearly stated that light or photons are emitted as the electrons fall back. This response scored two marks.

# **Examiner Tip**

Learn the full explanation of the origin of the flame colour in a flame test.

				ne flame col							(3)	
40ha	n t	box The	electi	ons gain	u en	Ugy ·	and	thuy	mor	mov	L 10	)
hic	inr	energy	leve	1. The 1	ighir	energ	y lev	el e	lectron	s th	en	
1044	ło	Q	low	entrgy	and	Hay	have	a i	novei	in	a	
	********			4.2					*****	*********		

# Item: QC041900009416

# **Examiner Comment**

This is an excellent answer that scored three marks.

# **Examiner Tip**

Try to give full, concise answers such as this one.

(ii) Explain the origin of the flame colour. (3) electrons are excited to a heated higher Chergy Level the higher energy Lere unstable state, releasing a photon in Process. IF their visible spectrum you can see a is in the

THING I DO DO

# WCH02\_01\_Q21bi-ii

#### **Question Introduction**

Many candidates struggled to write equations to show the thermal decomposition of sodium nitrate and magnesium nitrate. Common errors included: incorrect formulae of the reactants (for example, Na<sub>2</sub>NO<sub>3</sub> and MgNO<sub>3</sub>), not knowing the products of decomposition and not balancing the equations. Candidates would benefit from more practice in writing equations for the reactions in the specification.

## Item: QC041900009407

## **Examiner Comment**

This candidate has written the correct formulae of the reactants. The formula of sodium nitrite is incorrect. The formulae of the products in the decomposition of magnesium nitrate are correct, but the equation is balanced incorrectly. This response scored zero marks.

## **Examiner Tip**

Practise writing balanced equation.

(b) Sodium nitrate and magnesium nitrate decompose when they are heated. Write equations to show the thermal decomposition of each of these nitrates. State symbols are not required. (i) Sodium nitrate (1)NANO3 -> NANO + 02 (ii) Magnesium nitrate

$$Mg(NO_3)_2 \rightarrow MgO + 3NO_2 + 3O_2$$

(1)

ANEA UC NULL WINDE IN

#### **Examiner Comment**

The first equation is correct and scored 1 mark. The second equation is incorrect as magnesium nitrate decomposes to form magnesium oxide, nitrogen dioxide and oxygen.

# **Examiner Tip**

Learn the products formed from the thermal decomposition of Group 1 and Group 2 nitrates and carbonates.

IS HIREN

NI 311MM FOW OU

(b) Sodium nitrate and magnesium nitrate decompose when they are heated.

Write equations to show the thermal decomposition of each of these nitrates. State symbols are not required.

(i) Sodium nitrate

$$Na Nb_3 \longrightarrow Na No_2 + \frac{1}{2}O_2$$
 (1)

(ii) Magnesium nitrate


$$M_{g}(N_{0_{3}})_{2} \longrightarrow M_{g}(N_{0_{2}})_{2} + O_{2}$$
 (1)

# **Examiner Comment**

These equations are not balanced. However, the products are correct in both equations so 1 mark was awarded.

## **Examiner Tip**

Always write balanced equations.



# WCH02\_01\_Q21c

#### **Question Introduction**

Some candidates clearly explained why magnesium carbonate decomposes more readily than sodium carbonate. However, some candidates lost marks as a result of using poor terminology, for example, referring to atoms instead of ions. Most candidates knew that a magnesium ion has a larger charge than a sodium ion but some thought that it was also larger in size. Some candidates thought that the magnesium ion would be polarised and some just stated that the magnesium ion causes more polarisation than the sodium ion but did not say what it polarises. A few candidates wrote about the size, charge and polarising ability of the metal carbonates instead of the cations. Other incorrect ideas included: referring to electronegativity, using polarity for polarising, referring to lattice energy, writing that the bond between the cation and the carbonate is polarised, not making a comparison and comparing the trend down a group instead of the period.

#### Item: QC041900006755

#### **Examiner Comment**

This candidate has written about electronegativity, which is not relevant to this question. They have attempted to write about size but have referred to atomic radius instead of ionic radius. There is no mention of the charge on the cations. This response scored zero marks.

#### **Examiner Tip**

Read the question carefully. The question specifically mentions charge and size of the cations, if you include correct statements about these, you will receive some credit.

Use correct scientific terminology. Ensure that you know the difference between atoms, ions and molecules.

	10000		Nati	٥,
(c) Magnesiu does not.	am carbonate decom	poses rea <u>dily</u> when he		
Explain t	his observation by inc	cluding reference to th	e charge and size of	the cations. (4)
A	gi' Mag	atomic has	a higher	electro negativity
In	a smaller	atomic part	the work	onen 5-dem
810	y are both	ponkuly	charged ions	

#### **Examiner Comment**

This response scored one mark for the higher charge density on the magnesium ion. However, it does not refer specifically to the size of the cations. There is no explanation of the effect of the higher charge density on the anion so no further marks could be awarded.

# **Examiner Tip**

Higher charge density is acceptable for higher charge but it does not clearly state the difference in size of the ions.

(c) Magnesium carbonate decomposes readily when heated but sodium carbonate does not. FAINT CITED IN THREE TUNE UNIT Explain this observation by including reference to the charge and size of the cations. (4) has a higher charge density than & Nat and has defocalised electrons. This means there is these Ma more attraction of the nucleus to the anternost electron. CITE CITES AMEN

#### **Examiner Comment**

This candidate thinks that magnesium ions are larger than sodium ions, which is incorrect. However, the polarising power and distortion of carbonate are correct so two marks were awarded.

#### **Examiner** Tip

Read the question carefully. This question asks for reference to the charge and size of the cations and this candidate has not mentioned the charge.

(c) Magnesium carbonate decomposes readily when heated but sodium carbonate does not. Explain this observation by including reference to the charge and size of the cations. (4)size of the Magnesium ion in the 03 Megnesium Cerbonate is lorger than the size of the Sodium ion in \$\$ sodium carbonate, so ation size is greater, the polarizing of the magnesium ion is greater, leading the đs power greater destortion of the carbonate, so weaken and therefore more radily the More bond decomposes

# **Examiner Comment**

This is an excellent response that scored four marks. It includes all the relevant points and is written

## concisely. Examiner Tip

Try to write clear and concise explanations, such as this one.

Na	Magnesium carbonate decomposes readily when heated but sodium carbonate does not. Explain this observation by including reference to the charge and size of the cations. (4) Mg <sup>Q+</sup> has double the charge of Na <sup>+</sup> and Hg <sup>Q+</sup> is smaller than '. So, Mg <sup>2+</sup> has more polarizing power than Na <sup>+</sup> and an distort the thron cloud around the sign Carbonate ion more easily. Therefore, Hg <sup>2+</sup> is thermally shable than Na <sup>+</sup> and decomposes more readily.
	la construcción de la construcción

# WCH02\_01\_Q21diii

## **Question Introduction**

This question was poorly answered by the majority of candidates. Many answers showed that candidates were unfamiliar with the technique of making up a standard solution. Some candidates had clearly never seen a weighing bottle and assumed that it was an alternative to using a balance rather than a receptacle for putting the solid in on the balance pan. Some candidates identified an error but did not explain the effect the error would have on the titration volume. Some candidates ignored the information in the question and discussed possible errors in carrying out a titration. Candidates would benefit from more experience in carrying out common practical techniques and thinking about the effect any errors will have on the results.

#### Item: QC041900007014

#### **Examiner Comment**

This candidate appears to not know what a weighing bottle is used for. The second error refers to carrying out a titration, which is not relevant to this question. This response scored zero.

## **Examiner Tip**

Carry out practical techniques, such as making up a standard solution, so that you know the correct procedure and can then identify errors.

Error 1	student can	not weigh	(4)	
	ghing boctle	¢e - 8		
ffect on the titratio	n volumes		r	
irror 2 Tha	studiant. Sho	uid pippeta	60r example	
	student she solution qu			
as an <sup>3</sup> be		om 250am3	on order to	tite
os an <sup>3</sup> pe	solution for	om 250am3	on order to	tite

#### **Examiner Comment**

The answer in Error 1 did not score a mark as it refers to carrying out a titration. However, the first statement in Error 2 is correct as is the effect on the titration volume. However, only one mark was scored as there was no explanation for the change in titration volume.

# **Examiner Tip**

When a question asks for an explanation, you must include a reason for your answer. For example, in this answer the candidate could have stated that the titration volume would be less because the concentration of the sodium carbonate will be lower than expected.

Identify <b>two</b> errors that the student made in preparing this solution and explain the effect these errors will have on the titration volumes. (4)	
Error 1 Student did not divide 250 cm? of solution into portions	
of for example 25 cm <sup>3</sup> .	
Effect on the titration volumes. Not going to be reliable since fitration	
cannot be repeated using portions from the same solution.	
Error 2 Some of the hydrated sodium carbonate may remove to the left behavior to the sodium carbonate may remove to the less than the correct value .	nd.
(Total for Question 21 = 19 marks)	

# **Examiner Comment**

This response scored 1 mark for Error 1. The candidate has made an attempt to explain by referring to the concentration and titration, volume but just stating that it is not accurate and will change are not precise enough. You must state how they will change.

# **Examiner Tip**

Give clear reasons for your answers in explanations.

Error 1_he	f nbib	wash	the u	veighing	(4)
bottle	Since	Some of	Na(03	may	be stack on it
Effect on the titration					the
Solution	Nill	not be	ac(wa	ite So	
the tit	ration	Volume	will C	hange	
Error 2 20	n't use	- Gomet	-10-	-transfe-	
Wag-					
Effect on the titration	on volumes				

#### **Examiner Comment**

This is a very good answer that scored three marks. The first error is correct as is the effect on the titration volume but there is not quite enough explanation as 'lesser sodium carbonate' is really just repeating the comment in the error. It would have been better explained in terms of the lower concentration of the sodium carbonate solution. The second error is acceptable, although it would have been better as not shaken instead of not stirred but the candidate has the correct idea that the solution has not been mixed. The explanation is very good.

identify two errors that the student made in preparing this solution and explain the effect these errors will have on the titration volumes.  $\{4\}$ Error 1 There may be solid left in the weighing bottle so not all 2.5 g of them are dissolved. Effect on the titration volumes The volume will become lower WHAT WANT IN THE PARTY INCOME as lesser HCL is needed for lesser solum arbonate Error 2 The solution is not stimed so the concentration are different in different part of eduction. Effect on the titration volumes The fitration volume will vary. higher the concentration part is used, the valuene will be 16 low. vice versa

(Total for Question 21 = 19 marks)

# WCH02\_01\_Q21di-ii

## **Question Introduction**

Some candidates were able to carry out both parts of the calculation correctly and were awarded full marks. Common errors included: mixing up the volumes of sodium carbonate solution and hydrochloric acid, not using the mole ratio of 1:2 from the equation, not multiplying the number of moles of sodium carbonate in 25 cm<sup>3</sup> by 10 to determine the number of moles in 250 cm<sup>3</sup>, not knowing how to calculate the molar mass from the number of moles and the mass of sodium carbonate and not knowing how to determine the value of x. Some candidates used an alternative method to find the value of x in (ii), which is acceptable, but they then needed to calculate the molar mass for the second mark.

#### Item: QC041900006748

#### **Examiner Comment**

(i) This is quite a confused answer with incorrect calculation. However, the candidate has divided the moles of hydrochloric acid by 2 to determine the number of moles of sodium carbonate and this was awarded one mark.

(ii) The candidate has worked out a correct molar mass from the number of moles of sodium carbonate they calculated in (i). They could have scored the second mark if they had used that to calculate the number of moles of water correctly. It should be 12,8 from their molar mass. One mark was awarded.

# **Examiner Tip**

Set out your working clearly so that even if you make a mistake in one step, the examiner can award marks for subsequent steps that are correct.

(d) Hydrated sodium carbonate has the formula Na <sub>2</sub> CO <sub>3-x</sub> H <sub>2</sub> O.	(ii) Calculate the molar mass of Na <sub>2</sub> CO <sub>3</sub> .xH <sub>2</sub> O and hence the value of x. (2)
A student determined the value of x in the formula of a sample of hydrated sodium carbonate. The following procedure was used.	mole = mans minass
<ul> <li>Use 2.50 g of hydrated sodium carbonate to prepare 250 cm<sup>3</sup> of solution.</li> </ul>	
<ul> <li>Use a pipette to transfer 25.0 cm<sup>3</sup> of the sodium carbonate solution to a conical flask.</li> </ul>	$7.4316^{-3}$ $\frac{2.5}{Kmm}$
<ul> <li>Add a few drops of methyl orange indicator to the conical flask.</li> </ul>	B 03/5
<ul> <li>Titrate the solution with 0.105 mol dm<sup>-1</sup> hydrochloric acid until concordant results are obtained.</li> </ul>	\$ m.m = 336.5 <del>x = 11 = 695</del> x = 11.695
The student's mean titre was 16.65 cm <sup>3</sup> .	× 11495
The equation for the reaction is	NA=46
$Na_2CO_3 + 2HCl \rightarrow 2NaCl + H_2O + CO_2$	C = 12
*(i) Calculate the amount, in moles, of sodium carbonate, Na <sub>2</sub> CO <sub>3</sub> , in the 250 cm <sup>3</sup> of solution in the volumetric flask.	© = 48
Voluce of Na2CO3 = 0.025 dm <sup>3</sup> (3)	
Conc. of HCL = 0.105	
total voluce = 0.1665	
La _0.025	
= 0.1415	
mole AHCL = 0.1415 X0.105	
= 0.0148575	
2	
2	
7.43X 6 <sup>-3</sup>	
amount Na <sub>2</sub> CO, in 250 cm <sup>3</sup> =mol	
amount region in 230 cm =magmoi	
14	»

#### **Examiner Comment**


(i) This candidate has carried out the first 2 steps of the calculation correctly but has not taken account of the change in volume to  $250 \text{ cm}^3$ . This response scored two marks.

(ii) They have used their answer to (i) correctly to calculate a molar mass and value for x so scored two marks.

# **Examiner Tip**

Use all the data given in the question and read the question carefully. The question clearly states that candidates need to calculate the number of moles of sodium carbonate in  $250 \text{ cm}^3$  of solution.

If you get an answer that seems incorrect, for example, in this question 2860.4 is extremely high for the molar mass of a hydrated salt and 153 moles of water is obviously incorrect, go back and check your working to see if you can find your error.



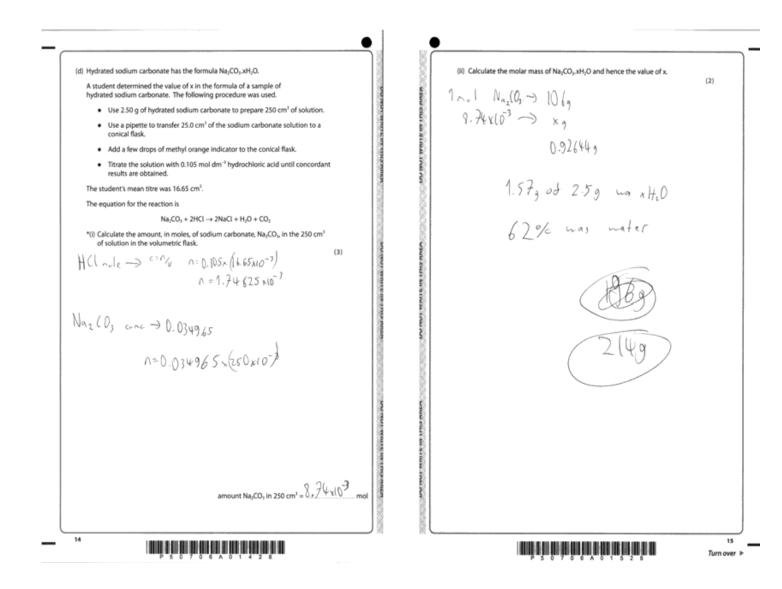
#### **Examiner Comment**

(i) This is correct for three marks.

(ii) The candidate has started the calculation correctly but has calculated the percentage of water instead of the number of moles so scored zero.

#### **Examiner Tip**

Read the question carefully and check that you have answered it and not made up a different question.




#### **Examiner Comment**

This is an excellent answer that scored full marks.

# **Examiner Tip**

Set out your calculation clearly, as in this example.



# WCH02\_01\_Q22a

#### **Question Introduction**

The majority of candidates could identify the halogen as iodine.

## WCH02\_01\_Q22b

#### **Question Introduction**

It was disappointing that a large number of candidates were unable to work out the oxidation numbers of fluorine and oxygen in all of the species in the equation. A significant number thought that oxygen would be -2 in OF<sub>2</sub>, even though fluorine is the more electronegative atom and has the negative oxidation number. Quite a lot of candidates thought that the oxidation number of oxygen in OH is -1, presumably just writing down the overall charge. A common error was to assume that this was a disproportionation reaction. Many candidates tried to explain the redox reaction in terms of gain or loss of electrons, even though the question asked for it in terms of oxidation numbers. Many candidates would benefit from more experience in answering this style of question.

#### Item: QC041900009407

#### **Examiner Comment**

Only 2 oxidation numbers are correct - those in  $F_2$  and  $F^-$ . This response scores zero as the oxidation numbers of oxygen and fluorine in both reactants must be correct for one mark. This candidate has also confused oxidation and reduction. Fluorine has decreased in oxidation number so has been reduced.

#### **Examiner Tip**

Learn the rules for working out oxidation numbers.

Remember that oxidation occurs when there is an increase in oxidation number and reduction occurs when there is a decrease in oxidation number.

(b) Oxygen difluoride, OF<sub>2</sub> is produced in the reaction between fluorine and cold, dilute sodium hydroxide solution.  $2F_2 + 2OH^- \rightarrow OF_2 +$ H<sub>2</sub>O -% 0 -1 0 Give the oxidation numbers of fluorine and oxygen in all of the species in the equation above and use them to explain why this is a redox reaction. (3)Fluorine oxidàses to F by -1. 20HT is reduced From -1/2 to 0 by 1400

#### **Examiner Comment**

The oxidation numbers in the reactants are correct but the products are incorrect as is the explanation. This response scored one mark.

#### **Examiner Tip**

Learn the rules for working out oxidation numbers.

Read the question carefully. This question asks for an explanation in terms of oxidation numbers. You will not be given any credit for explaining it in terms of gain or loss of electrons.

<u>1-10</u> £ (b) Oxygen difluoride, OF<sub>3</sub>, is produced in the reaction between fluorine and cold, dilute sodium hydroxide solution.  $2F_2 + 2OH^- \rightarrow OF_2 + 2F^- + H_2OH^-$ -2 1 0 -2 Ô , øA Give the oxidation numbers of fluorine and oxygen in all of the species in the equation above and use them to explain why this is a redox reaction. (3) Because the contraction to the Ende The because 3Fo grain gain 1 electron (OFo) and so it is reduction as gain of electron is reduction.

#### **Examiner Comment**

This is an excellent answer scoring three marks.

#### **Examiner Tip**

Make sure that you know the rules for working out oxidation numbers.

Write clear explanations for what is oxidised, what is reduced and the reason why.

(b) Oxygen difluoride, OF<sub>2</sub>, is produced in the reaction between fluorine and cold, dilute sodium hydroxide solution. reduch 2F, H;0 Ö -2 +2, -1 -1 Give the oxidation numbers of fluorine and oxygen in all of the species in the equation above and use them to explain why this is a redox reaction. (3) This is a redax reaction hernuse one species undergo OHIJahon while the omer species undergo reduction. In this which has an outdation number of o gets induced to epakon SF. where Oxygen was -2 charge gets aggite to -1 (2F OH And Manafore since both oridation and reduction 1, ł2. place inmultaneously & 71 called a redox readion . In bing -245-1

# WCH02\_01\_Q22c

## **Question Introduction**

Many candidates were able to multiply the chlorine half-equation by four, add it to the thiosulfate half-equation and cancel the electrons to give the overall ionic equation. Common errors included: missing charges on some species, missing a species, not multiplying the chlorine half-equation by 4, multiplying Cl<sub>2</sub> by 4 but forgetting to do the same for the chloride ions, leaving electrons in the overall equation and copying the formula of thiosulfate ions incorrectly.

## Item: QC041900009774

# **Examiner Comment**

This candidate has just added the half-equations together so the overall equation is not balanced and there are electrons on the right-hand side. This equation scored zero.

# **Examiner Tip**

The electrons on the left-hand side and right-hand side must be the same so they cancel. Remember to multiply the half-equations by appropriate numbers so the electrons will cancel.

(c) Chlorine oxidises thiosulfate ions,  $S_2O_3^{2-}$ , to sulfate(VI) ions.

The ionic half-equations for the reaction are

$$Cl_2 + 2e^- \rightarrow 2Cl^-$$

$$S_2O_3^{2-} + 5H_2O \rightarrow 2SO_4^{2-} + 10H^+ + 8e^-$$

Write the overall equation for the reaction.

(1)

$$CI_{2} + S_{2}O_{3}^{2^{-}} + 5H_{2}O \longrightarrow 2C\overline{I} + 2SO_{4}^{2^{-}} + 10H^{\dagger} + 6e^{-}$$

#### **Examiner Comment**

This is an example of a correct answer. The candidate has shown their working and has multiplied the chlorine half-equation by 8 and the thiosulfate half-equation by 2 so there are 16 electrons on bothe sides of the equation. This is acceptable and scored 1 mark.

## **Examiner Tip**

Work out the overall equation by writing down the multiplied half-equations, as shown in this example.

(c) Chlorine oxidises thiosulfate ions,  $S_2O_3^{2-}$ , to sulfate(VI) ions. The ionic half-equations for the reaction are  $\begin{bmatrix} Cl_2 + 2e^- \rightarrow 2Cl^- \end{bmatrix} \neq \delta$   $\begin{bmatrix} S_2O_3^{2-} + 5H_2O \rightarrow 2SO_4^{2-} + 10H^+ + 8e^- \end{bmatrix} \times 2$ Write the overall equation for the reaction.  $4Cl_2 + 16e^- \longrightarrow 16Cl^-$ (1)  $2S_2O_3^{2-} + 10H_2O \longrightarrow 4SO_4^{2-} + 20H^+ \pm 16e^ CUPRUIT eq^n \rightarrow 8Cl_2 + 14e^- + 2S_2O_3^{2-} + 10H_2O \longrightarrow 16Cl^- + 4SO_4^{2-} + 20H^+ 14e^ = 8Cl_2 + 2S_2O_3^{2-} + 10H_2O \longrightarrow 16Cl^- + 4SO_4^{2-} + 20H^+$ 

# WCH02 01 Q22di

# **Question Introduction**

A significant minority of candidates did not read the question carefully and attempted to explain the trend in the boiling temperatures of the hydrogen halides. Many candidates are familiar with instantaneous dipoles or could describe them. However, only a minority of candidates realised that they induce a dipole in a neighbouring molecule. Many candidates mentioned induced dipoles but either did not say where these dipoles are induced, or implied they are within the same molecule. Common errors included: referring to electronegativity, hydrogen bonding, dipole-dipole attractions, ions or delocalised electrons,

#### Item: QC041900009769

#### **Examiner Comment**

This candidate has not read the question and has tried to explain why the London forces increase down Group 7. This response scored zero.

## **Examiner Tip**

Read the question carefully and check that you have answered the question written.

	Hydrogen halide	Boiling temperature / K	
	HF	HF 293 HCI 188	
	HCI		
	HBr	206	
	HI	238	
As we go do	creases .	the electron cloud	
Relative forme		งไม่มีกลึงที่เข้าสินส์และและหนึ่งไปนักวิชันและหนังที่ที่สีพิษณ์พร้าไหน สิงไทร์กงไ	elenden i i i i i i i i erel er el transfere d'ar este d'ere ferette en des der i i i i i i i i i i i i i i i i
Relpusive force outer togi electrons	hell ,		

## **Examiner Comment**

This response scores one mark for the mention of instantaneous dipoles. It would need a clear description of where the induced dipoles are to score the second mark.

# **Examiner Tip**

Revise how London forces arise, and make sure you know the difference between an instantaneous dipole and an induced dipole.

	Hydrogen halide	Boiling temperature / K		
	HF	293		
	HCL	188		
	HBr	206		
	HI	238	]	
Describe how t	are present in <b>all</b> of the se forces arise.		created	(2) b
Describe how t	hese forces arise.	nese compounds. Neak forces cous dipole	Created Hraction	(-)
Describe how t	hese forces arise.		Created Hractin	(-)
Describe how t	hese forces arise.		Created	(-)
Describe how t	hese forces arise.		created	(-)

# **Examiner Comment**

This is an excellent answer that gives a clear description of how London forces arise. It scored two marks.

	Hydrogen halide	Boiling temperature / K	
	HF	293	
	HCl	188	
	HBr	206	
	HI	238	
iensity while	leading to	a temporany	910910
This includes	alpole	in neighbeuning	molecule
leading to	attraction	s botween h	nolocules

# WCH02\_01\_Q22dii

# **Question Introduction**

Many candidates did know that hydrogen iodide has stronger London forces as the molecules have more electrons. A few candidates referred to iodide ions, which is incorrect. Some candidates compared the size or mass of the iodine and bromine atoms but those are not sufficient to score the mark.

# Item: QC041900008575

## **Examiner Comment**

Both of the points that the candidate has written are correct but neither of them explain why the London forces are greater in hydrogen iodide than hydrogen bromide. This response scored zero.

# **Examiner Tip**

Remember that the strength of the London forces increases as the number of electrons in the molecule increases.

(ii) State why the London forces are greater in hydrogen iodide than in hydrogen bromide. (1)because iddine is less reactive than bromine and also is larger in size. \*\*\*\*\*\*\*\*\*\*\*\*\*\* 

# Item: QC041900009402 Examiner

# Comment

This response is correct and scored one.

# **Examiner Tip**

Learn why London forces have different strengths between different molecules.

w	
	(ii) State why the London forces are greater in hydrogen iodide than in hydrogen bromide. (1)
	because Hydrogen iddide nas more electrons than hydrogen bromide
	and a kill the state of the state

# WCH02\_01\_Q22diii

## **Question Introduction**

The majority of candidates identified hydrogen bonding in hydrogen fluoride but not all of them stated that it is stronger than the London forces in hydrogen chloride. Some candidates described why there is hydrogen bonding in hydrogen fluoride but that was not necessary here. A few candidates thought that the London forces are greater in hydrogen fluoride. Some candidates clearly stated that the hydrogen-halogen covalent bond broke when these compounds boil and others did not make it clear whether they were referring to the covalent bond or the intermolecular forces breaking. Candidates should be encouraged to be clear with their scientific language and should avoid the use of the word 'bond' when discussing intermolecular forces unless it specifically refers to hydrogen bonds.

## Item: QC041900008576

## **Examiner Comment**

This candidate has written about covalent bonds, which is incorrect. This response scored zero.

# **Examiner Tip**

Remember that it is only the weak intermolecular forces in simple covalent molecular structures that are broken when the substance melts or boils.

(iii) Explain why the boiling temperature of hydrogen fluoride is higher than that of hydrogen chloride. (2) Hydrogen fluoride & has back none hydrogen lake & ddrakhon be or strong coolert bonds than hydrogen chloride so more energy required to break the bond .

#### **Examiner Comment**

This candidate has identified hydrogen bonding in hydrogen fluoride. However, the phrase 'since hydrogen bonds of HF are stronger than HCl' implies that there is hydrogen bonding in HCl as well, which is incorrect. This response scored one mark. If the candidate had included '...stronger than the London forces in HCl', they would have scored two marks.

(iii) Explain why the boiling temperature of hydrogen fluoride is higher than that of hydrogen chloride. (2) hy drogen + louside berause in hay. 50 SINCE DO than High onpor to break required St

# **Examiner Comment**

This is an excellent answer that clearly explains the difference in boiling temperatures. This response scored two marks.

# **Examiner Tip**

Revise intermolecular forces of attraction so that you can explain differences in boiling temperatures, as shown in this example.

(iii) Explain why the boiling temperature of hydrogen fluoride is higher than that of hydrogen chloride. (2)noleculu hydragen bonding between Hydroge The not. Hydrogen hudian bonding Whereas 000 loride the forces 01 war due 10 .Sti 210 boiling lema These bandy. The LALIA ragu Hubride increases. hudro

# WCH02\_01\_Q22e

# **Question Introduction**

It was disappointing that more candidates could not identify the shapes as tetrahedral and octahedral. Many variations of pyramidal were given and other shapes, such as hexagonal and octagonal. Some candidates worked out the numbers of bond pairs of electrons correctly, although some included lone pairs so lost the mark. Candidates should learn that the shape is caused by the <u>electron pairs</u> arranging to minimise repulsion between them, rather than bonds or atoms.

Predict the shapes of these ions. Fully just	ify your answers
	3+4-1=0=2 (A)
Shape [PCL]+ Tetra hectral	3+6+1=10=5
Shape [PC16] Octahedral	//////////////////////////////////////
Justification	
The PC/4 is tetrehology	as 4 banded pairs O lone pairs
The PCIS is Octahedral	as 6 bonded pairs I lone eles
•	
******	
	(Total for Question 22 = 14 marks)

### **Examiner Comment**

This is an excellent answer with the correct shapes and a clear justification for these shapes. This response scored four marks.

AND ALLY IN TIME TALL AND AND AND AND AND ALLY IN THE AND AND (e) In the solid state, phosphorus(V) chloride exists as [PCl<sub>4</sub>]<sup>+</sup> and [PCl<sub>6</sub>]<sup>-</sup> ions. ollahet Predict the shapes of these ions. Fully justify your answers. PLAy + { 44. 9 (4) tetrahe dral Shape [PCl₄]<sup>+</sup> octahedral Shape [PCl<sub>6</sub>]<sup>-</sup> Justification P 4 bond pair presence of Separation ms, Which Maximm results in of electrons. [PCI,]has DAIY presence elutions, leafs to Maximum pań elcotrons DNW (Total for Question 22 = 14 marks)

# WCH02\_01\_Q23ai

## **Question Introduction**

It was surprising that only a minority of candidates scored full marks for completing this mechanism. Common errors included: omitting the dipole on the C-Br bond or showing full charges, not starting the curly arrow from the OH<sup>-</sup> at the lone pair of electrons, the arrowhead from the OH<sup>-</sup> curly arrow pointing into space or towards a bond and the curly arrow from the C-Br bond starting at the carbon atom or not finishing at the bromine atom. There were quite a number of candidates who just put curly arrows randomly between the atoms and bonds, showing that they did not understand what they mean. A few candidates clearly thought it was a free radical mechanism as they showed curly arrows with half-arrowheads and the formation of free radicals. However, some curly arrows were drawn carelessly and it was not clear whether they were full or half-headed. Candidates would benefit from more experience in writing mechanisms accurately and making sure that they understand the significance of the curly arrows.

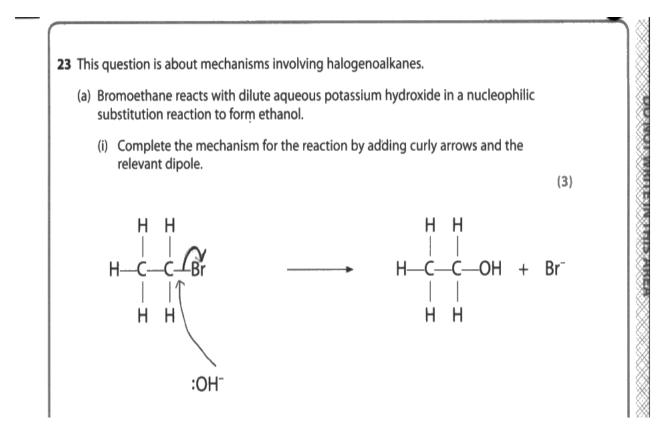
## Item: QC041900008550

## **Examiner Comment**

This response scored one mark for the curly arrow from the C-Br bond to the Br. The curly arrow from the OH<sup>-</sup> ion seems to start from a space above the hydrogen atom.

# **Examiner Tip**

Curly arrows represent the movement of a pair of electrons. They must start from a covalent bond or a lone pair of electrons.

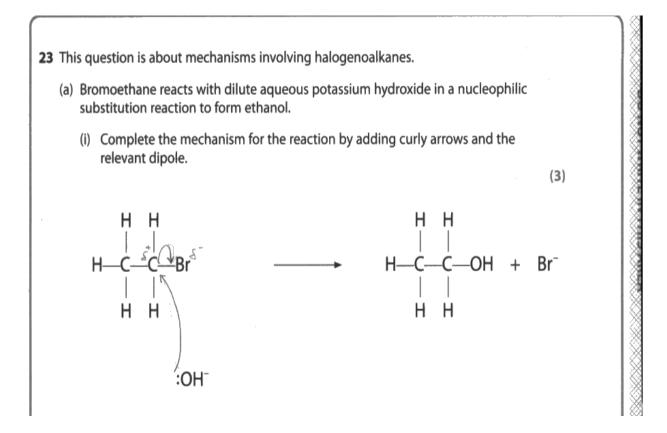


### **Examiner Comment**

The dipole on the C-Br bond is correct and so is the curly arrow from the OH<sup>-</sup> ion as it starts from close to the lone pair of electrons and points towards the carbon atom where the new bond will be formed. However, the curly arrow from the C-Br bond points back at the bond instead of towards the bromine atom. This response scored two marks.

# **Examiner Tip**

Curly arrows should point towards atoms, not bonds.

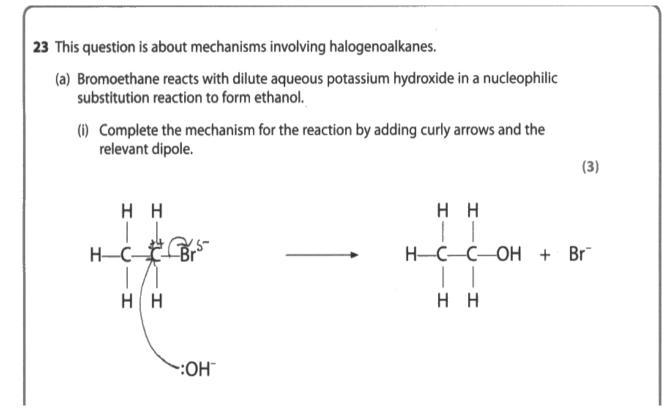


## **Examiner Comment**

This is a good response that scored three marks.

# **Examiner Tip**

Draw the curly arrows accurately, as shown by this example. Don't forget to include the relevant dipole.



# WCH02\_01\_Q23aii

### **Question Introduction**

A significant number of candidates did not read the question carefully and did not take note of 'in this mechanism' at the end of the sentence. As a consequence they wrote general descriptions of nucleophilic substitution. They could score one mark for two correct descriptions but this rarely happened as their descriptions were too vague. Quite a large number of candidates could describe substitution but they found nucleophilic more difficult. There were many vague answers seen, such as electron donor (instead of electron pair donor), an electron-rich species and seeking positive charges. Candidates should revise terms such as nucleophilic and electrophilic so they have a clear understanding of what they mean.

### Item: QC041900009772

#### **Examiner Comment**

This candidate has explained the meaning of substitution in the hydrolysis of bromoethane but 'nucleophilic means nucleus loving' is not a specific definition. This response scored one mark.

## **Examiner Tip**

Learn the meaning of 'nucleophilic'.

(ii) Explain the meaning of the term <b>nucleophilic substitution</b> in this mechanism	n. (2)	
nucleophilic means nuclear lowing and substitution is the exchange	<i>ie</i>	
of Br with OH.		

# **Examiner Comment**

This answer explains the meaning of nucleophilic substitution and refers to the reaction in the question. This answer scored two marks.

# **Examiner Tip**

Use the mechanism in the first part of the question to help you. In this question, you just needed to explain the mechanism in words.

(ii) Explain the meaning of the term nucleophilic substitution in this mechanis	;m. (2)
A 'A lone pair of electron in out so	
carbon takes the lone pair and Br is ex	z'released

## WCH02\_01\_Q23b

### **Question Introduction**

The majority of candidates were able to write the correct equation. Some candidates tried to include additional species, such as oxygen or ozone, or to write additional steps. A small number of candidates omitted the dot to show the unpaired electron and a few wrote the equation in reverse.

### Item: QC041900008550

### **Examiner Comment**

This response scored zero as the candidate left out the dot to show that CF<sub>3</sub> has an unpaired electron.

## **Examiner Tip**

THE R. P. LEWIS CO., NAME AND ADDRESS OF A DAMAGE AND ADDRESS OF A DAMAGE ADDRESS OF ADDR

Remember to include a dot by a free radical to show the unpaired electron.

(b) Chlorofluorocarbons, CFCs, were used for refrigerants, solvents and aerosol propellants because they are unreactive and neither flammable nor toxic.

However, in the stratosphere, ultraviolet radiation breaks CFCs into free radicals and these react with ozone.

Write the equation for the formation of two free radicals from a molecule of chlorotrifluoromethane, CF<sub>1</sub>CL. Curly arrows are not required.

(1)

(Fill -> (F3 + ci

(Total for Question 23 = 6 marks)

#### TOTAL FOR SECTION B = 39 MARKS

## **Examiner Comment**

This response scored 0 as the candidate has included ozone as a reactant.

# **Examiner Tip**

Read the question carefully. It just asks for an equation for the formation of two free radicals from a molecule of chlorotrifluoromethane.

	$Cf_3c1 + o_3 \longrightarrow cf_{o_2} + c10^{\circ}$
	chlorotrifluoromethane, CF <sub>3</sub> CL. Curly arrows are not required. (1)
	Write the equation for the formation of two free radicals from a molecule of
	However, in the stratosphere, ultraviolet radiation breaks CFCs into free radicals and these react with ozone.
(D)	Chlorofluorocarbons, CFCs, were used for refrigerants, solvents and aerosol propellants because they are unreactive and neither flammable nor toxic.

# WCH02\_01\_Q24ai

## **Question Introduction**

Some candidates find it difficult to work out a molecular formula from a skeletal formula. They could practise this by writing the displayed formula or structural formula first then counting the number of each type of atom.

### Item: QC041900008567

### **Examiner Comment**

This candidate has the correct numbers of each type of atom but this is not a molecular formula as there is a separate H at the end. It should be  $C_{10}H_{18}O$ . This response scored 0.

# **Examiner Tip**

Revise the meaning of different types of formula, including empirical, molecular, structural, displayed and skeletal.

(1)

(a) (i) Give the **molecular** formula for linalool.

CHECH CLOHIDUH

# WCH02\_01\_Q24aii

# **Question Introduction**

Less than half of the candidates were able to write the empirical formula for limonene.

# **Question Introduction**

Many candidates did identify the two structural isomers but some included an additional, incorrect substance and lost the mark.

## Item: QC041900008552

# **Examiner Comment**

The correct answers of geraniol and linalool are given however, this response scored 0 as the candidate wrote an additional incorrect answer of citronellol and this negated the mark.

# **Examiner Tip**

Candidates should remember that if they write additional, incorrect chemistry in an answer, they will lose a mark.

(iii) Which of these four compounds are structural isomers? (1)Geraniol, uitronellos linalpol

# WCH02\_01\_Q24aiv

## **Question Introduction**

Only a minority of candidates could identify the compounds that show geometric isomerism.

# WCH02\_01\_Q24b

## **Question Introduction**

This was a straightforward question asking candidates to describe the tests used to identify the functional groups in linalool and many candidates scored full marks. Some candidates lost a mark as they did not link the tests to the functional groups they were identifying. Some candidates knew the reagents for the tests but gave incorrect observations, for example, bromine water changing from orange to green. Some candidates were unfamiliar with suitable test tube reactions for alkenes and alcohols and they would benefit by carrying out these reactions in the laboratory.

### Item: QC041900007994

### **Examiner Comment**

This candidate knows that PCl<sub>5</sub> is used to test for the -OH group. HCl gas is evolved but this is not an observation so one mark was awarded.

# **Examiner Tip**

When you are asked for an observation, always state what is seen - in this experiment it would be misty fumes.

(b) Describe simple test tube reactions to identify the two functional groups present in linalool. Give the reagents required and the observations you would make. (4) detect -that whether 10 the compound contains substan noup under evolve eup Qs. 3 ln conta elinination exerctions Alkenes undergo

# **Examiner Comment**

This candidate has describe the test for one functional group and scored two marks.

# **Examiner Tip**

Read the question carefully. This question asks for test tube reactions to identify the two functional groups present in linalool.

I	linalool.	e na chuire E na chuire Chuire	ska – Si		t t	Sector 1
G	ive the reage	ents required	and the obser	vations you w	ould make.	(4)
	Place	linali	ol solis	tion in	a te	st-lube
and	PCls	to H	le So	Intion	ist it	gines
Sf	eamy	fune	a a	retus	result	to show
tn	, ha		A OH	amula		

# **Examiner Comment**

This candidate has given two correct reagents and linked them to the functional groups. However, both observations are incorrect. This response scored two marks.

# **Examiner Tip**

Learn the observations you would expect for each test tube reaction that identifies a functional group.

(b) Describe simple test tube reactions to identify the two functional groups pre in linalool.	esent
Give the reagents required and the observations you would make.	(4)
. Take linalboi in a test tube and add bromine	WQ107 1010
H it. C=c present in Linalool Causes Colour of br	amineLualex
to Change from Orange to green	,,
. Take lingloon in a test tupe and add pels into it	Он
Present in it causes the purple colour of PCIS	t.o

# **Examiner Comment**

This candidate has described the two tests correctly but has not linked them to the functional group they are identifying. This response scored three marks.

# **Examiner Tip**

Always link a test to the functional group it is identifying.

	Give the reagents required and the obs	ervations you would make	
	one the reagents required and the obs	ervations you would make.	(4)
	lina lool is in a	tes putted in a	test
	tube addition	of Bromine Wa	ter
***	Change in color	ot Bromine was	<b>)</b>
	brown to colour less	, another sample	0+ linul
	is putel in anew	test tube then h	re add
Simo	is patel in anew MammaPCLs misty (	Sames is 6brerved	
11114		*****	

### **Examiner Comment**

This is an excellent answer that scored four marks. The candidate has given the reagents and the observations they would make and has linked the test to the functional group.

# **Examiner Tip**

When you describe a test, always give the reagents and observations.

	ve the reagents required and the observations you would make. (4)
For	double bond : Add aqueous bromine worted
40	linolool containg test-tube. Brown colour
fad	les and turn to colourless of double bond
15	present
for	OH : Add pels misty fumes of
1-1	cl released.

# WCH02\_01\_Q24ci

# **Question Introduction**

Candidates found it difficult to answer this question and to express their ideas clearly. Some candidates just identified the functional groups or bonds but did not link this to what would be seen in an infrared spectrum. A significant minority confused infrared spectroscopy with mass spectrometry as they discussed fragmentation patterns. Only a small minority mentioned the fingerprint region of the infrared spectrum.

# Item: QC041900008550

## **Examiner Comment**

This candidate realises that only limonene does not have an OH functional group but they have not linked this to the absence of a peak for OH on the infrared spectrum for limonene. This answer scored zero.

# **Examiner Tip**

When you are asked a question about infrared spectroscopy, you should refer to the spectra that will be seen.

three					
three					
	149444(1)	she have	L OH	Functions	\
group	Pnq	limonene	downt	600	***
	******	44343333344 <del>44444444444444444444444444</del>	411115555556664111555994		
	<i>u</i>	Ų	U .	U .	

## **Examiner Comment**

This candidate has mentioned fragments and these are identified in mass spectrometry.

# **Examiner Tip**

Learn the differences between infrared spectroscopy and mass spectrometry.

*(c) (i) Explain whether it is possible to distinguish between limonene, linalog geraniol and citronellol using <b>only</b> infrared spectroscopy.	(2)
to because geraniot and citronellot and finatoul both has o	H group both
hes the same type yes because we can distinguish be	ween them
y the use of Fragmentation Pattern as these compound	1 will form
y the use of fragmentation Pattern GJ these compound	
y the use of fragmentation Pattern Gs these compound different fragments.	

## **Examiner Comment**

This response scored one mark.

# **Examiner Tip**

Remember that the fingerprint region of an infrared spectrum is unique to each substance.

*(c) (i) Explain whether it is possible to distinguish between limonene, linalool, geraniol and citronellol using <b>only</b> infrared spectroscopy. It is possible. Each has figer print- region specific to themselves.	(2)

# **Examiner Comment**

This is an excellent answer that was awarded two marks.

# **Examiner Tip**

Revise the techniques used to identify organic molecules.

<b>J</b>				red spectrosc		(2)	
ortlement	(bord)	houdo	different	intrarreal	radiation	freq reversion	•
inly lime	shore a	ni nat	hane	an peak	her o-	H whe	me
Honellol	e ao. Pre	lo ant Argenp	vint regio	in can	te ured	to compar	وطة
otween a	these	notecutes	. as	the line	and would	region is	

# WCH02\_01\_Q24cii

# **Question Introduction**

There were many correct answers using acidified potassium dichromate(VI) to distinguish between the compounds. A significant minority of candidates omitted the acid from the test and lost a mark. Many candidates realised that geraniol is a primary alcohol and can be oxidised but linalool is a tertiary alcohol and cannot be easily oxidised, however, they did not always give a relevant observation to support this. Incorrect reagents that were mentioned included: Tollens', Fehling's, bromine, hydrogen bromide, sodium hydroxide and sodium carbonate.

## Item: QC041900009710

## **Examiner Comment**

This candidate has given the correct observations but has omitted the sulfuric acid from the test. This reaction will not work without acid so one mark was awarded.

# **Examiner Tip**

Potassium dichromate(VI) always needs to be acidified with dilute sulfuric acid for it to act as an oxidising agent.

1.00

of linalool and geraniol. Give the result of the test for both compounds.	(2)
linated is tertiony alcohol and geron	
Drimory alcohol. Add potassium dichror	
to both · primary alcohol will oxidise	ond
colour change from orange to green. te	ertary
will stay in orange colour.	

### **Examiner Comment**

This is a correct answer that scored two marks.

# **Examiner Tip**

Remember to include all the reagents and the results of the tests.

(ii) Describe a chemical test that could be used to distinguish between samples of linalool and geraniol. Give the result of the test for both compounds. (2) Add acidified potassium dichromote (EVI). and In geranical the orange colonaur of Katty K. Cr. O. will change to green. There is no colour change we seen in Har Vinalool.

# WCH02\_01\_Q24di

## **Question Introduction**

The majority of candidates could identify a suitable catalyst for the reaction.

# WCH02\_01\_Q24dii

### **Question Introduction**

Many candidates gave correct equations but some candidates found it difficult to draw a correct skeletal formula for the product. It was acceptable to give other types of formulae for the product but many candidates who tried this left off a carbon or hydrogen atom or put the branches in the wrong places. Some candidates seemed unfamiliar with this reaction and they removed the OH group or just reacted the hydrogen with one of the double bonds.

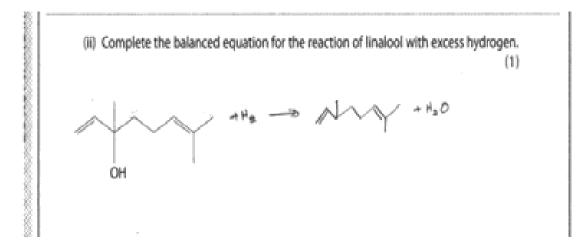
### Item: QC041900009770

### **Examiner Comment**

This candidate is unfamiliar with the reaction between alkenes and hydrogen so has shown incorrect products and scored zero.

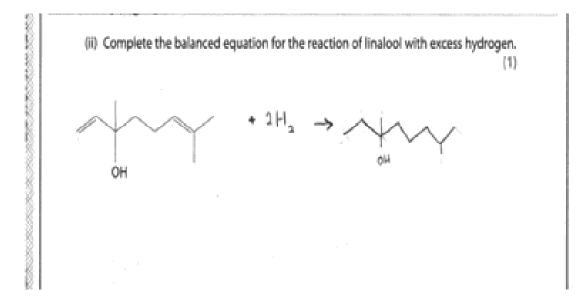
### **Examiner Tip**

Learn the reactions in the specification.



# **Examiner Comment**

A correct answer that scored one mark.



## WCH02\_01\_Q24diii

#### **Question Introduction**

Many correct answers to this calculation were seen. Candidates could score transferred errors, so even if they had the mole ratio incorrect in (i), they could still score full marks for this question. The most common error was not using the 70% of linalool in the sample of lavender oil. Some candidates were unsure about a calculation with the molar volume of a gas and they divided the number of moles by 24. A few candidates lost a mark for writing an incorrect unit for volume, for example, dm<sup>-3</sup> or dm<sup>3</sup> mol<sup>-1</sup>


#### Item: QC041900008550

#### **Examiner Comment**

This candidate has used the 70% to calculate the mass of linalool. They have shown the correct working to calculate the number of moles but the answer is incorrect. They could have scored a mark for multiplying the number of moles by 24 but they have given their answer to one significant figure, which is not accurate enough. This answer scored one mark.

### **Examiner Tip**

Give your answer to the same number of significant figures as the data given in the question.



## **Examiner Comment**

This response scored two marks. The first two steps are correct but the final answer is ten times larger than it should be.

# **Examiner Tip**

Check all of your answers to make sure that you have not made a slip with your calculator.

(iii) A sample of lavender oil contained 70.0% by mass of linalool and no other unsaturated compounds. Calculate the minimum volume of hydrogen gas, measured at room temperature and pressure, needed to completely reduce 2.55 g of this lavender oil. (The molar volume of hydrogen at room temperature and pressure is 24.0 dm3 mol-1. The molar mass of linalool is 154 g mol-1) (3) mass of linabol to lavender = 70 x 2.55 , 1.785 9 no.of mole of imalool = mass molar made - 1.785 154 - 0.0116 mol no. of mole - V V= no of mole + 24 dm 3 = 0 · 0116 × 24 0 m2 - 2.784 dm3

## WCH02\_01\_Q24e

### **Question Introduction**

Many candidates struggled to draw a clear mechanism for the electrophilic addition reaction. Common errors included: omitting the dipole on the hydrogen bromide, drawing a curly arrow from the delta positive hydrogen to the double bond, writing a partial charge on the carbon in the carbocation and not giving an intermediate carbocation. There were many imprecise curly arrows that seemed to start and finish in spaces. Candidates would benefit from practise at drawing the mechanisms from the specification.

#### Item: QC041900008568


#### **Examiner Comment**

This candidate has attempted to draw a free radical mechanism, which is incorrect. This response scored zero.

#### **Examiner Tip**

Learn the types of mechanisms for each functional group.

This reaction of an alkene is an electrophilic addition reaction.

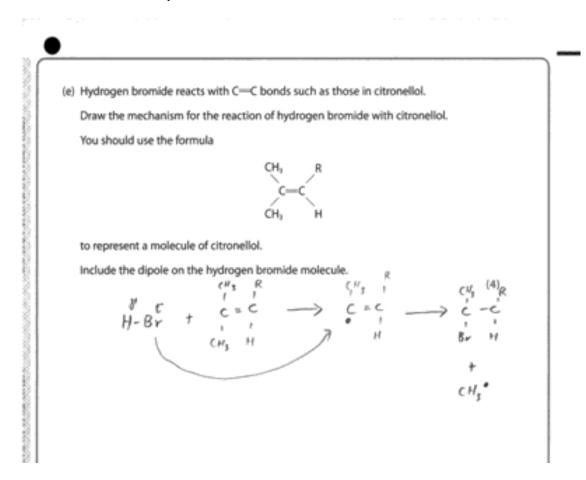


## **Examiner Comment**

This response scored one mark for the dipole on HBr. The curly arrow is incorrect, as is the

# intermediate. Examiner Tip

Revise the mechanisms in the specification.



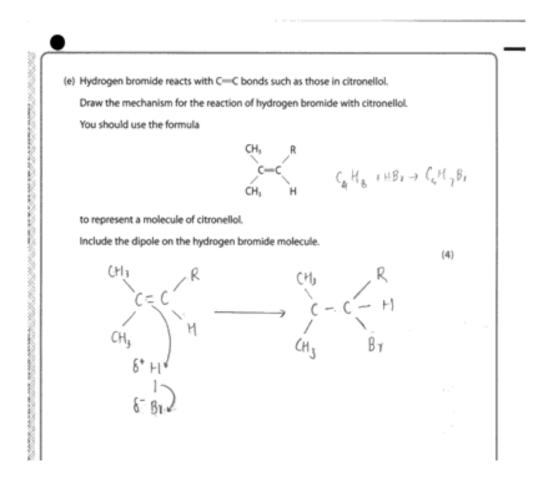
#### **Examiner Comment**

This response scored one marks for the dipole on HBr and the two curly arrows. There is no intermediate shown and the addition of bromide is also omitted.

### **Examiner Tip**

Learn the full mechanisms, making sure that you understand what is happening at each stage.

Try to explain the mechanisms in words to help you to understand them.

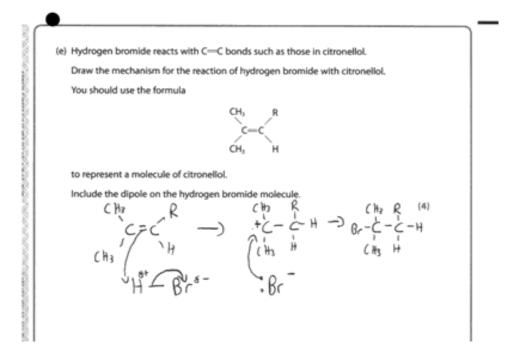


## **Examiner Comment**

This is a correct mechanism that scored four marks.

# **Examiner Tip**

Practise drawing mechanisms until you can do them perfectly, as in this example.



# **Paper Summary**

On the evidence of their performance on this paper, candidates are offered the following advice:

- Always read the question carefully and check that you understand what is required.
- Then, after you have written your answer, re-read the question and your answer to ensure you have fully answered the question.
- Make sure that you understand the precise meaning of chemical terms and can use them appropriately.
- In calculations, don't round the intermediate values; keep the number in your calculator then give the final answer to an appropriate number of significant figures.
- Organic reaction mechanisms need to be accurately drawn: ensure that 'curly arrows' are precisely located and that any intermediates are correct.
- Learn how to add half-equations to produce an overall equation.
- Practise basic experimental techniques, such as making up a standard solution.

Pearson Education Limited. Registered company number 872828 with its registered office at 80 Strand, London WC2R ORL