

	UNIVERSITY OF CAMBRIDGE INTERNATIONAL EXAMINATIONS General Certificate of Education Advanced Subsidiary Level and Advanced Level
CANDIDATE NAME	
CENTRE NUMBER	CANDIDATE NUMBER
CHEMISTRY	9701/43
Paper 4 Struct	ured Questions October/November 2012
	2 hours

Candidates answer on the Question Paper.

Additional Materials: Data Booklet

### **READ THESE INSTRUCTIONS FIRST**

Write your Centre number, candidate number and name on all the work you hand in. Write in dark blue or black pen. You may use a soft pencil for any diagrams, graphs or rough working. Do not use staples, paper clips, highlighters, glue or correction fluid. DO NOT WRITE IN ANY BARCODES.

#### Section A

Answer all questions.

# Section B

Answer all questions.

You may lose marks if you do not show your working or if you do not use appropriate units. A Data Booklet is provided.

At the end of the examination, fasten all your work securely together. The number of marks is given in brackets [ ] at the end of each question or part question.

For Exam	iner's Use
1	
2	
3	
4	
5	
6	
7	
8	
Total	

This document consists of 17 printed pages and 3 blank pages.



#### Section A

Answer **all** the questions in the spaces provided.

(a) Write down what you would see, and write equations for the reactions that occur, when 1 magnesium chloride, aluminium chloride and silicon tetrachloride are separately mixed with water.

nagnesium chloride
luminium chloride
ilicon tetrachloride
[5]

- (b) Sodium chloride is traditionally added to a particular meat product. In response to the evidence that sodium chloride can lead to high blood pressure, the manufacturers have replaced the sodium chloride with a mixture of sodium and potassium chlorides. 100 g of the meat product usually contains about 2g of the chloride mixture. A particular meat product contains 1.10g of sodium chloride and 0.90g potassium chloride in 100 g.
  - (i) Calculate the number of moles of chloride ions in 100 g of this meat product.

The amount of chloride in the meat product can be found by titration with silver nitrate solution.

(ii) Write the ionic equation, including state symbols, for the reaction between aqueous sodium chloride and aqueous silver nitrate.

.....

The chlorides from 100 g meat product are extracted into water and the solution made up Examiner's to 1000 cm<sup>3</sup> in a volumetric flask. A 10.0 cm<sup>3</sup> portion of this solution is then titrated with 0.0200 mol dm<sup>-3</sup> silver nitrate solution to precipitate the chloride.

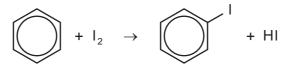
(iii) Calculate the volume of 0.0200 mol dm<sup>-3</sup> silver nitrate solution that would be required if this titration were carried out on 100 g of the particular meat product described above.

[5]

For

Use

- (c) The iodination of benzene requires the presence of nitric acid.
  - (i) Using bond enthalpies from the Data Booklet, calculate the enthalpy change for the following reaction.



(ii) Nitric acid reacts with hydrogen iodide according to the following unbalanced equation.

 $\dots\dots HI + \dots\dots HNO_3 \rightarrow \dots\dots I_2 + \dots \dots N_2O_3 + \dots\dots H_2O_3$ 

Balance this equation, and describe how the oxidation numbers of nitrogen and iodine have changed during the reaction.

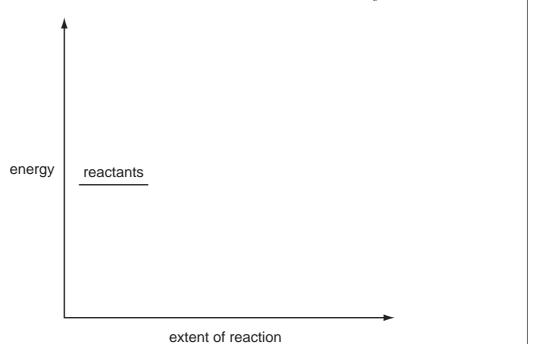
nitrogen ..... iodine .....

[4]

[Total: 14]

2	Nitr	oger	n oxides in the atmosphere are homogeneous catalysts in the formation of acid rain.	For Examiner's Use				
	(a)	) What is meant by the following terms?						
		cata	alyst					
		hon	nogeneous					
			[2]					
	(b)	(i)	State a major source of nitrogen oxides in the atmosphere, explaining how they are formed.					
		(ii)	Use equations to describe the chemical role played by nitrogen oxides in the formation of acid rain.					
			[5]					

(c) Use the following axes to draw a fully labelled reaction pathway diagram showing the Examiner's effect of a catalyst on an exothermic reaction. Label the  $\Delta H$  and  $E_a$  values.



[3]

For

Use

[Total: 10]

6

(a)	Cor	nplete the following electronic configuration of the Cu <sup>2+</sup> ion.		For Examiner's Use				
	$1s^2 2s^2 2p^6$ [1]							
(b)	In a free, gas-phase transition metal ion, the d-orbitals all have the same energy, but when the ion is in a complex the orbitals are split into two energy levels.							
	(i) Explain why this happens.							
	(ii)	How does this splitting help to explain why transition metal complexes are ofte coloured?	en					
	(iii)	Why does the colour of a transition metal complex depend on the nature of the ligands surrounding the transition metal ion?	he					
			 [5]					

(c) Draw a fully-labelled diagram of the apparatus you could use to measure the *E*<sup>e</sup> of a cell composed of the Fe<sup>3+</sup>/Fe<sup>2+</sup> electrode and the Cu<sup>2+</sup>/Cu electrode.

3

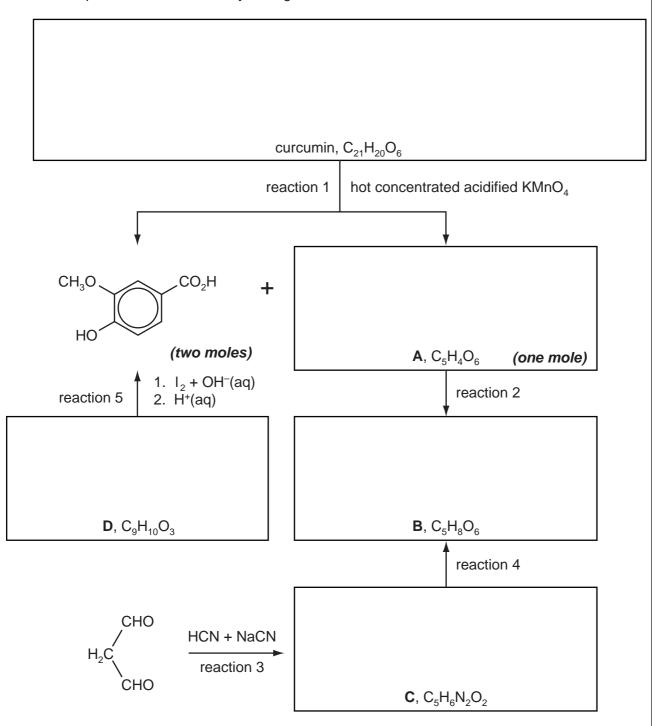
	$e E^{\circ}$ for Cu <sup>2+</sup> /Cu is +0.34 V. When NH <sub>3</sub> (aq) is added to the electrode solution, the <sub>ctrode</sub> changes.	For Examiner's Use					
(i)	Describe the type of reaction taking place between $Cu^{2+}(aq)$ and $NH_{3}(aq)$ .						
(ii)	Write an equation for the reaction.						
(iii)	Describe the change in the colour of the solution.						
(iv)	Predict and explain how the $E_{\text{electrode}}$ might change on the addition of NH <sub>3</sub> (aq).						
	[4]						
• •	ling's reagent is an alkaline solution of Cu <sup>2+</sup> ions complexed with tartrate ions. It is ad in organic chemistry to test for a particular functional group.						
(i)	Name the functional group involved.						
(ii)	Describe the appearance of a positive result in this test.						
(iii)	Write an equation for the reaction between Cu <sup>2+</sup> and OH <sup>-</sup> ions and a two-carbon compound containing the functional group you named in <b>(i)</b> .						
	[3]						
son Cal sod	olution containing a mixture of tartaric acid and its sodium salt is used as a buffer in ne pre-prepared food dishes. culate the pH of a solution containing $0.50 \text{ mol dm}^{-3}$ of tartaric acid and $0.80 \text{ mol dm}^{-3}$ lium tartrate. (tartaric acid) = $9.3 \times 10^{-4} \text{ mol dm}^{-3}$ ]						
	pH =[2]						
	[Total: 20]						

7

The compound responsible for the yellow colour of the spice turmeric is curcumin. Its 4 Examiner's molecular structure can be deduced from the following series of reactions. The CH<sub>3</sub>O- group that is present in curcumin may be regarded as unreactive.

For

Use



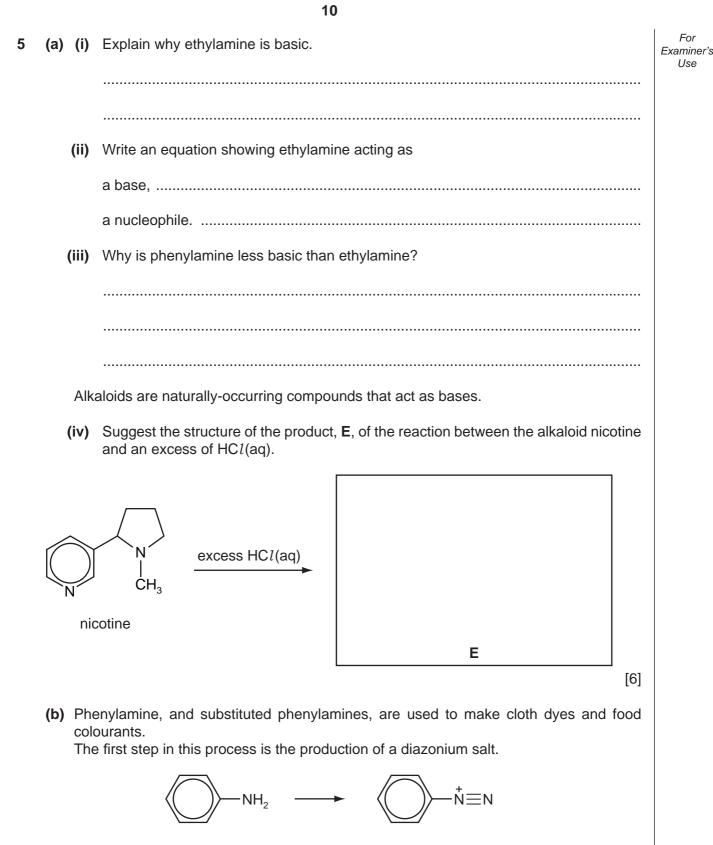
Curcumin and compounds A and D all react with 2,4-dinitrophenylhydrazine reagent.

Compounds A and B effervesce with  $Na_2CO_3(aq)$ , but curcumin, and compounds C and D, do not.

Curcumin reacts with Br<sub>2</sub>(aq) and with cold dilute acidified KMnO<sub>4</sub>

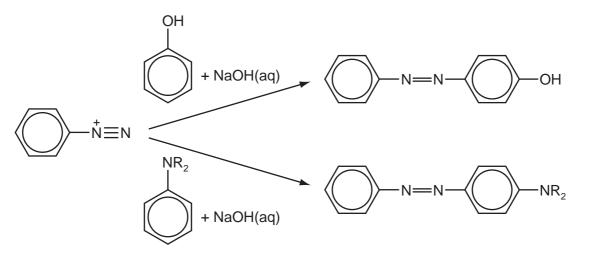
(a) (i)	Name the functional group common to curcumin and compounds <b>A</b> and <b>D</b> .
(ii)	Name the functional group common to compounds <b>A</b> and <b>B</b> .
	[2]
(b) (i)	Suggest the structures of compounds <b>B</b> , <b>C</b> and <b>D</b> , and draw their structural formulae in the relevant boxes opposite.
(ii)	Suggest suitable reagents and conditions for reaction 4.
	[4]
(c) (i)	Name the <i>type of reaction</i> for reaction 2.
(ii)	Suggest a reagent for reaction 2.
(iii)	Suggest the structure of compound <b>A</b> , and draw its structural formula in the relevant box opposite.
(d) (i)	Name the functional group in curcumin that reacts with cold dilute acidified $KMnO_4$ .
(ii)	<b>Name two</b> functional groups in curcumin that react with $Br_2(aq)$ .
	[2]
	ggest a structure for curcumin and draw its structural formula in the relevant box [2]
	[Total: 13]

For Examiner's Use

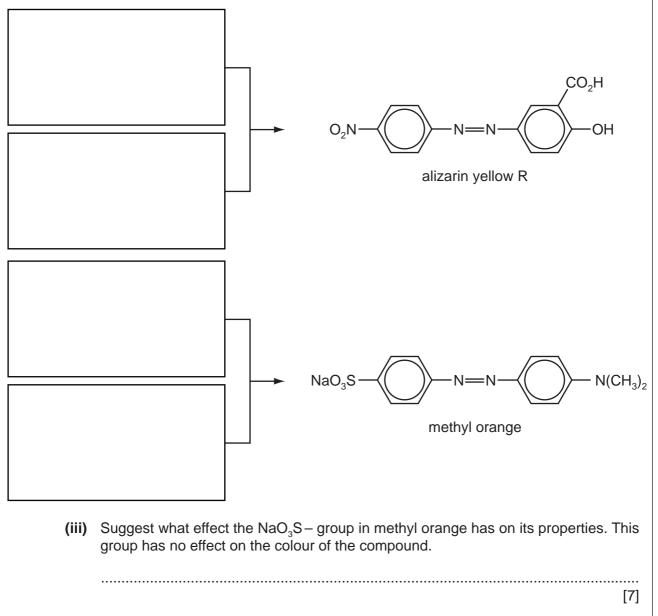


(i) State the reagents and conditions necessary for this reaction.

The diazonium salt is then reacted with a phenol or an aryl amine in alkaline solution.



(ii) Suggest the starting materials needed to synthesise the following dyes. Draw their structures in the boxes provided.



[Total: 13]

For

Examiner's Use

#### **Section B**

For Examiner's Use

Answer all the questions in the spaces provided.

- 6 The proteins in the human body are complex polymers made up of around 20 different amino acids. Alanine is a typical amino acid.
  - alanine (a) Glycine, H<sub>2</sub>NCH<sub>2</sub>CO<sub>2</sub>H, is the simplest amino acid and differs from each of the other 2-amino acids in a significant way. What is this difference? (b) Protein molecules coil and fold, producing molecules with complex three-dimensional shapes. This is referred to as the secondary and tertiary structures of a protein. (i) State **one** form of **secondary** structure and give the type of bonding responsible. structure ..... bonding ..... (ii) Give two examples of bonding causing the tertiary structure, and give the amino acid responsible in each case. bonding .....amino acid ..... bonding ..... amino acid ..... [6] (c) Suggest why globular proteins, such as enzymes, contain relatively small amounts of glycine and alanine when compared to the amounts of some other amino acids. You may wish to refer to their structures given above.

- For Examiner's Use
- (d) DNA consists of a double helix with each strand having a sugar-phosphate 'backbone' with one of four bases adenine (A), cytosine (C), guanine (G) and thymine (T) attached to the sugar.
  - (i) The two strands of the double helix are held together by hydrogen bonds between pairs of bases. What are the pairs of bases?

In protein synthesis, sections of the DNA are copied by mRNA and this, in turn, is read by the ribosome in order to assemble the amino acids for the new protein chain. Each group of three bases codes for one amino acid, with some amino acids having several codes. The codes are summarised below.

UUU	phe	UCU	ser	UAU	tyr	UGU	cys
UUC	phe	UCC	ser	UAC	tyr	UGC	cys
UUA	leu	UCA	ser	UAA	stop	UGA	stop
UUG	leu	UCG	ser	UAG	stop	UGG	trp
CUU	leu	CCU	pro	CAU	his	CGU	arg
CUC	leu	CCC	pro	CAC	his	CGC	arg
CUA	leu	CCA	pro	CAA	gln	CGA	arg
CUG	leu	CCG	pro	CAG	gln	CGG	arg
AUU	ile	ACU	thr	AAU	asn	AGU	ser
AUC	ile	ACC	thr	AAC	asn	AGC	ser
AUA	met/	ACA	thr	AAA	lys	AGA	arg
AUG	start	ACG	thr	AAG	lys	AGG	arg
GUU	val	GCU	ala	GAU	asp	GGU	gly
GUC	val	GCC	ala	GAC	asp	GGC	gly
GUA	val	GCA	ala	GAA	glu	GGA	gly
GUG	val	GCG	ala	GAG	glu	GGG	gly

(ii) The coding for all protein chains starts with the AUG, and ends with one of three 'stop' codes shown in the table. What amino acid sequence would the following series of bases produce?

#### -AUGGGUAGCCUCGCAUCGUAA-

.....

(iii) What would be the effect on the amino acid sequence, of a mutation that changed the base at position 10 in the series of bases above from C to G?

.....

[5]

[Total: 13]

For Examiner's Use

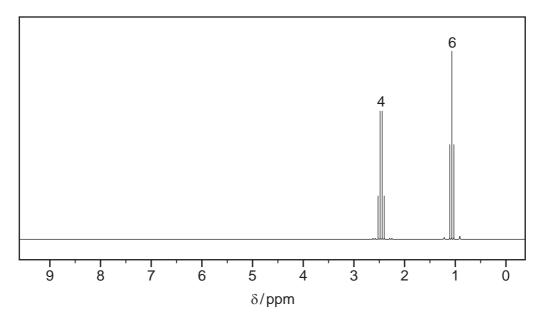
[5]

- 7 Although the chemical reactions of compounds remain important pointers to their functional groups, instrumental techniques such as mass spectrometry and NMR spectroscopy are increasingly used to determine molecular structures.
  - (a) Compound J was analysed using these two techniques with the following results.

The mass spectrum showed that

- the M peak was at *m*/e 86,
- the ratio of heights of the M and M+1 peaks was 23.5:1.3.

The NMR spectrum is shown below.



- (i) Use the data to determine the number of carbon and hydrogen atoms present in J, showing your working.
- (ii) Use the information given above and your answer to (i) to identify the other element present in J.

.....

(iii) Determine the structure of J, explaining how you reach your conclusion.

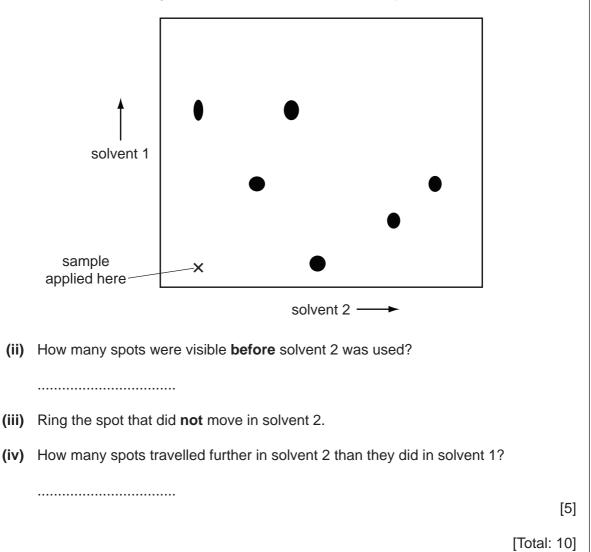
structure of J

explanation .....

- (b) Chromatography is another important analytical technique used in chemistry.
  - (i) Paper, thin-layer and gas-liquid chromatography rely on different physical methods to separate the components in a mixture. Complete the table indicating the appropriate method on which the technique is based.

technique	physical method
paper chromatography	
thin-layer chromatography	
gas-liquid chromatography	

In paper chromatography, better separation may be achieved by running the chromatogram in one solvent, then turning the paper at right angles and running it in a second solvent. The chromatogram below was produced in this way.

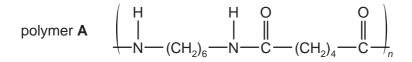


8 The physical properties of polymers depend on the average relative molecular mass of the polymer chains and on the functional groups present in the monomers.

The presence of side-chains in addition polymers can increase the spacing between polymer chains in the bulk substance and hence reduce the overall density.

In condensation polymers it is the *nature* of the side-chain that is often more important since this can lead to cross-linking of the polymer chains forming a three-dimensional structure.

(a) For each of the following polymers, give the structure of the monomer(s) and state the *type of reaction* used to produce the polymer.



monomer(s)

type of reaction .....

polymer **B** 

H C H H H H H

monomer(s)

type of reaction .....

polymer **C**  $\begin{pmatrix} H & O \\ I & \| \\ -N & (CH_2)_5 & C \end{pmatrix}_n$ 

monomer(s)

type of reaction .....

For

Examiner's

Use

(b)	Loc	k at the structures of the three polymers and answer the following questions.	For Examiner's Use
	(i)	Suggest why the density of <b>B</b> is lower than that of <b>A</b> .	000
	(ii)	Which polymer will have the weakest forces between chains, and what is the nature of these forces?	
		[2]	

[Total: 7]

## **BLANK PAGE**

## **BLANK PAGE**

Permission to reproduce items where third-party owned material protected by copyright is included has been sought and cleared where possible. Every reasonable effort has been made by the publisher (UCLES) to trace copyright holders, but if any items requiring clearance have unwittingly been included the publisher will be pleased to make amends at the earliest possible opportunity.

University of Cambridge International Examinations is part of the Cambridge Assessment Group. Cambridge Assessment is the brand name of University of Cambridge Local Examinations Syndicate (UCLES), which is itself a department of the University of Cambridge.

#### **BLANK PAGE**