

	OXFORD CAMBRIDGE AND RSA EXAMINATIONS Advanced GCE		
BIOLOGY	,		2804
Central Co	ncepts		
Monday	16 JUNE 2003	Morning	1 hour 30 minutes
Candidates an Additional mate Electronic o Ruler (cm/r	calculator		

Candidate Name	Centre Number	Candidate Number

TIME 1 hour 30 minutes

INSTRUCTIONS TO CANDIDATES

- Write your name in the space above.
- Write your Centre number and Candidate number in the boxes above.
- Answer all the questions.
- Write your answers, in black or blue ink, in the spaces on the question paper.
- Read each question carefully before starting your answer.

INFORMATION FOR CANDIDATES

- The number of marks is given in brackets [] at the end of each question or part question.
- You will be awarded marks for the quality of written communication where this is indicated in the question.
- You may use an electronic calculator.
- You are advised to show all the steps in any calculations.

FOR EXAMINER'S USE		
Qu.	Max.	Mark
1	9	
2	14	
3	18	
4	13	
5	20	
6	8	
7	8	
TOTAL	90	

This question paper consists of 16 printed pages.

	Downloaded from http://www.thepaperbank.co.uk	
	Answer all the questions.	Exai L
Fig.	1.1 is a diagram of a spinal reflex arc.	
[ri	rom ecceptor to effector	
	Fig. 1.1	
(a)	Identify the structures labelled P to S .	
	Ρ	
	Q	
	R	
	S[4]	
(b)		
(b)	S	
	S	
	S	
	S	
	S	
	S	
	S	

2 Two pure breeding strains of snapdragon, a garden plant, were obtained. One strain had red flowers and the other had white flowers. The two strains were crossed yielding F_1 plants all with pink flowers. The F_1 plants were then interbred to produce F_2 plants with the following petal colours:

red	62
pink	131
white	e 67

The following hypothesis was proposed:

Flower colour is controlled by a single gene with two codominant alleles.

(a) Complete the genetic diagram to explain this cross. Use the following symbols to represent the alleles:

$C^{r} = red, C^{w} = white.$

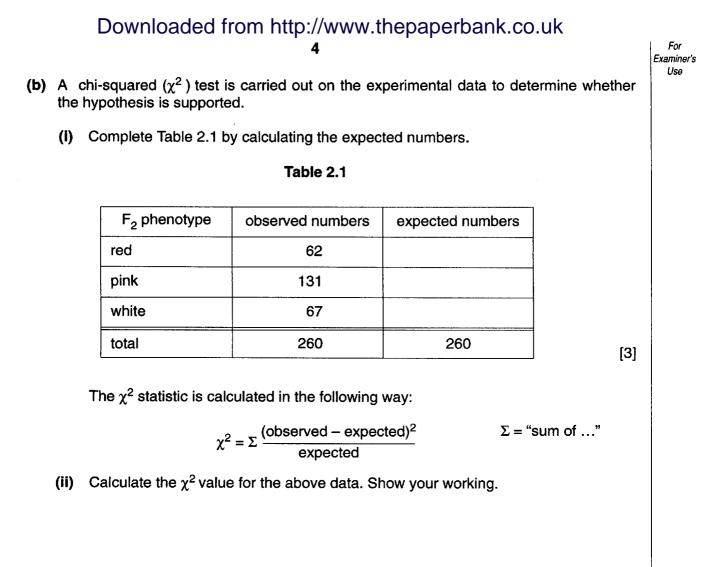
Parental phenotypes:	Red flowers	x	White flowers
Parental genotypes:			·····
Gametes:			

F ₁ genotypes:
F ₁ phenotypes:
Gametes:

F ₂ genotypes:
F ₂ phenotypes:
Expected F ₂ phenotypic ratio:[6]

For

Examiner's Use



		χ^2 value =
	(iii)	The critical value of χ^2 for this type of investigation with two degrees of freedom is 5.991.
		Explain whether your answer to (b) (ii) supports the hypothesis.
		[1]
(c)		enotype is influenced by genetic and environmental factors. Describe one example how the environment influences phenotype.
	•••••	
		[2]
		[Total: 14]

3 (a) Aerobic respiration of glucose requires enzymes. The process is divided into four stages: glycolysis, the link reaction, Krebs cycle and oxidative phosphorylation.

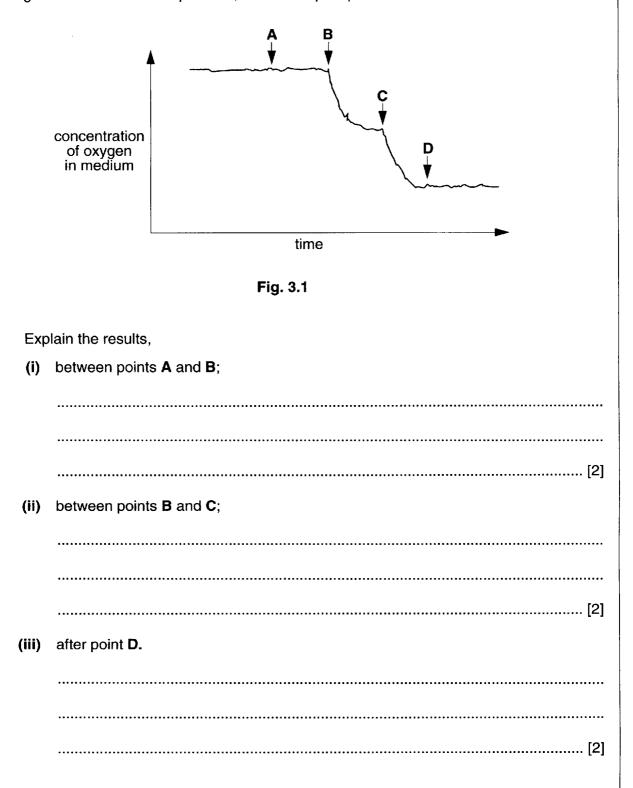
Complete the table to indicate the **precise location** of the four stages.

respiratory stage	location in cell	
glycolysis		
link reaction		
Krebs cycle		
oxidative phosphorylation		[4

Question 3 continues on page 6

(b) Liver cells are frequently used as a source of mitochondria. These cells are homogenised in a sucrose solution and the mitochondria isolated. The suspended mitochondria are then placed in an oxygen electrode where the oxygen uptake of these organelles can be measured over a given time period.

Fig. 3.1 shows a print-out from this apparatus. At point **A** the respiratory substrate glucose was added. At points **B**, **C** and **D** equal quantities of ADP were added.



For
Examiner's
Use

(c) In this question, one mark is available for the quality of written communication.

7

Describe the main features of the Krebs cycle. No credit will be given for a flow diagram of the cycle.

[7] Quality of Written Communication [1] [Total: 18]

8

4 In biological classification, there are seven principal taxonomic groups. For garlic, a flowering plant, they are listed below, but not in the correct sequence.

number	taxonomic group	classification of garlic
1	order	Liliales
2	kingdom	Plantae
3	genus	Allium
4	phylum	Spermatophyta
5	family	Liliaceae
6	species	sativum
7	class	Monocotyledoneae

(a) Using the numbers 1 - 7, place the taxonomic groups in the correct sequence starting with the highest group. The first one has been done for you.

2		· · · · · · · · · · · · · · · · · · ·		1		
			L		l	

[1]

Garlic is a member of the kingdom Plantae, which are all eukaryotic organisms.

- (b) List the other three kingdoms that contain eukaryotic organisms.

For Examiner's Use

9

(d) Cytochrome c is a protein that is found in all living organisms. Analysis of the amino acid sequences of proteins, such as cytochrome c, provides data that taxonomists use to produce more accurate classifications.

Explain how analysing the amino acid sequences of proteins provides useful data for taxonomists.

[4]

(e) Since the late 19th century, taxonomists have been able to describe phylogenies.

Explain the term phylogeny.

[Total: 13]

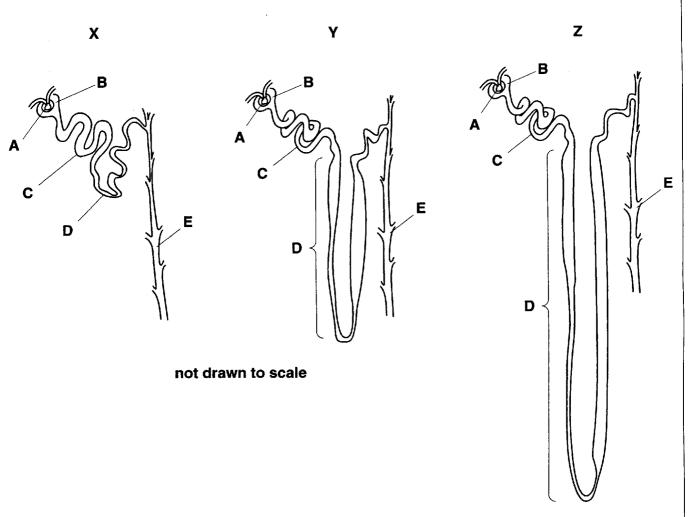
For Examiner's Use

For

Examiner's Use

10

5 Fig. 5.1 shows diagrams of nephrons from the kidneys of three different mammals, X, Y and Z.



	X	Y	Z
name of mammal	beaver	house mouse	desert living gerbil
water potential of urine	high	low	very low

Fig. 5.1

(a) Name parts A to E.

Α	
в	
с	
D	
E	[5]

•

- For Examiner's Use
- (b) Explain the relationship between the length of part **D** and the water potential of the urine in the three mammals.




Fig. 5.2 is a drawing of a cell from part C of the diagram of the nephrons shown in Fig. 5.1.

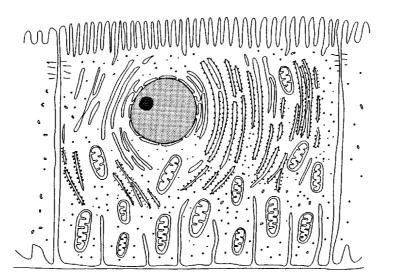


Fig. 5.2

(c) State three structural features **visible** in this cell which help in selective reabsorption from the glomerular filtrate.

I	
2	
3	[3]

(d) In this question, one mark is available for the quality of written communication.

Explain how the composition of the fluid flowing through part **C** of the nephrons shown in Fig. 5.1 is altered by cells of the type shown in Fig. 5.2.

For Examiner's Use

[7]
Quality of Written Communication [1]
[Total: 20]

.

13

6 In the majority of photosynthetic organisms, fixation of carbon dioxide occurs using the Calvin cycle. Fig. 6.1 is an outline of this cycle.

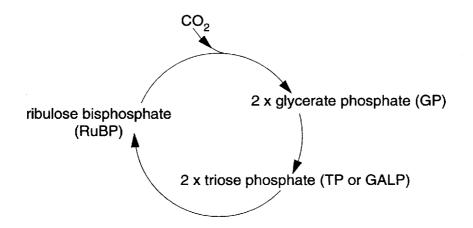


Fig. 6.1

(a) (i) Name the five carbon sugar in the cycle.[1] (ii) Name the enzyme that fixes the carbon dioxide. Mark an A on Fig 6.1 to show where reduced NADP from the light dependent (iii) reaction is used. [1] (iv) State where in the chloroplast the Calvin cycle occurs.[1] Name another compound produced in the light dependent stage that is used in this (v) cycle.

14

(b) Fig. 6.2 shows the changes in the relative amounts of RuBP and GP produced in the Calvin cycle before and after a light source is switched off. All other conditions are constant.

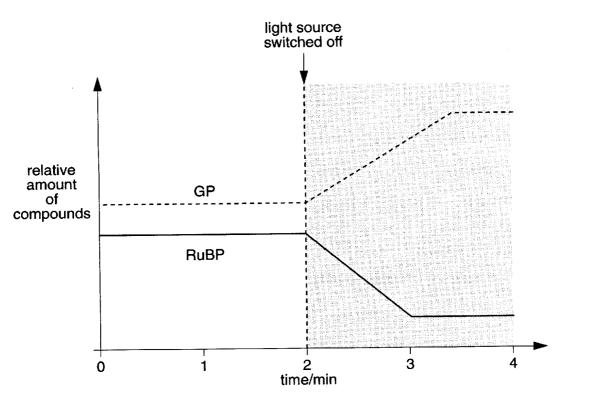



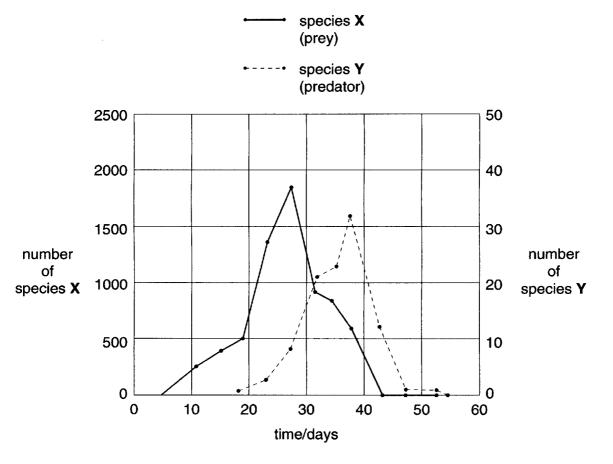
Fig. 6.2

Explain the changes in the relative amounts of GP and RuBP after the light source is switched off.



7 Two species of mite were kept in a laboratory. One species, X, feeds on oranges, and the other, Y, is a predator on X.

Fig. 7.1 shows the changes in the populations of these two mites when species Y was introduced to a population of X feeding on a single orange. The introduction occurred on day 18.





(a) Complete the following table using data from Fig. 7.1.

	species		
	X	Y	
maximum population size			
time when maximum population was recorded / days			

[2]

.

- For Examiner's Use
- (b) Explain the changes in the population of species Y during the course of the experiment.

Credit will be given for reference to the data.

 •••••
 •••••
 •••••
 •••••
 •••••
 [6]

[Total: 8]

OCR has made every effort to trace the copyright holders of items used in this question paper, but if we have inadvertently overlooked any, we apologise.

.