



# Examiners' Report January 2011

### GCSE Biology 6BI05 01





Edexcel is one of the leading examining and awarding bodies in the UK and throughout the world. We provide a wide range of qualifications including academic, vocational, occupational and specific programmes for employers.

Through a network of UK and overseas offices, Edexcel's centres receive the support they need to help them deliver their education and training programmes to learners.

For further information, please call our GCE line on 0844 576 0025, our GCSE team on 0844 576 0027, or visit our website at <a href="https://www.edexcel.com">www.edexcel.com</a>

If you have any subject specific questions about the content of this Examiners' Report that require the help of a subject specialist, you may find our **Ask The Expert** email service helpful.

Ask The Expert can be accessed online at the following link: <a href="http://www.edexcel.com/Aboutus/contact-us/">http://www.edexcel.com/Aboutus/contact-us/</a>

Alternatively, you can contact our Science Subject Advisor directly by sending an email to Stephen Nugus on <a href="mailto:ScienceSubjectAdvisor@EdexcelExperts.co.uk">ScienceSubjectAdvisor@EdexcelExperts.co.uk</a>
You can also telephone 0844 576 0037 to speak to a member of our subject advisor team.

### **Results**Plus

ResultsPlus is Edexcel's free online tool that offers teachers unrivalled insight into exam performance.

You can use this valuable service to see how your students performed according to a range of criteria - at cohort, class or individual student level.

- Question-by-question exam analysis
- Skills maps linking exam performance back to areas of the specification
- Downloadable exam papers, mark schemes and examiner reports
- Comparisons to national performance

For more information on ResultsPlus, or to log in, visit <a href="www.edexcel.com/resultsplus">www.edexcel.com/resultsplus</a> To set up your ResultsPlus account, call 0844 576 0024

January 2011

Publications Code UA026141

All the material in this publication is copyright © Edexcel Ltd 2011

#### Introduction

Performance on this paper appears to have been similar to the previous session and the most challenging aspect was once again the question based on the Scientific Article. As mentioned below, preparation for this part of the paper should be thorough and detailed as there is evidence that many candidates were unfamiliar with terms and ideas. The extra time available at this, and future, sessions has resulted in fewer rushed responses towards the end of the paper although it is not obvious that there has been a higher level of achievement as a result. Questions addressing the How Science Works criteria are not well done on the whole, although there were some encouraging responses from good candidates.

#### Question 1(b)

As usual, the first question on the paper was intended to deal with fairly straightforward concepts and allow candidates to feel confident that they had gained some early credit. The majority of responses correctly identified parts of a joint and there was familiarity with joint repair. Clarity of expression and careful attention to command words were the main issues where credit was lost and many weaker answers did not seem to have used the number of marks available as a guide to the amount of detail required.

The majority of responses correctly identified the importance of ligaments holding bones together, and often went further in describing movement to gain the second mark. Some candidates appeared to read the command word as 'give' rather than 'describe' and so did not expand on a very simple answer.





This is an example of a clear, succinct answer. Notice that the space need not be filled and that a well chosen sentence can score more than one mark.

Ligament attaches helds the Lone together. A non-clastic tissue that keeps
the somes together, making it strong & rigid



In this case, the candidate has resorted to repetition in order to try to find the second mark. A further attempt is made by giving a property of the ligament which clearly answers a different question.



Saying something twice wastes time and will never be worth extra marks.

#### Question 1(c)

For full marks in this question candidates needed to comment in some way on the different properties of tendons and ligaments. Most were able to gain an easy mark for a reference to the repair of tissue, but surprisingly few went on to discuss the problem of tendons being inelastic. The number of references to problems with repairing the tendon was disappointing, highlighting the need to read the stem of the question carefully as it was clearly stated that removing tissue caused no damage.

Suggest why the use of material from structure P will mean that recovery will be quite slow and require careful physiotherapy.

(2)

The material from the tendon can be used to form bother ligaments, it will take long to recover and use physiotherapy because the mount from tendous.

Not flexible, so it will slowly have to get shretched.



This clearly relates the properties of the tendon to the time needed for recovery.

P is less elastic Han a meaning that if P is used to replace a then there it will be border to move the joint physiatherapy is required to help P to stretch over time so that full recovery many happen without further damage. The patient will also have to get used to having less of structure P on the joint



The candidate has again made the correct use of properties and repair, but in this case has written further irrelevant material. This only penalised by wasted time but shows a lack of confidence in the answer.

#### Question 1(d)

Keyhole surgery is clearly well known as an alternative form of surgical treatment but the benefits of its use are less well understood. Most commonly marks were awarded for mention of reduced damage and fast recovery time but it was rare for a candidate to go on to describe the consequences of this in terms of cost or number of patients treated. Credit was not given for the very common references to blood loss or infection risk.

(d) The operation to repair the damage can be done using keyhole surgery.

Suggest the benefits of this technique.

(3)

The recovery time post-op is significantly reduced composed to conventional surgery. Also, only a couple of small incision used to be node to must be laprocaped so scaring is minimalised. The post-into overall time in hospital is reduced so it is cheaper for As



In this very clear answer the candidate had stated that there will be a shorter recovery time and then goes on to suggest some consequences of this.

Keyhde surgery has many benejet, as the insision under the skin is very small composed to open surgery there will be quicker as the less scoring on the skin. Recovery time will be quicker as the surgery to less strenuous on the body. Keyhde surgery will head quicker meaning the person can get back to exercise or activities quicker Keyhale surgery uses specific moterials needed to repair the domage.



The candidate has managed to score two marks for the faster recovery time and less damage, but there is no attempt to describe how this might be of benefit. Getting back to normal activities simply rephrases the faster recovery time point.

#### Question 2(a)(i)

Although the context of this question is photoperiodism, it is also testing the How Science Works principles. The understanding of control of flowering was quite inconsistent, particularly in candidates achieving lower marks, and the ability to interpret experimental evidence was disappointing.

The number of candidates that were unable to interpret the diagram was very surprising, with the most common error being to simply read the values from the chart without understanding their meaning and giving 20 hours as the critical period. Less common, but still seen, were answers suggesting that the period is between 7 and 8 hours, when 7 hours is clearly excluded by the results. Answers must be precise and take into account all of the information given.

(a) (i) Using the information in the diagram, give the critical period for flowering of cocklebur plants.

(1)

12 to 20 hours.





#### Question 2(a)(ii)

A significant proportion of candidates did not have a sufficient understanding of the mechanism by which phytochrome controls flowering to score full marks in this question. A simple statement that the length of darkness was insufficient was made by many although even this was often too poorly expressed to be worth credit. Only better candidates were able to go further and explain the lack of flowering in terms of phytochrome. A surprising number of candidates were unable to correctly identify the active form of phytochrome inhibiting flowering, confusing log day and short day plants.

(ii) Using the information in the diagram and your own knowledge of photoreceptors, explain why plant B has not flowered.	
too much	(2)
- not specific Pr has been produced through phylochic daylight (Pr absorbed and converted to Pr) - In dark to activating Pr is converted back to Pr	omes in
- In dark the activating Pfr is converted back to Pr	······
- After 8 hours in charkness, en ffr has been reduced	
below a threshold back into fr through enzymes an	
down to enable the plant to player.	
- before 8 hours of darkness, if would be too high so no y	lovering bowd
- plant A Howered after 8 hours of darkness but B andn't after	only 7 hours,



This response is worth more than the marks available. Note that the bullet point are acceptable and make it easier to avoid repetition and wandering answers.

In the dark, active PFR (for red) from of physichane

photoreceptor gradually him back to PR (red) from

In plant B, PFR has to not had enough him to change

back to PR, so how levels of PR mean plant B has

not flowered

## Results lus Examiner Comments

This candidate know that the two forms of phytochrome are important but is unable to explain clearly the role of each form so does not score that point.

#### Question 2(b)

Almost all candidates were able to identify the control, and pleasingly went on to explain its purpose in the experiment. Where marks were lost it was generally as a result of poor expression.

Explain the purpose of plant E in this investigation.

Plank E is the combod, So that results

and be compared to a plant left ander

the Erme conclutions it allows for

compared and helps with conclution



This clearly gives the term control and explains that comparisons can be made.

#### Question 2(c)

High quality responses to this question were rare and only a few were able to make full use of the information to suggest an explanation for the results. Very few pointed out that plants exposed to six of darkness would not be expected to flower or that the eight hours given to the covered leaf would cause flowering, which made it quite difficult to follow some responses as there was no clear context for the remainder of the answer. Candidates should be advised to give even obvious points where they have not been made in the stem of the question. Most had some idea that leaves were involved in detecting the photoperiod but many failed to mention that the leaf was a receptor or that it contained phytochrome. A large number of candidates gave detailed descriptions of the mechanism of the response, and factors affecting it, but this was not required. Invitations to candidates to use their own knowledge are intended to suggest that not all of the marks are available for using the experimental results, but the temptation to give a full account with no evidence of thought about relevance should be resisted.

(c) Using your own knowledge of photoreceptors, explain the results of these investigations. What do they suggest about the control of flowering in cocklebur plants?

(4)

Photoreseptors about light energy and are found on leaves. Plants
need to detain a certain current of light, along with water
and carbon Dioxide to produce glaves. We can see that if we
Limit the amound of photorecoptor (which are linked to protoris
creating photograms) that recieve light energy we are reducing
the chance of the plant flavoring



This candidate has not been able to explain the results of the experiment and tries instead to explain in terms of light requirements of the plant. The use of 'amount' is particularly unhelpful here as it could have so many different meanings.



Use precise terms. There is always a better word than 'amount'.

It is fairly easy to control the flaveing in cocklean stants

Any less than Shaws Just from the investigations

we can see that at Shows derkness the plant coll

hence the results show at 6 hours or less there's

no flavers (Thours is not shown)

Plant f shows that any a part of the leaf news

to be in the dark in order for the rest of the plant to get

when it needs The necessary products can travel from

the carecal leaf to the rest of the plant

In darkness (to absorb for lady to change in day length)

(d) Suggest benefits to plants of being able to respond to changes in day length



Although there are some inaccuracies in this response the candidate has explained how the experiment can be used to explain how the flowering is controlled.

#### Question 2(d)

The significance of photoperiodism in plant development was poorly understood. Even good candidates were unable to give full answers and seldom considered the reliability of day length compared with other potential stimuli. Most were able to give some description of how seasonal development is controlled and how it can be of benefit, although weaker responses did not appreciate the difference between photoperiod and light availability and considered the importance of plants having access to as much light as possible.

(d) Suggest benefits to plants of being able to respond to changes in day length.

(3)

So that germination is invated when the timing is right, variation of which is more reliable than temperature as "day length during the year does not change (campared to temperature).



This is a good answer that clearly addresses the relevance of the photoperiod as a measure of time of year. It also makes the point that this is more reliable than fluctuations in factors such as temperature.

The plants will not flower during periods which are unfavourable for growth. Photoperiodism is the response of plants to change, in the day length. The flowering occurs only at the most suitable time so that pollination occurs as insects get active during that time. During because an forwarable periods, mechanism such as etiolation these can be invitated due to photoperiodism. Etiolation allows maximum growth in hight of the plant while using minimum amount of C reserves

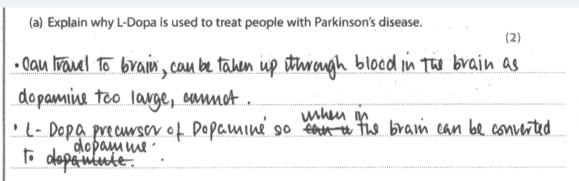


Here the candidate has appreciated that development can be coordinated, but has not made the further step to discuss the reliability of photoperiod.

#### Question 3(a)

As is common with questions involving experimental use of animals, candidates found it very difficult to concentrate on the science that they have learned rather than emotive considerations of animal welfare. The straightforward recall questions were dealt with quite well by most, but the interpretation of data and application of knowledge proved to be discriminating.

Part a was answered well by most candidates and full marks were commonly awarded. The most common misunderstanding was to miss the implied comparison with the use of dopamine itself, but one mark was usually available for the reference to low dopamine levels in Parkinson's disease.





#### Question 3(b)

Better candidates scored well on this recall question but full marks were rare for those with lower achievement. Knowledge of how MDMA affects the nervous system is required, but a significant number of candidates were not able to give a clear explanation of how serotonin levels are affected at synapses. There were a large number of vague and poorly expressed descriptions of changes at a synapse showing a lack of detailed learning of the mechanism of action. Some appeared unaware that serotonin is a neurotransmitter and made no mention of a synapse.

(b) Explain how MDMA could affect levels of serotonin in the brain.

(3)

MDMA can bind to proteins an the presuperfic

membrane of serotonin roleasing synapses It binds

to proteins responsible for reuptake of serotonin,

inhibiting them meaning that levels of serotonin in

the synaptic electineness MDMA can also cause

the reuptake process of serotonin to the presynaptic

membrane to reverse causing upt made serotonin to



This is a very clear answer showing good understanding of how MDMA affects synapses.

MDMA stimulates the neurones and to release excess Chernicals in the brain, one of these being serebrun, which than increases the levels to a normal level that desertion that everyone should have



This candidate is clearly trying to gain marks by making vague statements about serotonin levels. There is no reference to a synapse and the candidate has no idea about the mechanism of action of MDMA.



There is no substitute for thorough learning of detail.

#### Question 3(c)(i)

The majority of candidates appreciated the need to mimic the effects of Parkinson's disease in the animal model before starting to test treatments.

- (c) In trials of this treatment, marmosets (small monkeys) were given a drug to reduce dopamine production. They were then treated with L-Dopa until they showed the side effects observed in the treatment of people with Parkinson's disease.
  - Suggest a reason why the marmosets were treated with a drug to reduce dopamine production.

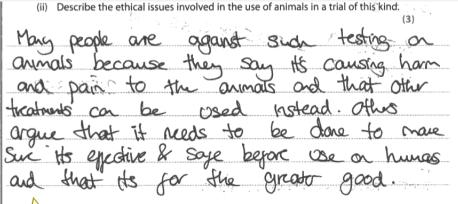
(1)

Because in parkinsons, apparation production is low because the receptors are damaged, so they were trying to replicate the Conditions on the mannesets.



#### Question 3(c)(ii)

Many candidates appeared to have lifted their responses straight from "animal rights" literature and listed how the animals' rights might be affected without discussing the ethical issues. Clearly most candidates were against using animals but they failed to explain why or to consider any contrary arguments. Most commonly, the need for animals to give informed consent and their inability to communicate their wishes was raised. Such questions are often score very poorly, particularly for lower achieving candidates, as they fail to appreciate the difference between considered ethical arguments and opinion. References to formal ethical standpoints were uncommon and candidates should be encouraged to view the learning in this area of the course in the same way as any other topic.



## Results lus Examiner Comments

This is an example of slightly less emotive responses. Marks are gained for the description of the use for greater good and for the suggestion that other methods might be used if available.

Some people believe arimals have rights in the usual that humans do they have rights therefore believed that animals should need to give incomed consent before being in a mall this would bring a stop to meet animal trials. However an alletter will people point of view thinks the right action of the one that knowed that MDMA did reduce the side effects in the



There is no need for animals to give consent to treatments. However the greater good appears again for a mark.



Do not give your opinion on ethical issues. Give the ethical standpoints you have learned.

#### Question 3(d)

There were a number of clear, concise answers that fully described phase testing of potential drugs, but equally many weaker responses were vague and lacking in detail. It is important that trials are described accurately in terms of the number and type of people involved.

(d) The results of the study showed that MDMA did reduce the side effects in the marmosets.

Describe the steps that would need to be taken before a similar treatment could be used in humans.

These would have to be a number of tests on willing humans for example the use of place bos and MDMA to see if it is effective. Begore testing humans the test of doogs would have to be found by another test on animals. Also it would have to be feld for side effects like the L-dofa was tested, (Total for Question 3 = 12 marks)



A mark is gained here for mention of a placebo, but the remainder is too imprecise to score. There is a clear list of stages that must be given for marks to be scored.

The drug round then fore to prose! human trails Here a small group of vounteers variable used to see yether drug has the desired offer. Those II and Maso III John with varger same since If the results a that is carred than the drug is then wended by the authorities and then Indian the general Music.



This highlights the precision required. A small number of volunteers in not enough - they must be healthy in the first instance.

#### Question 4(a)

Muscle structure and the role of anaerobic respiration in contraction was well understood by many candidates and there were many clear and accurate descriptions. The number of errors in the calculation showed that a large number of candidates do not read the information as carefully enough to avoid losing quite straightforward marks. Once again, candidates should be careful to avoid responding to a term or phrase by giving a detailed account of irrelevant material. Thorough reading of the stem is essential.

The majority of candidates were able to score a mark for the correct calculation but most failed to see that everything was expressed per million molecules and left this out of their answer.

(a) Use this information to calculate the number of myosin molecules changing shape during the contraction of this muscle fibre. Show your working.

(2)  $3.5 \times 10^{-3} = 2.058.829 (3.91.p)$ .

Answer 20.58.8



This illustrates the typical error of forgetting about the millions given in the question.

#### Question 4(b)(i)

Only a few candidates were unable to identify a fast twitch fibre.

#### Question 4(b)(ii)

This question discriminated well, with a high proportion of weaker candidates giving vague accounts of anaerobic respiration or missing the indication that mitochondria could not account for all of the ATP needed for muscle contraction. Higher achieving candidates gave good and clear accounts of the process. The important point that reduction of pyruvate provides a supply of NAD for glycolysis was not explained well, and candidates should be discouraged from using abbreviations for compounds such as phosphocreatine without explanation. Some candidates saw the question as an opportunity to give a detailed description of the sliding filament theory, clearly having misread the instructions.

(ii) The energy required for contraction of muscle fibres is provided by (ATB)
Describe how enough ATP is made available for contraction of this muscle
fibre, despite there being only a few mitochondria.

(5)

ATP is produced in mitochondria. Krebs cycle and happened in
mitrochondria and the electron transport chain are in the innermembrane of mitochondria. If atoms will sylit into protons and electrons.

Electrons will move from I complex to another along the electron transport
producing energy through reaction
chain protons will move to the intermembrane space. Then, protons will diffuse
back to the matrix through stalk particles. ATP is made here with aid of
ATPase. Oxygen will pick up hydrogen cotom to form water. ATP produced
will be used for centraction of muscle. AT



Here the candidate has not appreciated that anaerobic respiration is the important focus of the question. A mark is gained for the reference to anaerobic respiration but the additional detail is not relevant.

Mosto Muscle contain actin, and myosin proteins.

Silid filament theory happens. Calcium ions attach toponing exposing the binding site present actin. Actin has 2 protein molecules toponing and topomyosin. Myosin forms cross-bridges with actin Myosin head releases ADP + P., binding movement to actin with force, causing forward in muscles.

Energy is released ATP is formed, releasing/breaking the bond of myosin and actin. ATP is broken to ADP + P. by the myosin head and myosin becomes upright again. This process continues,

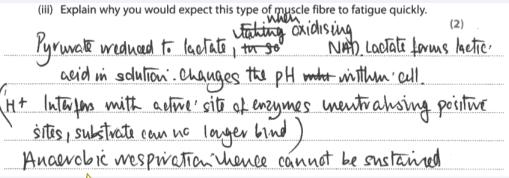


Another way of misreading this question was to hope that it required detail of the sliding filament theory.



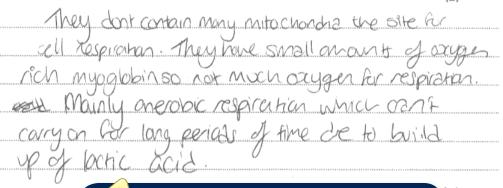
#### Question 4(b)(iii)

Most candidates identified build-up of lactate as a problem in anaerobic respiration and scored both marks. Fewer went to explain the significance of this for metabolic processes, but full marks were available for a fairly simplistic response.





This is not a particularly clear answer but it includes reference to lactate build up and the effect of pH on enzymes.





This response gains full marks in the second paragraph but wastes time restating the question in the first.

#### Question 5(a)

Understanding of the process of aerobic respiration was tested quite fully in this question and most candidates were able to deal with the straightforward factual recall but found the application to experimental data challenging. The difficulty of some parts of this question made it very difficult for any but the most able to access high marks.

Very few candidates were unable to give glycolysis as the process, although there were several inventive spellings. These were not penalised where there was no ambiguity but clearly careful learning of technical terms is important.

#### Question 5(c)(i)

This proved to be very difficult for most candidates. Some, instead of answering the question, gave an excellent response to a question that appeared on a previous paper suggesting over-coaching. Unfortunately, on this occasion it was necessary to use data from the graph as a guide and this was not well done. The comparison of two rates of oxygen uptake was the most common creditworthy response. Many of the stages and reactants of the process were mentioned but with insufficient detail or in the wrong context and there was evidence of rote learning of much more detail than required by the specification. It was common for candidates to suppose that pyruvate had the most carbon atoms in an attempt to see a pattern, but the relationship with oxidation was rarely appreciated.

(i) Using the information in the diagram and the graph, suggest an explanation for the differences in oxygen uptake between bacteria using pyruvic acid, molecule B and molecule C as a substrate.

(4)

The backing using pryunic acid takes up only on a steady role and the total is about 0.57cm² wholeas molecule. B

and c tende to take up agree much show rate but much close of differencesce bay only about 0.4cm² thủ is because the vactoria take asy any asis acid gos thugh an peu cycle where AT is produced trugue asytem false up is produced trugue asytem false up is produced to a him rate how molecule B & c do not produce any ATP thospic organization for the produce as a result molecule the take as a result molecule.



This illustrates the point that stating values without some comparison will not be worth credit.



Always manipulate or compare values. Do not leave it for the examiner to do for you.

Oxygen uptake for test bacteria in pyrant pyruvic acid is the highest followed by indecule B and indecule C. As pyruvic acid converts into Acetyl CoA and later to molecule A, molecule B and indecule C, more amount of NAD is reduced to NADH. Therefore, a higher amount of oxygen is needed to accept electron from their NADH so that NAD can be regenerated and ATP can be produced. If molecule B was used NADH produced will be lower compared to pyruvic acid. Molecule C produces the least NADH among there three.




This candidate has made comparisons of rates and has appreciated the link with NAD production and oxygen requirement.

### Question 5(c)(ii)

Responses to this question were considerably better than to the previous question and the link to their understanding of oxygen debt was often made.

(ii) Suggest one reason for the rapid oxygen uptake by bacteria in a medium containing lactic acid. Give an explanation for your answer.	(2)	
Oxygen Jest - lovely at oxygen due la lautic	(2)	
acid increasein in barteria meant the buckers had		
te increase rapid uplate - due courter ael the law	er of	
oxygen due to increased (O) and Gretic acid.		



#### Question 6(a)

This was the first question on the paper to assess quality of written communication and there were many very good and clear answers describing the functioning of the heart in a logical sequence.

Explanations of the term were often too vague and unclear to be worthy of both marks. Most were able to explain that the contraction of cardiac muscle cells does not require external stimulation, but explanations of the link with depolarisation were rarely given.

Cardiac muscle is myogenic.

The rhythmic contraction of the heart, in a particular sequence, is a feature of the cardiac cycle.

(a) Explain what is meant by the term myogenic.

(2)

Myogenic means it is so self-coordinate, i.e. it doesn't require



nene impulse to initate the response.

#### Question 6(b)

This was an opportunity for candidates to show that they are able to give a detailed description of a process in a logical sequence and most rose well to the challenge. A large number of accounts reached full marks long before the end and were worthy of more marks had they been available. A significant number of candidates read the question too loosely and felt that the role of the autonomic nervous system was relevant, despite the guidance from the previous question and the instruction to discuss coordination of the contraction rather than its control. The role of valves in controlling blood flow was the weakest element of many answers and it is still a common misconception that the valves are closed by some means other than pressure of blood.

\*(b) Describe how the sequence of muscular contraction in the heart is coordinated and how the movement of blood through the heart is controlled. Total for Question 6 = 8 marks)



This is a good clear answer but does not address the whole question. There is no reference made to the control of blood flow by valves so full marks are not available.



(b) Describe now the sequence or muscular contraction in the neart is coordinated and how the movement of blood through the heart is controlled.

(6)

Pulse ent from the SAN to the AVN.

The pulse is ent from SAN to the atrioventricular value where there is a brief delay. The pulse then confunues to the Atrioventricular Node

(AVN), where a pulse is ent down through the walls of the ventricles.

The plood is pushed into the watrious the values (triuspid values) and into the ventricles the values (triuspid values) and into the ventricles the values close behind ensuring the brood doesn't from back and the brood doesn't from back and the brood to the lungs or to the body again the values close behind to the ventract



This response manages to hit a couple of the marking points but it is disorganised and uses poor terminology such as 'pulse'.



#### Question 7(a)

As has proved to be the case in previous series, the question based on the Scientific Article was quite clearly the most demanding. Low scores on some parts of the question are suggestive of inadequate preparation as the meaning of terms and phrases in the text should be prepared in advance. Irrelevant answers were not uncommon which may well be the result of inadequate identification of links to other units. This question, it should be remembered, can draw on any area of the specification.

There was some confusion of what a photoreceptor protein might be, with rods and cones being offered quite frequently. Description of the function were much too vague at times and would have benefited from a precise role of rhodopsin rather than a description of the full functioning of a rod cell.

> (a) Name one 'retinal photoreceptor protein' (second paragraph on page 2) and describe its function. is in the eyes and delects the publish in its surroundings and en suds to make the pupil alter



This clearly misses the instruction to name the protein and uses vague terminology such as signal. It describes functions of things other than the photoreceptor protein.

Rhodopsin - made up of retinal and opsin. When rhodopsin is broken down into its components the sodium channels in rod cells close so sodium ions are pumped out but can't diffuse back in. This means inhibitory neurotransmitters are not released, which in turn causes an action potential to be (b) Explain what is meant by The human genome project could help to change that initiated.



This is an excellent answer that gives more detail than can be rewarded when two marks are available.

#### Question 7(b)

Explanations of the Human Genome Project were unclear, with vague references to mapping taken from the text being common. This is an area that could have been prepared in advance with a precise understanding of the process and its significance.

(b) Explain what is meant by 'The human genome project could help to change that'
(fourth paragraph on page 2).

(2)

When the human genome project could help to change that'
(2)

When the human genome project could help to change that'
(2)

When the human genome project could help to change that'
(2)

When the human genome project could help to change that'
(3)

(4)

When the human genome project could help to change that'
(4)

When the human genome project could help to change that'
(5)

When the human genome project could help to change that'
(6)

When the human genome project could help to change that'
(6)

When the human genome project could help to change that'
(6)

When the human genome project could help to change that'
(7)

When the human genome project has suited to be suited to be project to be suited to be project to be suited to be suited



This answer appears to be using phrases from the text to provide an explanation. It does not go far enough with explaining what is involved.



Find out about terms and concepts in the article as a part of your preparation.

Investigating human genes in more depth could help find more information about our melecular genetics is more can be known on branscription pactors.



In this case the consequences of the project are given, but not how the information is being obtained.

#### Question 7(c)

Although this question is clearly addressing the nature and nurture debate it is not enough to simply state that without explanation. A number of weaker candidates lost credit in this way and they should be advised that popular phrases without explanation will rarely gain credit. Most candidates were able to suggest that genes make a contribution to the diseases but that other factors are likely to be involved. It was pleasing to see so many appropriate examples illustrating answers.

(c) Suggest why genes are only partly responsible for the development of cancer and heart disease.

(3)

Because lyestle charces can also hyluerae the way our bodies work. Suggest which can cause a build up of the lines or mutations of lung cells.

Of causing lungs to be less exposed that of association provide and the look has to work had to provide any less causing less disease.

## Results lus Examiner Comments

This is a good answer as far as it goes but has not given examples from both of the situations included in the question.



This is a better answer that does address both cancer and heart disease.

#### Question 7(d)

Although there were some misguided attempts to describe the difficulty of inserting genes into cells, many found the appropriate references to the need for transcription factors to switch the gene on. The mark scheme was rather precise in requiring explicit reference to the fact that the appropriate transcription factor might not be present and many candidates missed this point. Once again, giving obvious points in a response will often be worth credit.

(d) Attempts to treat cystic fibrosis with gene therapy have not yet been successful.

Use information in the article to suggest reasons why inserting the correct gene into a cell may not be all that is required.

(3)

The thought may be that an undamaged gene will exercise the effects of domaged gene will may not be true as it could effect the gene pottern and cause other problems within the body.

Also the body may reject the news gene which mans the bodies defence organisms will be altacking itself.

### Results Plus Examiner Comments

This candidate does not appear to have understood the concept of gene therapy and has resorted to guesswork. Again, preparation of ideas in the article is key, particularly when there are concepts that are in the course involved.

there may be contain trascription complex which are un present.

So when the RNA combine with the now PNA coincel DNA.

The game are truned off so a correct protein are not morth.



This answer is nearly worth full marks but is let down by poor expression. It doesn't quite say that transcription factors are needed.

#### Question 7(e)

This was the second occasion that QWC was assessed and good candidates were able to give clear accounts of transcription and translation, accurately spelling technical terms. Some descriptions were rather disjointed and vague in places and in particular the role of tRNA was badly explained. Weaker candidates struggled with a number of aspects of the process and failed to score well.

\*(e) Explain how RNA templates are used to specify the chemical structure of a protein.

(6)

The RNA phymerote altoclas He & promotor region on the coding strond of an interpret DNA molecule. It mores along the Eading strond, creating mRNA through complimentary both pointing. The mRNA mores out of the matter through nuclear porest to repartment in the cyloplasm. The mRNA attackes and tRNA brings highest of boths that compliment the sequence on the mRNA. Fact highest codes for an amino axid, which are joined together by peptido bands. So the sequence of boths on the RNA template specific the sequence of animo axids in the protein.

### Results lus Examiner Comments

This candidate has given more detail of transcription than is needed and then is unable to clearly explain the role of the tRNA.

RNA te-places are the molecules that convol transcription. During the copying of DNA they line up opposite to the DNA and copy the code. This is an exact opposite to the DNA and copy the code. This is an exact opposite due to specific base pairing from RNA means that a the original code on the DNA is the one that determines the chamical shunchure of a problem.

Because of this fairly complicated, two-Her method of making amino acids, mutations or mistakes can happen relatively easily. It is this that can give rise to beneficial mutations (the development of genetic diseases).

### Results lus Examiner Comments

This is a clear case of poor understanding. The idea that mRNA molecules line up alongside DNA is surprisingly common and the second paragraph is clearly irrelevant.



Learn the detail of important processes as a sequence of events.

#### Question 7(f)

This proved to be difficult for most, with the majority selecting text from the article and quoting phrases without explanation. Often the correct information was used, but it is important to show understanding, particularly when the question has directed candidates to the relevant paragraph. In this case, some understanding that shape and binding were involved was required.

(f) Explain how a transcription factor might recognise a particular stretch of DNA'
(first paragraph on page 4).

(2)

These proteins all have and active

site that will bind to a only a certain

shape substrate, for example just certain
bases on the DNA.



This is an example of a good answer that describes shape as important and that the sequence of bases dictates shape. Note that phrases from the text have not been quoted as an answer.

Transcription factors have a DWH-Binding domains which alway matches to a specific Growe within the DNA. like a key and lock.



This is a more typical answer that reveals no understanding but selects phrases from the text.

#### Question 7(g)

Although many candidates were able to find some of the ways in which new genes may arise, and they scored well as a result, there was further evidence of candidates quoting text without explanation. Many found sub-functionalism and retro-position but did not go on to say what they were or how they might be involved.

(g) Use the information in the article to describe ways in which new genes can arise.
· GENCE car donce from frame that
Introps (Irok DM) bicoming ocons and
licening exprissed
" Several Small boneficial mytuling
ewn lead to a gravial accumulation of
gehts-
" cane deplication & gent motor, on 7
new penc.
· Retroposition: mRNA cares genes to make
ordern > turned back to DNA, inserted
êlse where in g-nome



This is an answer that is not particularly well expressed but does identify and explain some ways in which new genes can arise.



Explain what is meant by information quoted from the article.

Genes can arise due to small beneficial mutations, but would take a while. It could happen during gene duplication, when mistakes can create extra copies of DNX or entire chromosomes. Subjunctionalism could occur, where if a mutation knows out function of the gene, the other is still intact. If it occurs in the duplicated gene it will be dray. Organism will have 2 genes with I function each as the gene can later pick up a new function ketroposition could occur, where RNX is reached back into DNX, but is different from original as it has no promotor region & may not contain intrans. This could be inserted some where else in the genome Frameshift mutation could, occur, where DNX reading frame is cultured, changing all the anno acid sequence. Could occur from scratch or from Surk DNX.



This is an example of a good, well expressed answer that gives clear explanations of the ideas selected from the text.

#### Question 7(h)

Most candidates were able to link the chemical to inflammation but were unable to go further to explain how this might cause atherosclerosis. They were more likely to simply state that it did, rephrasing the question.

(h) Explain how NF-kB might have a role in the development of atherosclerosis.

(2)

AS it is a part-time transcription pactor, it only enters the colls nucleus at certain times. For example it may be when choleded is high, so when a person eats also of patty poods NF-kB may enfer the nucleus and read the genes to cause inclammation in the outered walls.



This illustrates the tendency to give a partial answer. Inflammation is identified, but its role in causing atherosclerosis is not explained.

- IT IS INDUVED IN THE HARDOMATURY RESPONSE
- once the enouncement con six owners
- THIS INTERPORTS THE RESPONSE IN WHICH NF-ICB I PART OF
THIS BEEN BRINGS WITH IT LOU'S WHICH THEMSFORE PRIVIOT
A forth occopie mentine to
m minum



This is a better example describing the development of atheroma in response to inflammation.

#### Question 7(i)

This was a difficult question, but good candidates were able to suggest that only one strand of the DNA is normally a coding strand and that the frame produced by start codons reduce the number of possible ways of reading DNA to one. Many candidates were confused and thought that DNA is read in more than one way.

(i) Explain why a DNA strand is not read in six different ways' (eighth paragraph on page 8).

(2)

There are only 3 bases on the DNA strand if the season to be a season t



This is a clear example of how a confused candidate has tried to make sense of the text. With something this complex preparation is key.

Mutations are deleted. DNt is only read in one directions and

Uses template strand to transcribe MRNA. They are read from

Up to down.



This candidate has managed to find a mark for appreciating that DNA is read in one direction only. Again, the misunderstood ideas from the text indicate a lack of preparation.

#### Question 7(j)

This was the latest attempt to ask candidates to explain how natural selection is thought to work and as with all other attempts the results were broadly disappointing. Many accounts suggested that any fish without the protein would suddenly keel over at some unexplained time leaving other to survive. There was often a lack of appreciation that selective advantage may not be all or nothing and that gradual change is possible. Similarly, survival was often the most important issue with no reference to reproduction or the effect on subsequent generations. As usual, unexplained phrases such as 'survival of the fittest' were not given credit.


(j) About 10 million years ago, an event led to the production of antifreeze protein in one Antarctic fish. Explain why almost all Antarctic fish now contain antifreeze protein.

(3)

Aris is because all the fish are likely to be offspring from that fish as without the fish and the fisher than the fisher and the fisher in the fisher with the other and the fisher and th



This answer illustrates the vague answers give when precise descriptions of natural selection are required.





This is a typical response that makes the points about surviving to reproduce and alleles becoming more common. It is worth knowing the difference between an allele and a gene in this circumstance.



Alleles and genes are not necessarily the same thing. Know how thy differ and which term to use.

#### **Paper Summary**

It is difficult to avoid making the same observations as usual about the performance of candidates. More attention to reading the stem of the questions and a better appreciation of the meaning of command words would allow candidates to show their knowledge and understanding more clearly. This paper is unlikely to have too many straightforward recall questions and it is important that candidates have as much experience as possible of interpreting the type of questions used. There are a few areas where performance is consistently poor, such as ethical questions on the use of animals and natural selection, and it would be of benefit to give these particular attention where they have been highlighted in this report.

#### **Grade Boundaries**

Grade boundaries for this, and all other papers, can be found on the website on this link:

http://www.edexcel.com/iwantto/Pages/grade-boundaries.aspx

Further copies of this publication are available from Edexcel Publications, Adamsway, Mansfield, Notts, NG18 4FN

Telephone 01623 467467 Fax 01623 450481 Email <u>publications@linneydirect.com</u> Order Code UA026141 January 2011

For more information on Edexcel qualifications, please visit www.edexcel.com/quals

Edexcel Limited. Registered in England and Wales no.4496750 Registered Office: One90 High Holborn, London, WC1V 7BH





