

UNIVERSITY OF CAMBRIDGE INTERNATIONAL EXAMINATIONS General Certificate of Education Advanced Subsidiary Level and Advanced Level

	CANDIDATE NAME				
	CENTRE NUMBER		CANDIDATE NUMBER		
* 7 9 7 5 2 9 9	BIOLOGY Paper 3 Advand	ced Practical Skills		9700/31 May/June 2007 2 hours	
0 0	Candidates answer on the Question Paper.				
μ	Additional Mater	rials: As listed in the Instructions to Supervisors.			
ω μ ω *	READ THESE I	NSTRUCTIONS FIRST			

Write your Centre number, candidate number and name on all the work you hand in.

Write in dark blue or black pen.

You may use a soft pencil for any diagrams, graphs or rough working. Do not use staples, paper clips, highlighters, glue or correction fluid. DO **NOT** WRITE IN ANY BARCODES.

Answer **all** questions.

At the end of the examination, fasten all your work securely together.

The number of marks is given in brackets [] at the end of each question or part question. You are advised to spend one hour on each question.

For Examiner's Use	
1	
2	
Total	

This document consists of 9 printed pages and 3 blank pages.



You are reminded that you have only one hour for each question in the practical examination.

You should read carefully through the whole of each question and then plan your use of the time to make sure that you finish all of the work that you would like to do.

1 You are required to investigate the effect of lead nitrate on the activity of the enzyme amylase.

You are provided with a 1% solution of lead nitrate, labelled **S1**, a solution of starch, labelled **S2** and a solution of amylase, labelled **S3**. You are also provided with a solution of iodine in potassium iodide, labelled **iodine** and a supply of distilled water.

- (a) Investigate the effect of amylase on starch in the absence of lead nitrate.
 - place 2 cm³ of distilled water in a test-tube.
 - add 2 cm³ of starch solution.
 - add 0.5 cm³ of amylase and start timing.
 - after five minutes add four drops of iodine solution and shake gently.

Describe and explain your results.

 (b) You are now going to add a range of different concentrations of lead nitrate solutions that you will prepare yourself to samples of starch and test for the activity of the enzyme amylase.

3

Carefully follow the instructions below.

You should present and record your observations and data in the space provided. You will need to:

- read through the instructions **below** carefully
- prepare the space below so that it is ready for you to record the readings
- decide how many different concentrations of lead nitrate solutions you will need and prepare them by serial dilution.
- modify the method you used in (a) to test the effect of each of the concentrations of lead nitrate on the activity of amylase on starch.
- (i) Record the data in the space below.

.....[1]

(ii)

- (c) pH has a large effect on the rate of enzyme-catalysed reactions.
 - (i) Suggest how pH could have been controlled in this experiment.

(ii) Identify two **other** significant sources of error in this experiment.

 (d) A student carried out a similar investigation but used a colorimeter to determine the mean transmission of light through the solutions. This was used to show the activity of the enzyme. The data in Table 1.1 were obtained.

Table	1.1	

percentage concentration of lead	transmission of light / arbitrary units			mean transmission of light
nitrate solution	first run	second run	third run	/ arbitrary units
0	84	87	82	84.3
0.2	55	53	52	53.3
0.4	36	37	36	36.3
0.6	27	24	27	26.0
0.8	22	20	21	21.0
1.0	20	21	18	

(i) When the student first performed this investigation, the transmission for a 1.0 % solution of lead nitrate was 74 arbitrary units.
Explain why the student discarded this result and repeated the experiment with a freshly made solution.


.....[1]

(ii) Complete Table 1.1 by calculating the missing mean transmission for a 1.0% solution of lead nitrate.
You may use the space below to show your working.

5

Put your answer in the space on Table 1.1. [1]

(iii) Plot a graph to show the effect of lead nitrate concentration on the mean transmission of light.



[3]

(e) State the relationship between lead nitrate concentration and the activity of amylase.

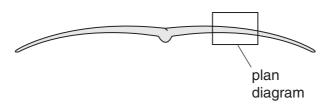
- (f) The student's hypothesis was;
 - lead nitrate is so toxic that any concentration will inhibit the enzyme amylase.

Discuss the student's hypothesis in relation to the results obtained.

(g) Suggest how your experiment in 1 (b) could be improved other than using a colorimeter.

[Total : 22]

- 2 Slide **T1** is a transverse section of a leaf.
 - (i) Draw a low-power plan diagram of T1 to show the distribution of the tissues in the area of the section indicated in Fig. 2.1. No labels are required.





[2]

(ii) Use the transparent ruler to measure the actual thickness of the leaf lamina, under low power. Put the slide on the microscope and lay the ruler on top of it, re-focussing the microscope if needed. Measure the size of your drawing across the same point. Draw a line on your drawing to show where you made the measurement. Calculate the magnification of your drawing. Show your working. magnification [2] (iii) Estimate the uncertainty in the measurement of the actual thickness of the leaf lamina. [1] uncertainty = (iv) Suggest how an error in measuring the lengths could occur.[1]

(b) Stomata are found on the lower surface of the leaf in the specimen on slide **T1**. The pores are likely to be closed and you may have to search to find a clear example.

8

(i) In the space below, make a high-power, labelled drawing of two guard cells and their adjacent epidermal cells.

[4]

(ii) Draw two cells from the upper epidermis, to same scale as your drawing in (b) (i).

9700/31/M/J/07

[4]

(c) Fig. 2.2 is a photomicrograph of a transverse section of a different leaf.

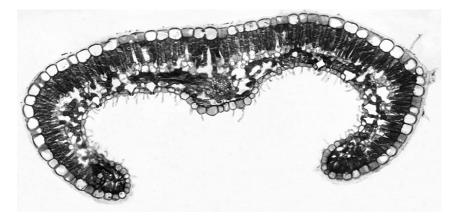


Fig. 2.2

(i) Prepare the space below so that it is suitable for you to compare and contrast the location of stomata observed in specimen T1 with Fig. 2.2.
Record your observations in the space that you have prepared.

(ii)	State two key features of the leaf shown in Fig. 2.2 which indicate that it is adapted to reduce transpiration.
	[2]
	[Total : 18]
	[Paper total : 40]

BLANK PAGE

BLANK PAGE

BLANK PAGE

Permission to reproduce items where third-party owned material protected by copyright is included has been sought and cleared where possible. Every reasonable effort has been made by the publisher (UCLES) to trace copyright holders, but if any items requiring clearance have unwittingly been included, the publisher will be pleased to make amends at the earliest possible opportunity.

University of Cambridge International Examinations is part of the Cambridge Assessment Group. Cambridge Assessment is the brand name of University of Cambridge Local Examinations Syndicate (UCLES), which is itself a department of the University of Cambridge.