



UNIVERSITY OF CAMBRIDGE INTERNATIONAL EXAMINATIONS General Certificate of Education Advanced Subsidiary Level and Advanced Level

CANDIDATE NAME					
CENTRE NUMBER			CANDIDATE NUMBER		



BIOLOGY 9700/35

Advanced Practical Skills 1

October/November 2012

2 hours

Candidates answer on the Question Paper.

Additional Materials: As listed in the Confidential Instructions.

READ THESE INSTRUCTIONS FIRST

Write your Centre number, candidate number and name on all the work you hand in.

Write in dark blue or black ink.

You may use a pencil for any diagrams, graphs or rough working.

Do **not** use red ink, staples, paper clips, highlighters, glue or correction fluid.

DO NOT WRITE IN ANY BARCODES.

Answer all questions.

You may lose marks if you do not show your working or if you do not use appropriate units.

At the end of the examination, fasten all your work securely together.

The number of marks is given in brackets [] at the end of each question or part question.

For Examiner's Use								
1								
2								
Total								

This document consists of 12 printed pages.



You are reminded that you have **only one hour** for each question in the practical examination.

For Examiner's Use

You should:

- Read carefully through the whole of Question 1 and Question 2
- Plan your use of the time to make sure that you finish all the work that you would like to do.

You will **gain marks** for recording your results according to the instructions.

1 Yeast cells contain an enzyme, catalase, which catalyses the hydrolysis (breakdown) of hydrogen peroxide into oxygen and water with the transfer of heat to the surroundings.

The progress of this enzyme-catalysed reaction can be followed by measuring the temperature at intervals of time.

You are required to:

- make different concentrations of the copper sulfate solution, C
- investigate the effect of different concentrations of **C** (the independent variable).

You are provided with:

labelled	contents	hazard	volume / cm ³
С	3% copper sulfate solution	harmful irritant	25
Н	hydrogen peroxide solution	harmful irritant	50
W	distilled water	none	50
Y	yeast suspension	low	20

© UCLES 2012 9700/35/O/N/12

You are required to make a serial dilution of 3% copper sulfate solution, **C** which reduces the concentration of **C** by a factor of ten between each successive dilution.

For Examiner's Use

You will need to make up $10\,\mathrm{cm}^3$ of each concentration of solution **C**.

(a) (i) Complete Fig. 1.1 to show how you will make **two** further concentrations of **C**, starting with the 3% solution, **C**.

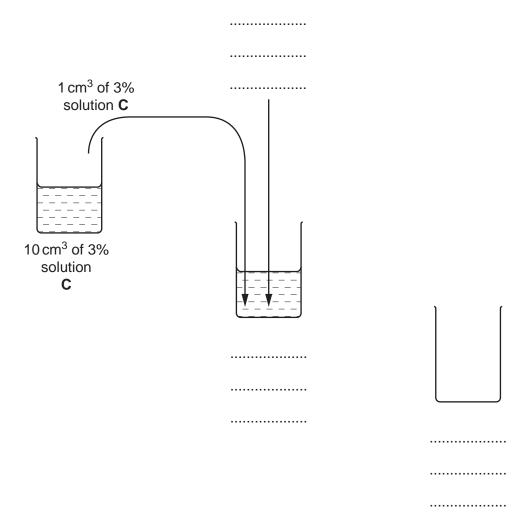


Fig. 1.1

[3]

Proceed as follows:

- 1. Make the concentrations of C as stated in (a)(i).
- 2. Label test-tubes with **W** and with the concentrations of **C**.
- 3. Put 1 cm³ of **W** into the test-tube labelled **W** and put 5 cm³ of **H** into the same test-tube. Mix well.
- 4. Put a thermometer into the contents of the test-tube. Record the temperature.
- 5. Stir Y and put 1 cm³ of Y into the same test-tube. Mix well.
- 6. Start timing and record the temperature of the contents of the test-tube every 30 seconds up to 210 seconds.

7.	Repeat steps 3 to 6 replacing the 1 cm 3 of $\bf W$ with 1 cm 3 of the lowest concentration of $\bf C$.	For Examiner's Use
8.	Repeat step 7 with the other concentrations of C .	
(ii)	Prepare the space below to record your results.	
	[5]	
(iii)	Explain the effect of the 3% copper sulfate solution on the enzyme-catalysed	
(,	reaction.	
	[1]	
(iv)	Identify two significant sources of error in this investigation.	
	[2]	
	[4]	

© UCLES 2012 9700/35/O/N/12

(v)	Describe three modifications to this investigation which would improve the confidence in your results.
	[3]
(vi)	Describe how you would set up a control for this investigation.
	[1]
vii)	State the value of the smallest division on the scale of your thermometer.
	smallest division
	State the actual error in measuring a temperature of 30 °C using this thermometer.
	30 °C ±°C

In a similar investigation, a student investigated how changing the concentration of catalase solution (independent variable) affected the hydrolysis of hydrogen peroxide.

For Examiner's Use

The student stopped the reaction after one minute by adding a high concentration of sodium azide.

A dye was added which reacted with the hydrogen peroxide that had not been hydrolysed. This produced different intensities of colour depending on the quantity of the remaining hydrogen peroxide in the solution.

A colorimeter was used to measure the absorbance of light by the coloured solution.

Other variables were considered and kept to a standard.

The results of the student's investigation are shown in Table 1.1.

Table 1.1

concentration of catalase solution / arbitrary units	absorbance of light by the coloured solution / arbitrary units
10	1.34
14	1.12
30	0.66
50	0.04
100	0.02

© UCLES 2012 9700/35/O/N/12

(b) (i) Plot a graph of the data shown in Table 1.1.

For
Examiner's
Use

П	Т	Т	П	П	П	Т	Т	Т	П	П		П	П	П	П	Т	Т	Т	Т	П	П	П	П		П	П	П	П	Т	Т	Т		П	Т	Т	Т	П	П	П	П	Т	Т	П
П	Т	Т	П	П	T	Т	Т	Т		П	П	П		\neg	T	Т	Т	Т	Т		П				П	П	П	П	Т	Т	Т	П	П	T	Т	Т			П	П	T	Т	Т
П	Т	Т	П		П	Т	Т	Г	П			П	П	П	П	Т	Т	Т	Т		П	П			П	П	П	П	Т	Т	Т		П	Т	Т	Г	П	П	П	П	Т	Т	
П	Т	Т	П	П	T	T	Т	Т	П	П		П			T	\neg	Т	Т	Т							П	T	\neg	T	Т	Т		П		Т	Т			П	П	T	T	Т
		Т	П	П	\neg		Т	Т				П	\neg		\neg	\neg	Т		Т							П			\top	Т	T		П	Т	Т	Т			П	П	\top	Т	
П	Т	Т	П	П	\neg	Т	Т	Т				П	\neg	\neg	\neg	\top	Т	Т	Т		П		\neg		\neg	П	\neg	\neg	T	Т	Т		П	Т	Т	Т	Т		П	П	T	Т	Т
П	Т	\top	П	П	T	\top	Т	Т	П			П	\neg	\neg	T	T	Т	Т	Т		П	\neg	\neg	\neg	\neg	П	T	\neg	T	Т	\top		П	\top	Т	Т	Т	П	П	П	T	Т	\top
\Box	\top	\top	т	П	\neg	\top	$^{+}$	T	П	П	П	П	\neg	\neg	\neg	\top	$^{+}$	$^{+}$	т	П	П	\neg	\neg		\neg	\neg	\neg	\neg	\top	$^{+}$	\top	П	\neg	$^{+}$	T	$^{-}$	\vdash	т	П	П	\top	$^{+}$	\top
\vdash	$^{+}$	\top	т	П	7	\top	\top	T	т	П	П	П	\neg	\neg	\neg	\top	$^{+}$	$^{+}$	\top	П	П		\neg		\neg	\neg	\neg	\neg	\top	$^{+}$	\top	П	\forall	\top	T	\vdash	\vdash	т	П	\Box	\top	$^{+}$	\top
\vdash	+	+	Н	H	\dashv	+	+	t	\vdash	Н	Н	Н	\neg	\neg	\dashv	\top	+	+	+	Н	Н		\dashv	\dashv	\dashv	\dashv	\neg	\top	$^{+}$	+	+	Н	\forall	+	t	+	\vdash	\vdash	Н	\forall	$^{+}$	+	+
\vdash	+	+	\vdash	\forall	_	+	+	+	\vdash	Н	Н	Н	\dashv	\dashv	\rightarrow	+	+	+	+	Н	Н	\dashv	\dashv	\dashv	\dashv	\dashv	_	\rightarrow	+	+	+	Н	+	+	+	+	-	\vdash	Н	\forall	+	+	+
H	+	+	\vdash	Н	\dashv	+	+	⊢	Н	Н	Н	Н	\dashv	\dashv	+	+	+	+	+	Н	Н	\dashv	\dashv	\dashv	\dashv	\dashv	+	+	+	+	+	Н	+	+	٠	+	\vdash	Н	Н	+	+	+	+
+	+	+	+	Н	+	+	+	+	\vdash	Н	Н	Н	\dashv	\dashv	+	+	+	+	+	Н	Н	\dashv	\dashv	\dashv	\dashv	\dashv	+	+	+	+	+	Н	+	+	+	+	+	\vdash	Н	+	+	+	+
\vdash	+	+	\vdash	Н	+	+	+	⊢	Н	Н	Н	Н	\dashv	\rightarrow	+	+	+	+	+	Н	Н	\dashv	\dashv	\dashv	\dashv	+	+	+	+	+	+	Н	+	+	+	+	⊢	Н	\vdash	+	+	+	+
\vdash	+	+	\vdash	Н	+	+	+	⊢	Н	Н	Н	Н	\dashv	\rightarrow	+	+	+	+	+	Н	Н	\rightarrow	\rightarrow	-	\rightarrow	\dashv	+	+	+	+	+	Н	+	+	₽	⊬	⊬	Н	\vdash	-	+	+	+
\vdash	+	+	\vdash	\vdash	-	+	+	⊢	\vdash	Н	Н	Н	\rightarrow	\rightarrow	+	+	+	+	+	Н	Н	\rightarrow	\dashv	-	\rightarrow	\dashv	+	+	+	+	+	Н	+	+	╀	₩	⊢	\vdash	Н	-	+	+	+
\vdash	+	+	\vdash	Н	4	+	+	┡	\vdash	Ш	Ш	Щ	_	_	\dashv	+	+	+	+		Ш	_	\dashv	_	_	_	_	-	+	+	+	Ш	4	+	╀	\perp	╙		Н	Н	+	+	\perp
\perp	\perp	+	\perp	Ш	4	4	\perp	┺	╙	Ш	Ш	Щ	_	_	4	4	4	+	╄	Ш		_	_		_	_	_	_	4	\perp	\perp	Ш	4	\perp	╀	╄	╙	╙	Ш	Н	4	4	\perp
ш	\perp	\perp		Ш	_	\perp	\perp	┖				Ц			_	\perp	1	_	┸				\perp			_			\perp	\perp	_		\perp	\perp	┸	_					_	\perp	
Ш	\perp	\perp		Ц	_	\perp		┖		Ш		Ш			\perp	\perp	┸	\perp	\perp				\perp		\perp	Ц	_	\perp	\perp	\perp	\perp	Ш		\perp	┸	\perp			Ш	Ш	\perp	\perp	\perp
Ш				Ш				L		\Box		\Box					\perp	\perp														\Box			L				\sqcup				
Ш	I	Γ			J	I	Ι	ſ	Ľ					J	J	I	Ι	Γ	Γ				┚		┚		J	J	I	I	\perp		J	I	Г	L	Ľ	Ľ		J	I	I	
П	Т	Т	П	П	T	Т		Г	П	П	П	П	П	Т	T	Т	Т	Т	Г			П	\neg	\neg	П	П	7	T	Т	Т	Т	П	\top	Т	Г	Т	Г	П	П	П	Т	Т	
	T	Т	П	П	\exists		\top	Т	П	П	П			\neg	╛	\top	T	Т	Т	П	\Box		\neg	\neg	\neg		\neg	\neg	\top	\top	Т	П	\neg		T	Т	Г	П			\top	T	Т
	Т	Т	П	П	\neg	\top	Т	Т	П	П	П	П	\neg	\neg	╛	\top	T	Т	Т	П	\Box	\neg	\neg	\neg	\neg	\neg	\neg	\neg	\top	Т	Т	П	\neg	\top	Т	Т	Т	П	П	\Box	\top	\top	
\vdash	$^{+}$	+	\vdash	\vdash	\dashv	+	+	t	т	Н	Н	Н	\dashv	\dashv	7	\top	+	$^{+}$	$^{+}$	Н	\forall	\dashv	\dashv	\dashv	\dashv	\forall	\dashv	+	+	+	+	Н	+	+	t	+	\vdash	т	Н	\forall	+	$^{+}$	+
\vdash	+	+	т	\vdash	\dashv	+	+	t	т	Н	Н	Н	\dashv	\dashv	+	$^{+}$	+	+	+	Н	Н	\dashv	\dashv	\dashv	\dashv	\dashv	\dashv	-	+	+	+	Н	\dashv	+	t	+		т	Н	\dashv	+	+	+
\vdash	+	+	H	H	+	+	+	t	\vdash	Н	Н	Н	-	-	+	+	+	+	+	Н	Н	\dashv	\dashv	\dashv	\dashv	\dashv	+	-	+	+	+	Н	+	+	۰	+	1	\vdash	Н	+	+	+	+
+	+	+	+	H	+	+	+	+	Н	Н	Н	Н	+	+	+	+	+	+	+	Н	Н	\dashv	\dashv	\dashv	\dashv	\dashv	+	+	+	+	+	Н	+	+	۰	+	+	Н	Н	+	+	+	+
\vdash	+	+	+	\vdash	+	+	+	+	\vdash	Н	Н	Н	\dashv	\dashv	+	+	+	+	+	Н	\vdash	\dashv	\dashv	-	\dashv	\dashv	+	+	+	+	+	Н	+	+	╁	+	+	\vdash	\vdash	+	+	+	+
+	+	+	+	\vdash	+	+	+	+	\vdash	Н	Н	Н	\dashv	+	+	+	+	+	+	Н	\vdash	\dashv	\dashv	\dashv	\dashv	\dashv	+	+	+	+	+	Н	+	+	+	+	+	\vdash	\vdash	+	+	+	+
Н	+	+	+	Н	+	+	+	⊢	⊢	Н	Н	Н	-	-	+	+	+	+	+	Н	Н	-	\dashv	-	\dashv	-	-	+	+	+	+	Н	+	+	╀	₩	⊢	⊢	Н	-	+	+	+
\vdash	+	+	\vdash	Н	-	+	+	⊢	\vdash	Ш	Н	Н	-	-	\rightarrow	+	+	+	+	Н	Н	-	\dashv	-	-	-	-	\rightarrow	+	+	+	Ш	+	+	╀	₩	⊢	\vdash	Н	Н	+	+	+
\vdash	+	+	\perp	Щ	4	+	+	┺	\vdash	Ш	Ш	Щ	_	_	4	4	4	+	\perp	Ш	Ш	_	\dashv	_	_	_	_	4	4	+	+	Ш	4	\perp	╀	╄	╙	\vdash	Щ	Н	4	+	\perp
ш	\perp	\perp	\perp	Ш	_	\perp	\perp	┖	ш		Ш	Ц	\perp		_	\perp	4	_	╄				\perp		4	\Box	_	\perp	\perp	\perp	\perp		\perp	\perp	┸	\perp		\perp	Ц	Ш	4	\perp	\perp
	\perp	\perp		Ш				L		Ш		Ш			\perp	\perp	1	\perp	\perp							Ц			\perp	\perp				\perp	L						\perp	\perp	\perp
																	\perp																										
																	\perp																										
	Т	Т	П	П	П	Т	Т	Г	П			П	П	П	П	Т	Т	Т	Т	П	П	П	П	П	П	П	П	Т	Т	Т	Т		П	Т	Т	П	П	П	П	П	Т	Т	П
П	Т	Т	П	П	\neg	Т	Т	Т				П	\neg	\neg	\neg	\top	Т	Т	Т		П	\neg	\neg		\neg	П	\neg	\neg	T	Т	Т		П	Т	Т	Т	Т		П	П	T	Т	Т
	\top	\top	Т	П	\neg	\top	\top	Т	П	П	П	П	\neg	\neg	\neg	\top	†	\top	T	П			\neg		\neg	\neg	\neg	\neg	\top	$^{+}$	\top	П	\neg	$^{+}$	T	\top	\vdash	П	П	П	\top	\top	
\Box	$^{+}$	\top	т	П	7	\top	\top	T	т	П	П	П	\neg	\neg	\neg	\top	$^{+}$	$^{+}$	т	П	П		\neg		\neg	\neg	\neg	\neg	\top	$^{+}$	\top	П	\top	\top	T	$^{-}$	\vdash	т	П	П	\top	$^{+}$	\top
\vdash	+	$^{+}$		П	_	+	+	t		Н	Н	Н	\neg	\neg	\dashv	$^{+}$	+	$^{+}$	+				\dashv	_	_	\neg	_	\neg	$^{+}$	$^{+}$	+	Н	\forall	+	t	+			Н	\Box	+	+	\top
\vdash	+	+	Н	Н	\dashv	+	+	t	\vdash	Н	Н	Н	\neg	\neg	\dashv	\top	+	+	+	Н	Н		\dashv	\dashv	\dashv	\dashv	\neg	\dashv	+	+	+	Н	\forall	+	t	+	\vdash	\vdash	Н	\forall	$^{+}$	+	+
\vdash	+	+	\vdash	Н	\dashv	+	+	+	\vdash	Н	Н	Н	\dashv	\dashv	\dashv	+	+	+	+	Н	Н	\dashv	\dashv	\dashv	\dashv	\dashv	\dashv	+	+	+	+	Н	+	+	۰	+	\vdash	\vdash	Н	+	+	+	+
+	+	+	+	Н	\dashv	+	+	+	\vdash	Н	Н	Н	\dashv	\dashv	+	+	+	+	+	Н	Н	\dashv	\dashv	\dashv	\dashv	\dashv	\dashv	+	+	+	+	Н	+	+	╁	+	+	\vdash	Н	+	+	+	+
\vdash	+	+	+	\vdash	+	+	+	+	\vdash	Н	Н	Н	\dashv	\dashv	+	+	+	+	+	Н	\vdash	\dashv	\dashv	-	\dashv	\dashv	+	+	+	+	+	Н	+	+	╁	+	+	\vdash	\vdash	+	+	+	+
+	+	+	+	\vdash	+	+	+	+	\vdash	Н	Н	Н	\dashv	+	+	+	+	+	+	Н	\vdash	\dashv	\dashv	\dashv	\dashv	\dashv	+	+	+	+	+	Н	+	+	+	+	+	\vdash	\vdash	+	+	+	+
\vdash	+	+	\vdash	\vdash	\dashv	+	+	+	\vdash	Н	Н	Н	\dashv	-	+	+	+	+	+	Н	\vdash	\dashv	\rightarrow	\dashv	\dashv	\dashv	\rightarrow	\rightarrow	+	+	+	Н	+	+	+	+	\vdash	\vdash	\vdash	\vdash	+	+	+
\vdash	+	+	+	\vdash	+	+	+	+	\vdash	Н	Н	Н	-	-	+	+	+	+	+	Н	\vdash	\dashv	\dashv	\dashv	\dashv	\dashv	\dashv	\rightarrow	+	+	+	Н	+	+	+	+	\vdash	\vdash	\vdash	\vdash	+	+	+
\vdash	+	+	\vdash	Н	4	+	+	⊢	\vdash	Ш	Ш	Ш	_	_	4	+	+	+	+	Ш	Ш	_	_	4	_	Ц	_	4	+	+	+	Н	\dashv	+	╀	+	-	\vdash	Ш	Н	+	+	\perp
\vdash	+	+	1	Н	4	\perp	\perp	⊢	\vdash	Ш	Ш	Ш	_	_	4	+	+	+	\perp	Ш	Ш	_	_	_	_	Ц	_	4	+	+	+	Ш	4	+	╀	+	1	\vdash	Ш	\perp	+	+	\perp
\vdash	+	+	\vdash	Н	4	\perp	+	⊢	\vdash	Ш	Щ	Щ	4	4	4	4	4	+	+	ш	Ц	4	_	_	4	Ц	4	4	4	+	+	Ш	4	+	╀	+	\vdash	\vdash	Ц	Н	4	+	+
Н	\perp	_	\perp	Ш	_	\perp	\perp	1	\perp	Ш	Ш	Ш	_	_	4	4	4	1	_	Ш	Ш	_	_	_	_	Ц	_	_	4	4	1	Ш	4	\perp	┺	\perp	_	\perp	Ш	Ц	4	4	\perp
\sqcup	\perp	\perp	\perp	Ш	_	\perp	\perp	┺	\perp	Ш	Ш	Ш		_	_	4	1	1	\perp	Ш	Ш		_		_		_	_	4	\perp	\perp	Ш	Ц	\perp	┺	\perp	\perp	\perp	Ш	Ш	4	\perp	\perp
\sqcup	\perp	\perp	\perp	Ш	_	\perp	\perp	┖	\perp	Ш	Ш	Ш		_	_	4	1	\perp	\perp	Ш	Ш		\perp				_	4	4	\perp	\perp	Ш	Ш	\perp	┺	\perp	\perp	\perp	Ш	Ш	4	\perp	\perp
Ш	1	\perp		Ш	┚		1	L	\perp	\Box	Ш	\Box	\Box			\perp	1	1		\Box	\Box	_[\Box	\Box	\Box	╝		_[\perp	1		\Box		1	L	L	L	\perp	Ш	Ш		1	
	T	I			J	I	I	Ľ						J	J	I	Ι	\perp					┚		╛		J	J	I	I	Γ		J	I	Г	L	Ľ	L	╚	J	I	I	
	T	Ι			J	T		Г						\neg	J	T	Τ	Ι									J	J	T	T				T	Γ						T	T	
П	T	Т	П	П	7	T	Т	Т	П	П	П	П	\neg	\neg	7	T	T	Т	Т	П	П	\neg	\neg	\neg	\exists		\neg	7	T	T	Т	П	\neg	T	Τ	Т	Г	П	П	\sqcap	T	T	П
	1	T	Т	П	\exists	\top	T	Т	П	П	П	П	\neg	\neg	7	\top	T	T	T	П	П	\neg	\neg	T	\exists	\dashv	\neg	1	1	\top	T	П	\dashv	\top	t	Т	Τ	П	П	\Box	\top	\top	П
H	†	\top	Т	Ħ	7	\top	\top	Т	П	П	П	Н		\dashv	7	\top	Ť	T	T	П	Н	\neg	\dashv	\neg	\neg	\dashv	\dashv	7	\top	\top	†	П	\dashv	\top	t	т	Т	П	Н	\forall	\top	†	П
\Box	\top	$^{+}$	т	H	\dashv	\top	\top	T	П	П	П	П	\dashv	\dashv	7	\top	†	$^{+}$	T	П	Н	\dashv	\dashv	\neg	\dashv	\dashv	\dashv	7	\top	\top	$^{+}$	П	\dashv	\top	t	\top	T	т	П	\dashv	\top	\top	\top
\vdash	+	+	\vdash	\forall	\dashv	+	+	+	\vdash	Н	Н	Н	\dashv	-	+	+	+	+	+	Н	Н	\dashv	\dashv	\dashv	\dashv	\dashv	_	+	+	+	+	Н	+	+	$^{+}$	+		\vdash	Н	\forall	+	+	+
+	+	+	+	\vdash	+	+	+	+	\vdash	Н	Н	Н	\dashv	\dashv	+	+	+	+	+	Н	\vdash	\dashv	\dashv	\dashv	\dashv	\dashv	+	+	+	+	+	Н	+	+	+	+	+	\vdash	\vdash	+	+	+	+
+	+	+	+	\vdash	+	+	+	+	\vdash	Н	Н	\vdash	\dashv	\dashv	+	+	+	+	+	Н	\vdash	\dashv	\dashv	\dashv	\dashv	\dashv	+	+	+	+	+	Н	+	+	+	+	+	\vdash	\vdash	+	+	+	+
+	+	+	+	\vdash	+	+	+	+	\vdash	Н	Н	Н	\dashv	\dashv	+	+	+	+	+	Н	\vdash	\dashv	\dashv	\dashv	\dashv	\dashv	+	+	+	+	+	Н	+	+	+	+	+	\vdash	\vdash	+	+	+	+
+	+	+	+	\vdash	+	+	+	+	\vdash	Н	Н	Н	-	\dashv	+	+	+	+	+	Н	\vdash	4	\dashv	\dashv	\dashv	\dashv	\dashv	+	+	+	+	Н	+	+	+	+	+	\vdash	\vdash	\vdash	+	+	+
+	+	+	+	\vdash	+	+	+	⊢	\vdash	Н	Н	Н	-	-	+	+	+	+	+	Н	Н	-	\dashv	\dashv	\dashv	\dashv	-	+	+	+	+	Н	\dashv	+	╀	+	-	\vdash	Н	\vdash	+	+	+
\vdash	\perp	+	\vdash	\vdash	4	+	+	⊢	\vdash	Н	Н	Н	4	4	4	+	+	+	+	Н	Ш	4	_	_	4	4	4	+	+	\perp	+	Н	\dashv	+	╀	+	\vdash	\vdash	Н	\vdash	+	+	+
Н	\perp	+	⊢	\sqcup	4	\perp	\perp	⊢	\vdash	Н	Н	Ш	_	4	4	+	4	+	\perp	Ш	Ц	_	_	_	4	Ц	4	4	+	+	+	Ш	\dashv	+	╀	+	\vdash	\vdash	Ц	\perp	+	+	\perp
	\perp	4	\vdash	Ш	4	\perp	\perp	1	\vdash	Ш	Ш	Ш	_	_	4	4	4	4	1	Ш	Ш	_	_	_	_	Ц	_	4	4	4	1	Ш	_	\perp	┺	1	_	\vdash	Ш	Ц	4	4	\perp
\vdash	\perp	\perp	\vdash	Ш	4	\perp	\perp	┺	\vdash	Ш	Ш	Ш	_	_	4	\perp	4	+	\perp	Ш	Ш	_	_	_	_	Ц	4	4	4	4	\perp	Ш	\perp	\perp	╀	1	1	\vdash	Ш	Ц	4	4	\perp
ш			L	Ш				L		Ш		Ш					\perp	\perp		Ш								_1				Ш			L				Ш				

[4]

(ii)	Explain the relationship between the concentration of catalase solution and the hydrolysis of hydrogen peroxide.
	[2]
	[4]

[Total: 22]

2 L1 is a slide of a transverse section showing a tubular part of the digestive system of a mammal.

For Examiner's Use

You are not expected to have studied this material.

(a) Draw a large plan diagram showing only the features of the wall of the tube as in the sector shaded in Fig. 2.1.

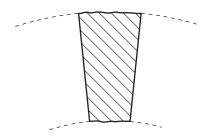


Fig. 2.1

On your diagram, use a label line and label to show the position of the lumen.

Annotate your diagram to describe one difference between the innermost layer and outermost layer.

© UCLES 2012 9700/35/O/N/12

Fig. 2.2 shows a diagram of a view of a stage micrometer scale that is being used to calibrate an eyepiece graticule.

For Examiner's Use

One division, on either the stage micrometer scale or the eyepiece graticule, is the distance between two adjacent lines.

The length of one division on this stage micrometer is **0.1 mm**.

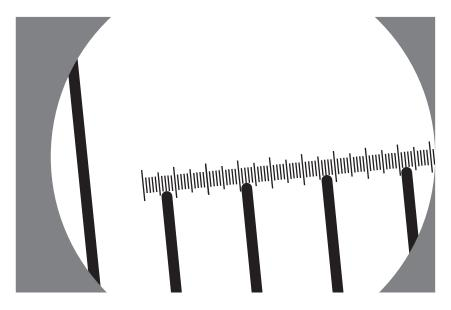


Fig. 2.2

(b) (i) Using this stage micrometer, where one division is **0.1 mm**, calculate the actual length of one eyepiece graticule unit using Fig. 2.2 by completing Fig. 2.3.

Step 1				
1 eyepiece graticule unit =		divided by		= mm
Step 2				
Convert the answer to a me	easurement with	h the unit mo	st suitable for u	use in light microscopy.
		multiplied b	у	=
	Fi	g. 2.3		

[3]

Fig. 2.4 is a photomicrograph showing a transverse section through a part of the specimen on slide **L1**.

For Examiner's Use

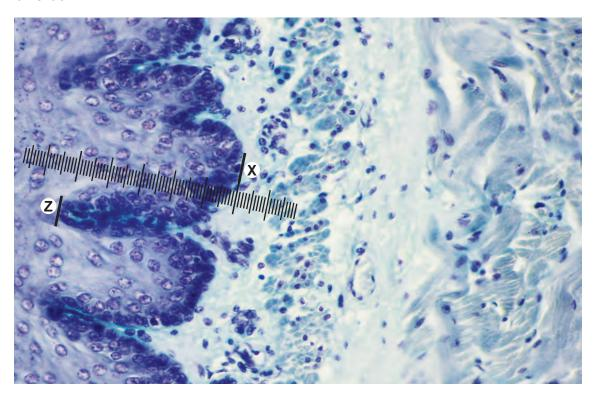


Fig. 2.4

(ii) Fig. 2.4 shows a photomicrograph taken using the same microscope with the same lenses as Fig. 2.2.Use the calibration of the eyepiece graticule unit from (b)(i) and Fig. 2.4 to calculate the actual length of the fold shown by X to Z.

You will lose marks if you do not show all the steps in your calculation and do not use the appropriate units.

Fig. 2.5 is a photomicrograph showing a transverse section through a part of the specimen on slide L1.

For Examiner's Use

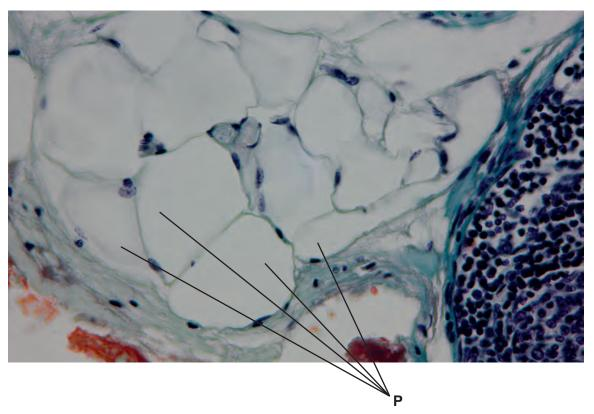


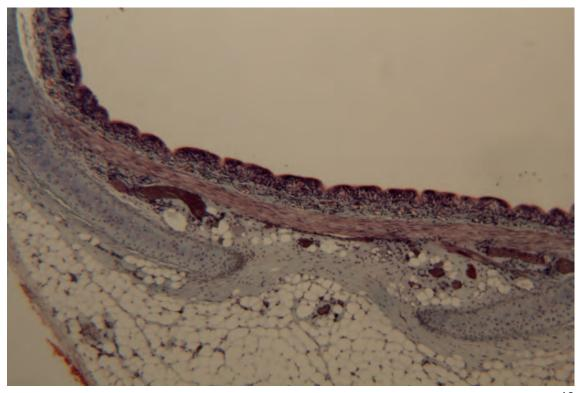
Fig. 2.5

(c) Make a large drawing of the four cells, labelled ${\bf P}$, on Fig. 2.5.

On your drawing, use a label line and label to show one nucleus.

Fig. 2.6 is a photomicrograph showing a transverse section through a different organ in the same mammal.

For Examiner's Use



×40

Fig. 2.6

(d) Prepare the space below so that it is suitable for you to record **two** observable differences between the specimen on slide **L1** and in Fig. 2.6.

[4]

[Total: 18]

Permission to reproduce items where third-party owned material protected by copyright is included has been sought and cleared where possible. Every reasonable effort has been made by the publisher (UCLES) to trace copyright holders, but if any items requiring clearance have unwittingly been included, the publisher will be pleased to make amends at the earliest possible opportunity.

University of Cambridge International Examinations is part of the Cambridge Assessment Group. Cambridge Assessment is the brand name of University of Cambridge Local Examinations Syndicate (UCLES), which is itself a department of the University of Cambridge.