CAMBRIDGE INTERNATIONAL EXAMINATIONS General Certificate of Education Advanced Subsidiary Level and Advanced Level

BIOLOGY

9700/03

Paper 3 Practical Test AS

May/June 2003

1 hour 15 minutes

Candidates answer on the Question Paper. Additional Materials: As listed in Instructions to Supervisors.

READ THESE INSTRUCTIONS FIRST

Write your Centre number, candidate number and name in the spaces provided at the top of this page. Write in dark blue or black pen in the spaces provided on the Question Paper. You may use a soft pencil for any diagrams, graphs or rough working. Do not use staples, paper clips, highlighters, glue or correction fluid.

Answer all questions.

The number of marks is given in brackets [] at the end of each question or part question. You are advised to spend 45 minutes on Question 1 and 30 minutes on Question 2.

	For Examiner's Use
If you have been given a label, look at the details. If any details are incorrect or	1
missing, please fill in your correct details in the space given at the top of this page.	2
Stick your personal label here, if provided.	Total

This document consists of 6 printed pages, 1 blank page and a Report Form.

SP (NF/SLC) S41720/1 © CIE 2003 UNIVERSITY of CAMBRIDGE Local Examinations Syndicate

Question 1 [45 minutes]

Enzymes in respiring yeast convert glucose to carbon dioxide and water. You are required to investigate the effects of temperature on these enzymes by measuring the rate of carbon dioxide production.

You are provided with a suspension of yeast in water to which glucose has been added, labelled **S1**.

Prepare a water-bath by half-filling a 250 cm³ beaker with water and maintain its temperature between 35 °C and 40 °C.

Label two boiling tubes **T1** and **T2** respectively.

Add 20 cm^3 of yeast suspension to a boiling tube **T1** and fit the bung and delivery tube provided. Add 20 cm^3 of tap water to **T2** and fit the bung and delivery tube provided. Ensure that the bungs are of a sufficiently tight fit to make them airtight.

Place the boiling tubes in the water-bath with the delivery tubes in test-tubes of cold water, as shown in Fig. 1.1.

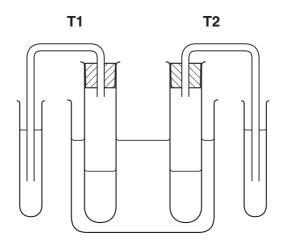


Fig. 1.1

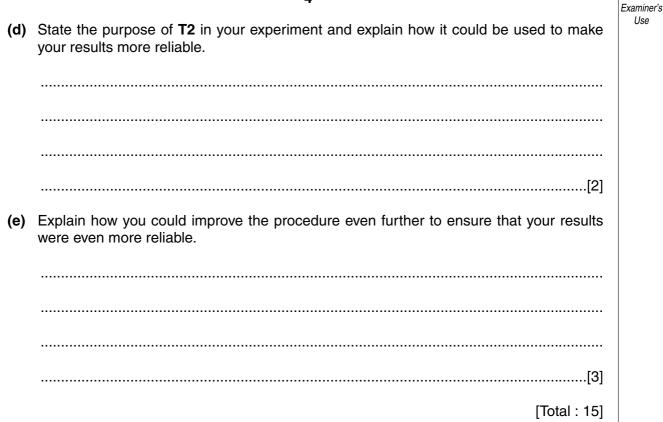
You will soon notice bubbles of gas appearing from the ends of the delivery tubes.

Wait three minutes.

(i) Count the number of bubbles produced by T1 in 30 seconds. Enter your reading in Table 1.1. Wait 30 seconds and then count the bubbles produced by T2 in the next 30 seconds. Repeat this procedure twice more. This will give you three readings for each boiling tube.

Table 1.1

		bubbles/30 sec						
		35 °C – 40 °C		35 °C – 40 °C 45 °C		45 °C -	C – 50 °C	
	reading	T1	T2	T1	T2			
	1							
-	2							
-	3							
-	mean							
(ii)	Increase the temperature of the water-bath to between 45 °C and 50 °C and repeat the experiment.							
	Enter your rea	dings in Table 1.1	Ι.					
(iii)	Calculate the mean bubbling rates for all four sets of figures and enter your results in Table 1.1.							
(b)	Explain why yo	blain why you waited three minutes before counting the gas bubbles.						
						[2]		
(c)	With reference to your results, explain the effect of raising the temperature of T1 to between 45 °C and 50 °C.							
	[4]							



For

Use

Question 2 [30 minutes]

You are provided with a stained slide of a section through a mammalian lung, labelled S2.

Examine **S2** carefully using the low power on your microscope to find an area similar to that shown in Fig. 2.1.

5

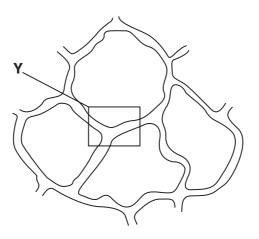


Fig 2.1

(a) Make a large, labelled, high-power drawing to show the arrangement and different types of cells present at the junction of three alveoli walls, as shown in the area labelled **Y** in Fig. 2.1.

6

......[4] [Total : 10]

BLANK PAGE

REPORT FORM

The teacher responsible for this subject is asked to answer the following questions.

(a) Was the candidate physically handicapped in drawing or in using a microscope or is the candidate colourblind? If so, give brief details.

(b) Was the candidate handicapped by deficient material or apparatus? If so, give brief details.

(c) Was it necessary to make any substitutions for the materials sent from Cambridge? If so, give brief details of the circumstances.

(d) Any comments.

Signed

N.B. Information that applies to all candidates need be given on the first candidate's answer book only.